


Select a document to start


Recent

Emp#12-2017




Templates


Employee Contract



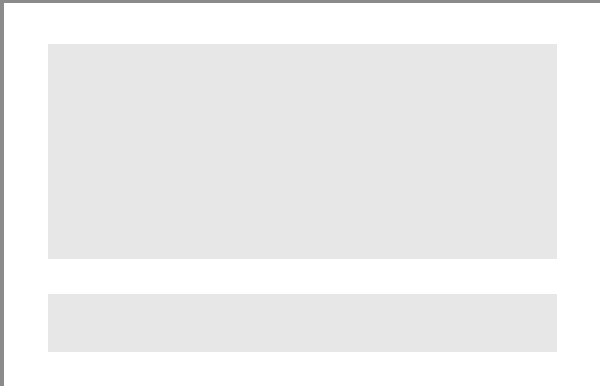
Payment Receipt



Quotation



Business Card





Write a reason for the quote you provided earlier

*Some reason...*

Back

Next

Auto Saved...

↔ Preview

Document Name

Download

Shipment Quote

*Some reason...*

*Tabular Data*

*Signature*

Shipment Quote

*Some reason...*

*Tabular Data*

*Signature*

## Explanation

Most of the design should be self explanatory. On the right-side you will find some specific explanation.

## Editable fields / Components

Editable fields are the areas, where the user can make edits. We can consider these fields as components, that make up a document. They can be of different types

- 1. Basic input field (number/data/email/text etc)
- 2. Tabular data
- 3. Drawing canvas (e.g. Free hand signature)
- 4. Image container

This way template generation becomes easier. Also, adding newer components becomes easier in future.

Shipment Quote

*Some reason...*

*Tabular Data*

*Signature*