

Boundary



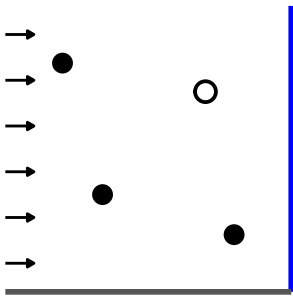
River
No flow

Well type

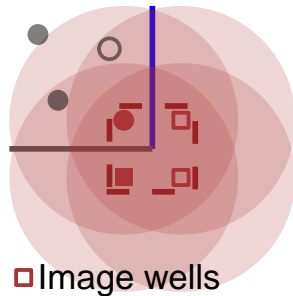


Pumping
Injection

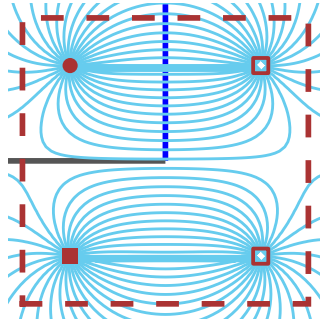
(a)



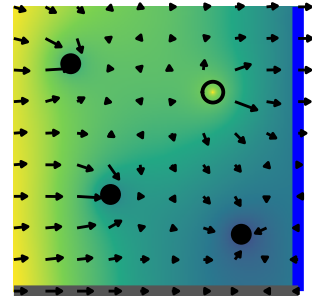
(b)



(c)



(d)



Hydraulic
head, m



2

1

0 (river)

-1