

Credit Card Transaction Report

Revenue	Total Transaction	Total Interest	Transaction Count
55M	45M	8M	656K

Card_Category	Sum of Revenue	Sum of Total_Trans_Amt	Sum of Interest_Earned
Blue	46139398	36957875	6495888
Silver	5586332	4586746	812081
Gold	2454072	2024078	373784
Platinum	1135608	953314	161629
Total	55315410	44522013	7843382

Week Number

All

>

Silver

Blue

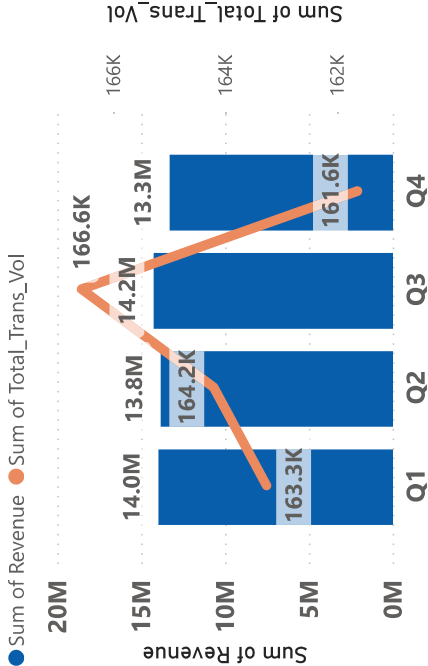
Gold

Platin...

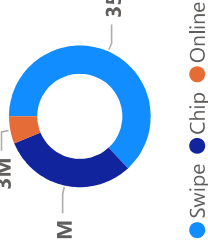
F

M

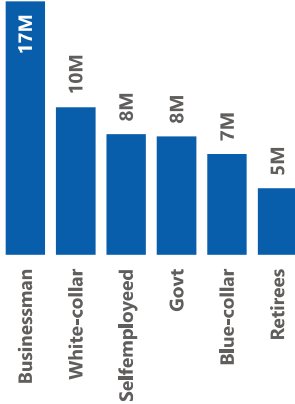
QTR Revenue and Transaction Count



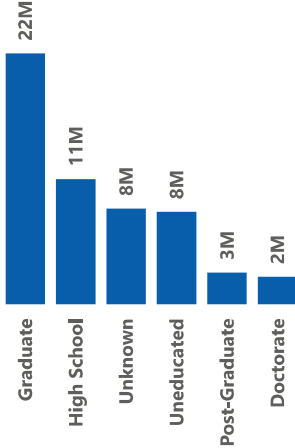
Revenue by Use Chip



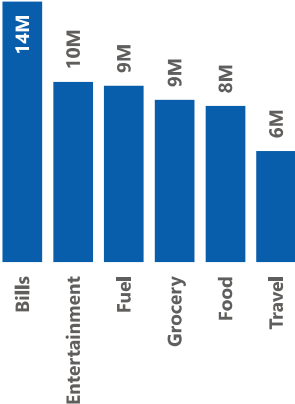
Revenue by Education



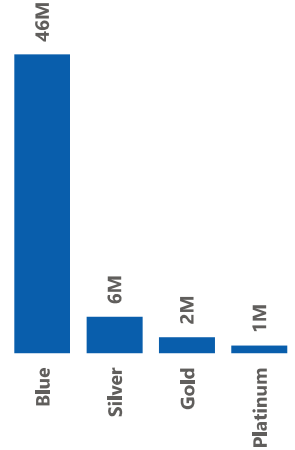
Revenue by Education



Revenue by Expenditure



Revenue by Card Category



Credit Card Transaction Report

Revenue	Income	Total Interest	Cust Satisfaction
55M	576M	8M	3.19

Week Number

All


SilverBlueGoldPlatin...

SwipeOnlineChip

Q4Q3Q2Q1

M30MF25MY22N33Y22

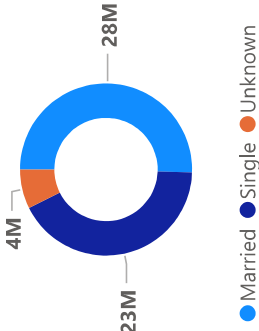
Revenue by Week



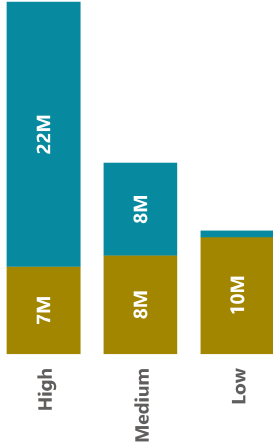
Customer_JobSum of RevenueSum of Income

Businessman	17387832	186959919
White-collar	10114656	103930055
Selfemployed	8261758	75313288
Govt	8111701	88773989
Blue-collar	6004370	72263450
Total	55315410	575914439

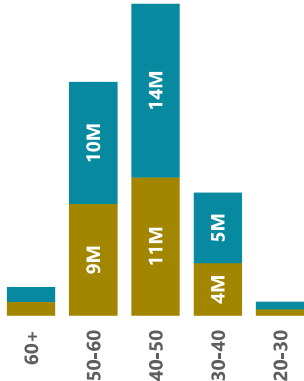
Revenue by Marital Status



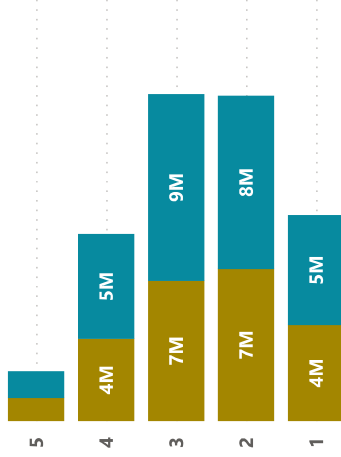
Revenue by Income Group



Revenue by Age Group



Revenue by Dependent



Top 5 States

