

Name: Gopu Anuradha Gayathri

Email id: gopuanuradha277@gmail.com

Phone No: 9392708601

Roll No: 20NN1A0577

College Name: Vignan's Nirula Institute Of Technology and Science For women

Code for the landing Page of my PORTFOLIO:

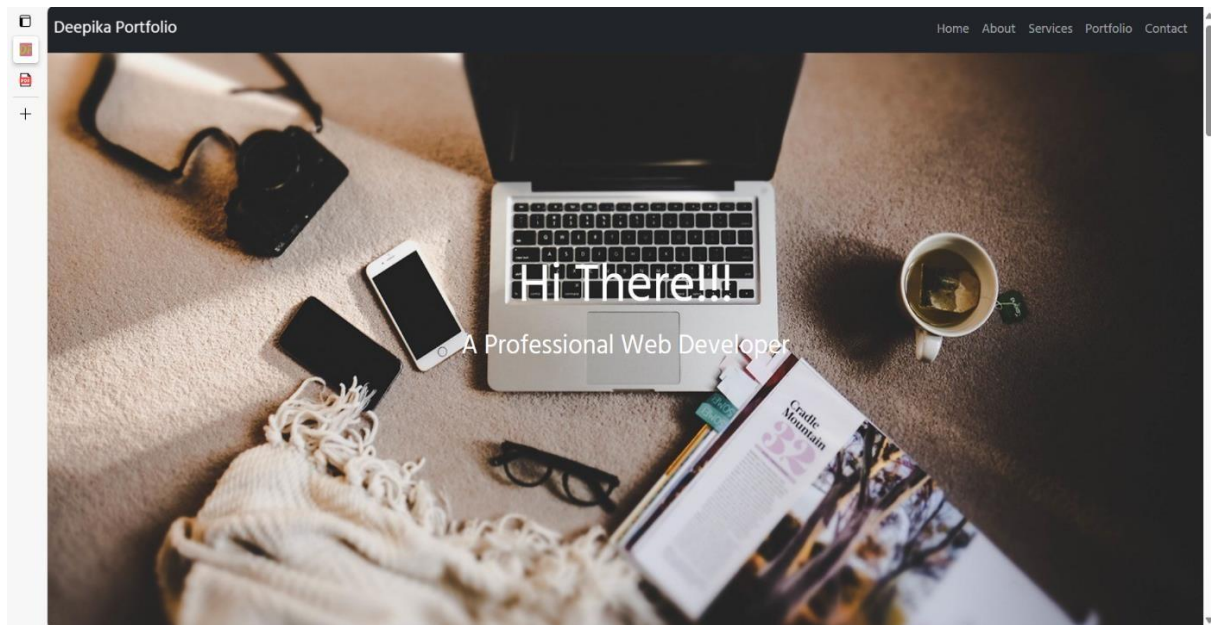
```
<!doctype html>
<html lang="en">
<head>
  <meta charset="utf-8">
  <meta name="viewport" content="width=device-width, initial-scale=1">
  <title>Deepika Portfolio</title>
  <link href="https://cdn.jsdelivr.net/npm/bootstrap@5.3.0/dist/css/bootstrap.min.css"
rel="stylesheet"
  integrity="sha384-
9ndCyUaIbzAi2FUVXJi0CjmCapSmO7SnpJef0486qhLnuZ2cdeRhO02iuK6FUUVM"
crossorigin="anonymous">
  <link rel="stylesheet" href="/css/style.css">
  <link rel="stylesheet" href="https://cdn.jsdelivr.net/npm/bootstrap-
icons@1.10.5/font/bootstrap-icons.css">
  <link rel="apple-touch-icon" sizes="180x180" href="/apple-touch-icon.png">
  <link rel="icon" type="image/png" sizes="32x32" href="/favicon-32x32.png">
  <link rel="icon" type="image/png" sizes="16x16" href="/favicon-16x16.png">
  <link rel="manifest" href="/site.webmanifest">
  <link rel="stylesheet"
href="https://cdnjs.cloudflare.com/ajax/libs/animate.css/4.1.1/animate.min.css" />
  <link href="https://unpkg.com/aos@2.3.1/dist/aos.css" rel="stylesheet">
</head>
<style type="text/css">
  button {
    width: 150px;
    height: 30px;
    background-color: orangered;
    color: white;
    border: 2px solid orangered;
    text-align: center;
  }
  button:hover {
    background-color: transparent;
    color: orangered;
  }
</style>
<body>
```

```

<nav class="navbar navbar-expand-lg navbar-dark bg-dark fixed-top">
  <div class="container-fluid">
    <a class="navbar-brand animate__animated animate_pulse
animate__infinite infinite" href="/">
      Deepika Portfolio</a>
    <button class="navbar-toggler" type="button" data-bs-toggle="collapse"
data-bs-target="#navbarNav"
      aria-controls="navbarNav" aria-expanded="false" aria-label="Toggle navigation">
      <span class="navbar-toggler-icon"></span>
    </button>
    <div class="collapse navbar-collapse" id="navbarNav">
      <ul class="navbar-nav ms-auto">
        <li class="nav-item">
          <a class="nav-link" href="#home">Home</a>
        </li>
        <li class="nav-item">
          <a class="nav-link" href="#about">About</a>
        </li>
        <li class="nav-item">
          <a class="nav-link" href="#services">Services</a>
        </li>
        <li class="nav-item">
          <a class="nav-link" href="#portfolio">Portfolio</a>
        </li>
        <li class="nav-item">
          <a class="nav-link" href="#contact">Contact</a>
        </li>
      </ul>
    </div>
  </div>
</nav>
<section class="bannerBgImage" id="home">
  <div class="container-fluid">
    <div class="row">
      <div class="col-md-12 bannerText">
        <h2 class="bannerTitle animate__animated  animate_backInLeft">Hi
There!!!</h2>
        <p class="bannerDesc">A Professional Web Developer</p>
      </div>
    </div>
  </div>
</section>

```

Output:



When we click About in my Landing Page, it will show about me.

Code for this is given below:

```
<section class="bannerBgImage" id="home">
  <div class="container-fluid">
    <div class="row">
      <div class="col-md-12 bannerText">
        <h2 class="bannerTitle animate_animated animate_backInLeft">Hi
There!!!</h2>
        <p class="bannerDesc">A Professional Web Developer</p>
      </div>
    </div>
  </div>
</section>
<section>
  <div class="container" id="about">
    <h1 class="text-center">About Me</h1>
    <div class="row">
      <div class="col-md-4">
        
      </div>
      <div class="col-md-8">
        <p class="my-t-10">To pursue a job opportunity in a competitive environment
that will challenge me
        to push my boundaries and expand my knowledge in the field of computer
science while allowing me
        to add value to the dynamics of the company.</p>
      </div>
    </div>
  </div>
</section>
```

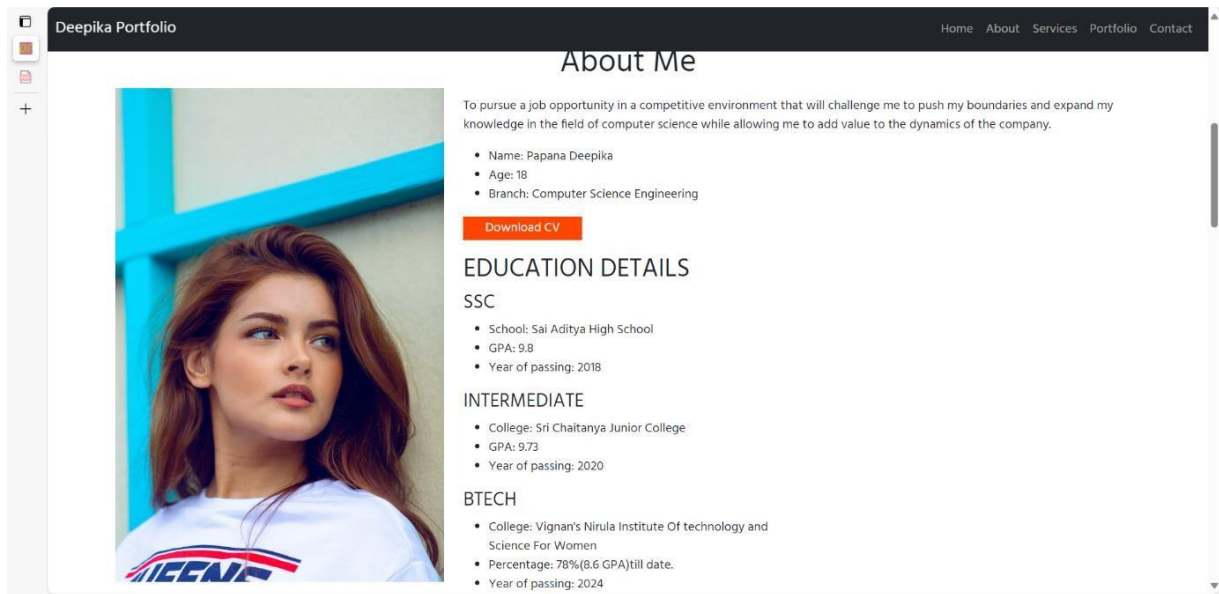
```

<div class="row">
  <div class="col-md-6">
    <ul>
      <li>Name: Papana Deepika</li>
      <li>Age: 18</li>
      <li>Branch: Computer Science Engineering</li>
    </ul>

  </div>
</div>
<div class="row">
  <a href="papana deepika resume.pdf"><button>Download CV
    </button>
  </a>
  <br></br>
  <div class="row">
    <div class="col-md-6">
      <h2>EDUCATION DETAILS</h2>
      <h4>SSC</h4>
      <ul>
        <li>School: Sai Aditya High School</li>
        <li>GPA: 9.8</li>
        <li>Year of passing: 2018</li>
      </ul>
      <h4>INTERMEDIATE</h4>
      <ul>
        <li>College: Sri Chaitanya Junior College</li>
        <li>GPA: 9.73</li>
        <li>Year of passing: 2020</li>
      </ul>
      <h4>BTECH</h4>
      <ul>
        <li>College: Vignan's Nirula Institute Of technology and Science For
Women</li>
        <li>Percentage: 78%(8.6 GPA)till date.</li>
        <li>Year of passing: 2024</li>
      </ul>
    </div>
  </div>
</div>
</div>
</div>
</div>
</section>

```

Output:



When we click services and portfolio, it will show my technical skills, my work and my certifications.

Code for this is given below:

```
<section id="services">
  <div class="container">
    <h1 class="text-center">Technical Skills</h1>
    <div class="row">
      <div class="col-md-4">
        <div class="card my-3">
          <div class="card-body">
            <h5 class="card-title text-center"><i class="bi bi-filetype-html
BIIcon"></i>HTML</h5>
            <p class="card-text">HTML stands for Hypertext Markup
Language.HTML is the standard markup
language for Web pages.With HTML you can create your own Website.
            </p>
          </div>
        </div>
      </div>
      <div class="col-md-4">
        <div class="card my-3">
          <div class="card-body">
            <h5 class="card-title text-center"><i class="bi bi-filetype-java
BIIcon"></i>JAVA</h5>
            <p class="card-text">Java is a widely used object-oriented programming
language and software
platform that runs on billions of devices, including notebook computers,
mobile devices,
```


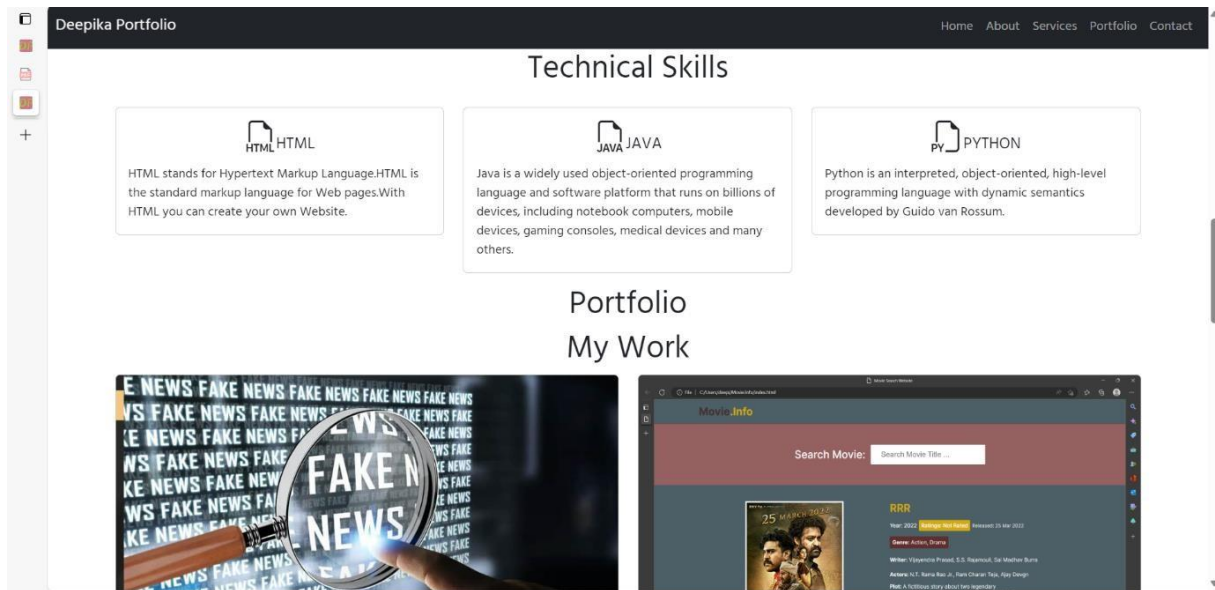
```

        gaming consoles, medical devices and many others.
    </p>
</div>
</div>
</div>
<div class="col-md-4">
    <div class="card my-3">
        <div class="card-body">
            <h5 class="card-title text-center"><i class="bi bi-filetype-py
BIIcon"></i>PYTHON</h5>
            <p class="card-text">Python is an interpreted, object-oriented, high-level
programming
                language with dynamic semantics developed by Guido van Rossum.
            </p>
        </div>
    </div>
</div>
</div>
</div>
</section>
<section id="portfolio">
    <div class="container">
        <h1 class="text-center">Portfolio</h1>
        <h1 class="text-center">My Work</h1>
        <div class="row">
            <div class="col-md-6">
                <div class="card mb-3">
                    
                </div>
            </div>
            <div class="col-md-6">
                <div class="card mb-3">
                    
                </div>
            </div>
        </div>
        <h2 class="text-center">My Certifications</h2>
        <div class="row">
            <div class="col-md-6">
                <div class="card mb-3">
                    
                    <div class="card-body">
                        <h5 class="card-title">Introduction To Industry 4.0 And Industrial Internet
Of Things</h5>
                        <p class="card-text">I have successfully completed the Course Introduction
To Industry 4.0

```

```
<div>  
    And Industrial Internet Of Things with 75% and SILVER batch.</p>  
</div>  
</div>  
</div>  
<div class="col-md-6">  
    <div class="card mb-3">  
          
        <div class="card-body">  
            <h5 class="card-title">Python For Data Science</h5>  
            <p class="card-text">I have successfully completed the Course Python For  
Data Science with  
                66% and ELITE batch.</p>  
        </div>  
    </div>  
</div>  
</div>  
<div class="col-md-6">  
    <div class="card mb-3">  
          
        <div class="card-body">  
            <h5 class="card-title">Programming in Java</h5>  
            <p class="card-text">I have successfully completed the Course Programmin  
in Java with 90%  
                and GOLD batch.</p>  
        </div>  
    </div>  
</div>  
</div>  
<div class="col-md-6">  
    <div class="card mb-3">  
          
        <div class="card-body">  
            <h5 class="card-title">The Joy Of Computing Using Python</h5>  
            <p class="card-text">I have successfully completed the Course The Joy of  
Computing using  
                Python with 70% and ELITE batch.</p>  
        </div>  
    </div>  
</div>  
</div>  
</div>  
</section>
```


Output:



When we click contact, it will show connect with me and footer section.

Code is given below:

```
<section id="contact">
  <div class="container-fluid">
    <h1 class="text-center">
      Connect With Me!!!
    </h1>
    <div class="row">
      <div class="col-md-6"><iframe
        src="https://www.google.com/maps/embed?pb=!1m18!1m12!1m3!1d7658.33
6021538373!2d80.42936569134645!3d16.31435743760458!2m3!1f0!2f0!3f0!3m2!1i1024!2i
768!4f13.1!3m3!1m2!1s0x3a4a755fae324b0b%3A0xe097f6a8d4ce9ae6!2sKoritepadu%2C%
```



```

20Guntur%2C%20Andhra%20Pradesh%20522007!5e0!3m2!1sen!2sin!4v1689332398887!5
m2!1sen!2sin"
        width="600" height="450" style="border:0;" allowfullscreen=""
loading="lazy"
        referrerpolicy="no-referrer-when-downgrade"></iframe></div>
<div class="col-md-6">
    <form>
        <div class="mb-3">
            <label for="fullName" class="form-label">Full Name</label>
            <input type="text" class="form-control" id="fullName" placeholder="Enter
Your Full Name">
        </div>
        <div class="mb-3">
            <label for="emailInput" class="form-label">Email</label>
            <input type="email" class="form-control" id="emailInput"
placeholder="Enter Your Email">
        </div>
        <div class="mb-3">
            <label for="teleInput" class="form-label">Contact Number</label>
            <input type="tel" class="form-control" id="teleInput"
placeholder="Enter Your Contact Number">
        </div>
        <div class="mb-3">
            <label for="textArea" class="form-label">Enter Your Query Here</label>
            <textarea class="form-control" id="textArea" rows="3"
placeholder="Enter Your Query"></textarea>
        </div>
        <div class="col-auto">
            <button type="submit" class="btn btn-primary mb-3">Submit</button>
        </div>
    </form>
</div>
</div>
</div>
</section>
<footer id="footer">
    <div class="container-fluid bg-dark py-2">
        <div class="mt-4 text-center py-1">
            <a href="http://www.fb.com" target="_blank" rel="noopener noreferrer"><i
class="bi bi-facebook BIcon"></i></a>
            <a href="http://www.twitter.com" target="_blank" rel="noopener noreferrer"><i
class="bi bi-twitter BIcon"></i></a>
            <a href="http://www.instagram.com" target="_blank" rel="noopener
noreferrer"><i
class="bi bi-instagram BIcon"></i></a>
        </div>
    </div>
</footer>

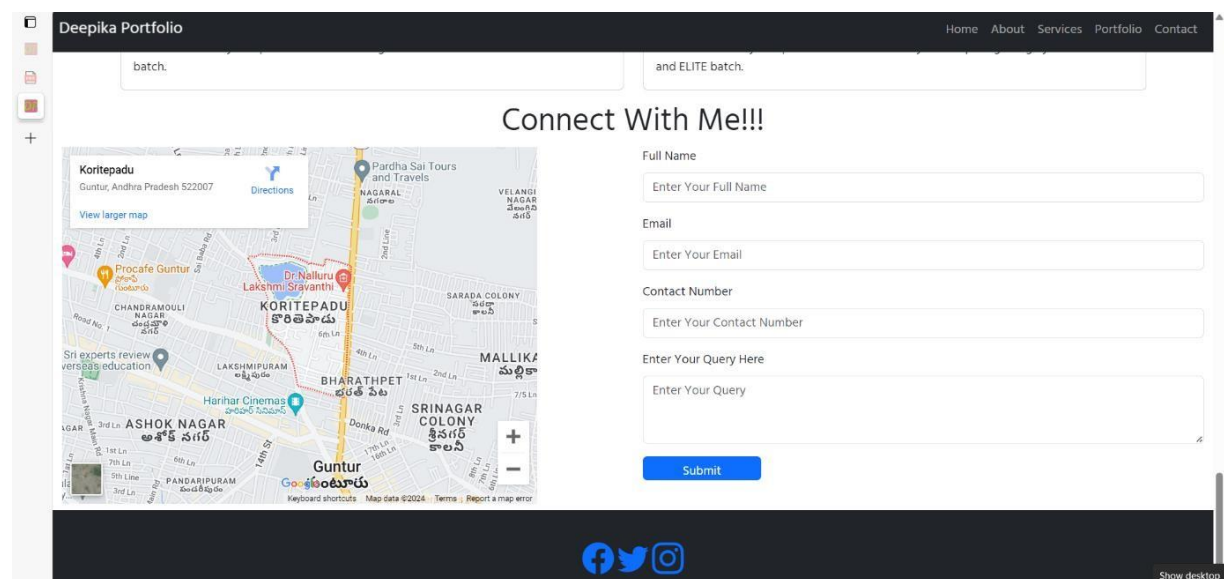
```

```

<script src="https://cdn.jsdelivr.net/npm/bootstrap@5.3.0/dist/js/bootstrap.bundle.min.js"
  integrity="sha384-
geWF76RCwLtnZ8qwWowPQNnguL3RmwHVBC9FhGdlKrxdiJJigb/j/68SIy3Te4Bkz"
  crossorigin="anonymous"></script>
<script src="https://unpkg.com/aos@2.3.1/dist/aos.js"></script>
<script>
  AOS.init();
</script>
</body>
</html>

```

Output:



CSS used while creating my PORTFOLIO using HTML and CSS:

Here, is the CSS code.

```

@import url('https://fonts.googleapis.com/css2?family=Hind&display=swap');
*{
  font-family: 'Hind', sans-serif;
}
.bannerBgImage{
  height:100vh;
  background: url('/images/background.jpg');
  background-size: cover;
  background-position: center;
  position: relative;
}
.bannerText{
  text-align: center;
  position: absolute;
  top: 50%;

```

```
    left: 50%;
    transform: translate(-50%,-50%);
    color: white;
}
.bannerTitle{
    font-size: 4rem;
}
.bannerDesc{
    font-size: 2rem;
}
.card{
    cursor: pointer;
}
.BIcon{
    width: 100%;
    text-align:center;
    font-size:40px;
}
.my-t-10{
    margin-top: 10px;
}
.b{
    padding:16px 35px;
    text-decoration: none;
    border:rgb(255,181,0) 1px solid;
    border-radius: 35px;
    letter-spacing: 2px;
    color: red;
    position: absolute;
    margin:10% 35%;
}
.my-t-20{
    margin-top: 20px;
}
.img-fluid:hover{
    border: 2px solid yellowgreen;
}
.card-img-top{
    height: 50vh;
}
```