

Five

Danica Robbins

	Net	5
Open Lot 1	X	✓
Open Lot 2	X	✓
Lot 3	X	✓

Rate Service



login Page

A hand-drawn rectangular box representing a login page. Inside the box, there are two smaller rectangular boxes stacked vertically. The top box is labeled 'username' and the bottom box is labeled 'password'.

buildings main page



map of campus student  
is provided at


selection page


closed space



a street

PARKING ASSISTANT

 \_\_\_\_\_

 \_\_\_\_\_

ENTER

PARKING ASSISTANT


ENTER YOUR ADDRESS

first name \_\_\_\_\_

last name \_\_\_\_\_

Phone number \_\_\_\_\_

Zip code \_\_\_\_\_

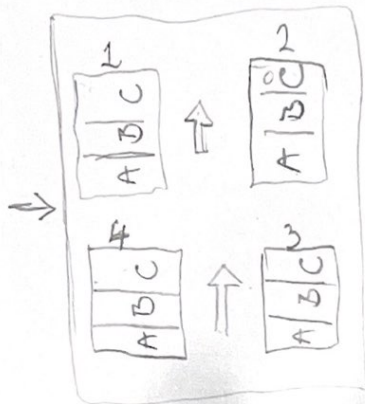
PA User 

ENTER ADDRESS OF PARKING AREA

\_\_\_\_\_

\_\_\_\_\_

ENTER



AVAILABLE SPACES:


LOT 1: A - OCCUPIED  
B - FREE  
C - FREE


LOT 2: A - FREE  
B - OCCUPIED  
C - OCCUPIED

LOT 4: A - FREE  
B - FREE  
C - OCCUPIED


YOU HAVE CHOSEN LOT 1B


NOW FOLLOW THE ARROW



PA User 

YOU HAVE ARRIVED AT YOUR DESTINATION



PA User 

RATE YOUR EXPERIENCE FROM 1-5


1 0 NOT SATISFIED

2 0

3 0

4 0

5 ☒ VERY SATISFIED

PA User 

HOW CAN WE MAKE PA™ BETTER?

\_\_\_\_\_



\_\_\_\_\_

ENTER

PERIOD AFTER



PARKING ASSISTANT

 \_\_\_\_\_  
 \_\_\_\_\_

ENTER

PARKING ASSISTANT

ENTER YOUR ADDRESS

first name \_\_\_\_\_  
 last name \_\_\_\_\_  
 Phone number \_\_\_\_\_  
 Zip code \_\_\_\_\_

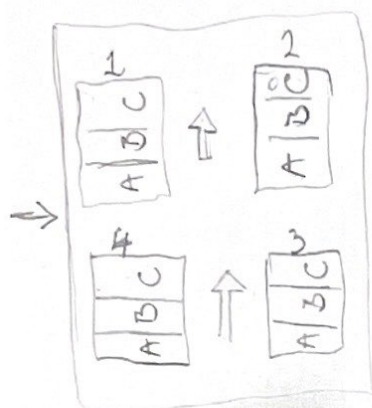
PA User 

ENTER ADDRESS OF PARKING AREA

\_\_\_\_\_

\_\_\_\_\_

ENTER




AVAILABLE SPACES:


LOT 1: A - OCCUPIED  
B - FREE  
C - FREE

LOT 2: A - FREE  
B - OCCUPIED  
C - OCCUPIED


LOT 4: A - FREE  
B - FREE  
C - OCCUPIED


YOU HAVE CHOSEN LOT 1B  
NOW FOLLOW THE ARROW



PA User 


YOU HAVE ARRIVED AT YOUR DESTINATION



PA User 

RATE YOUR EXPERIENCE FROM 1-5

1 0 NOT SATISFIED  
 2 0  
 3 0  
 4 0  
 5 ● VERY SATISFIED

PA User 

HOW CAN WE MAKE PA™ BETTER?

\_\_\_\_\_

\_\_\_\_\_

ENTER

PERIOD AFTER



# Parking Assistant

Parking Assistant

Login

Create Account

First name

Last name

Birth Date

Username

Email

Password

Re-enter Password

Submit

Lot AD16

Availability: Available

Required Pass: Any User

Park

Parking Assistant

Username / Email

Password

Submit

Select a lot on the map or search by IP

Search

AP

-AD1 Available: No

-AD2 Available: Yes

-AD6 Available: No

-AD11 Available: Yes

-AD16 Available: Yes

← home page

home page

^ other page



--- takes you back to home page