

1 Colors and fonts

1.1 Weft core color palette

1.2 Weft secondary color palette

1.3 Weft color usage guides

1.4 Weft shadows and gradients

1.5 Weft fonts



1.1 Weft core color palette

Weft core color palette represents primary brand colors designed to reflect visual identity of our brand in all interfaces, devices, printed or/and digital graphic production.



Weft blue

273349

R=39 G=51 B=731

C=89 M=73 Y=44 K=46



Weft green

5AFBC4

R=90 G=251 B=196

C=54 M=0 Y=40 K=0



Weft grey

5AFBC4

R=90 G=251 B=196

C=54 M=0 Y=40 K=0

1.2 Weft secondary color palette

Weft sky blue
#93CBFF

R=147 G=203 B=255
C=89 M=39 Y=58 K=41

Weft rose
#F9C7CD

R=249 G=199 B=125
C=0 M=30 Y=12 K=0

Weft red
#F45B69

R=244 G=91 B=105
C=0 M=77 Y=45 K=0

Weft purple
#5B133C

R=91 G=19 B=60
C=51 M=99 Y=35 K=50

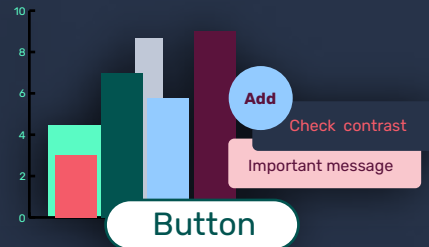
Weft deep green
#025450

R=2 G=84 B=80
C=44 M=11 Y=0 K=0

Secondary Weft color palette comprises five colors. It should serve to create an alternative visual perspective and help emphasizing important messages such as notifications, quotes or system alerts. Secondary colors should serve to guide users on different interfaces and therefore contribute to assure better user experience.

1.3 Weft color usage guides

Secondary colors may obtain different visual aspect due to its opacity adjustments.




Primary and secondary colors may be used together to produce charts, dashboards, buttons, icons and other interface elements.



Never use secondary color palette for Weft icons and logo.



Never mix primary and secondary color palettes in illustrations or any other graphic production to represent Weft.



Never use primary and secondary color palettes together to produce gradients

1.4 Weft shadows and gradients

At Weft shadows are used in interfaces in order to create an experience of depth and emphasize our brand's genuine nature.

The production and use of gradients for official communication purposes is exclusively dedicated to Weft's design team.

Do not create any other gradients by compiling Weft's secondary colors, do not change gradient's direction.

All attempts to reproduce Weft's gradients should and will be considered as contrary to our branding guides.



1.5 Weft fonts

Headings

Rubik semibold

Body copy

Rubik light

Weft dApp enables users to deposit assets in order to earn interest/and/or use them as collateral for borrowing. It will allow users to securely lend and borrow digital assets within ecosystem.

Links

Rubik regular

<https://app.weft.finance/market>

Call to actions

Kodchasan regular

Titles

Labels

Buttons

Navigation

Accent

Kodchasan
regular



2 Weft logo

2.1 Weft logo construction


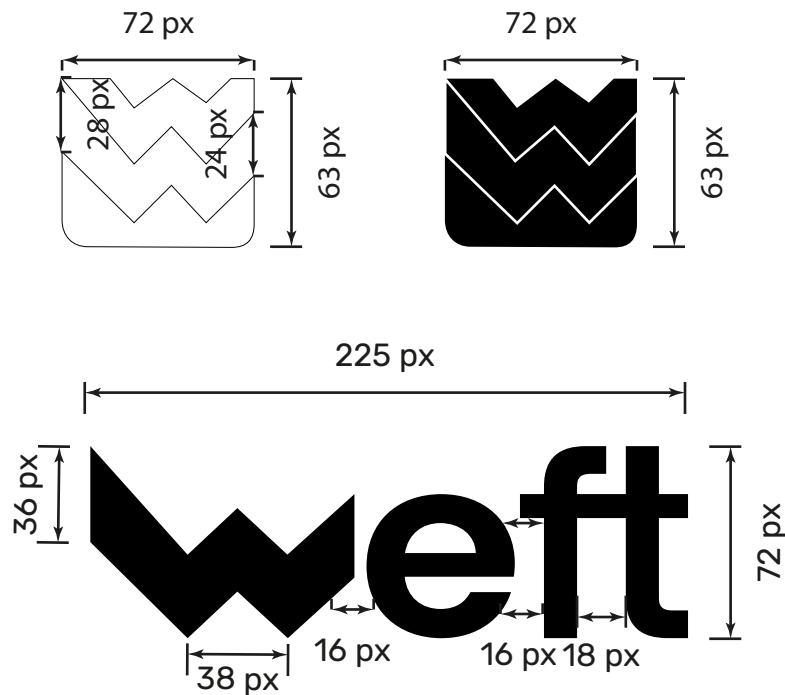
2.2 Weft logo usage on backgrounds

2.3 Weft logo usage restrictions

The Weft logo is displayed in the bottom right corner. It consists of the word "weft" in a lowercase, sans-serif font. The "w" is a bold, geometric shape with sharp angles. The "e" is a simple, rounded letter. The "ft" are also simple, rounded letters. The entire logo is white and stands out against the dark blue background.


2.1 Weft logo construction

Weft logo is a four symbol wordmark, representing the word “Weft.” It is constituted of the inner filling of Weft’s logo symbol which stands for “W” and three font-based letters “-eft.” Weft logo should always have a horizontal lockup and respect specific size and color guides.



2.2 Weft logo usage on backgrounds

Weft logo is designed to be visually presented on plain Weft core color-palette background. It should never appear in, or be associated with geometric shapes, lines, points, curves or solid figures (e.g. cube or sphere). However, some exceptions from present guides may occur in the context of creative process and are reserved for Weft design team members only.



2.3 Weft logo usage restrictions

Below is presented an example of non exhaustive list of not authorized Weft logo modifications including all possible changes of position, alignment or color.

Any attempt to transform Weft logo should and will be considered as contrary to Weft brand guides.



3 Weft icons

3.1 Weft logo symbol

3.2 Weft square icon

3.3 Weft rounded icon

3.4 Weft round icon

3.5 Weft token icon

3.6 Icon color guide

3.6.1 Recommended icon color combinations

3.6.2 Accepted icon color combinations

3.6.3 Not authorized icon color combinations



There are four Weft icon variations possible: square, rounded, round and token icons.

Weft icons are used to represent Weft on social networks for profile images, as well as Favicons.

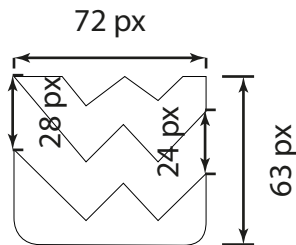
It may also appear in mobile devices and Weft dApp.

Weft icon should never be used together with full Weft logo.

Any Weft icon should appear in isolation without Weft name or contextual explanation of its activities.

3.1 Weft logo symbol

Weft round icon represents Weft logo symbol placed in centered position on a plane circle background. It should always appear as non reproducible, not divisible and no-distortable unit.



Weft logo symbol characteristics:

Not divisible
No-distortable
Non reproducible



Weft logo symbol can only be used as a constitutive part of Weft icon, never as a stand-alone unit. It should never appear filled in any color.



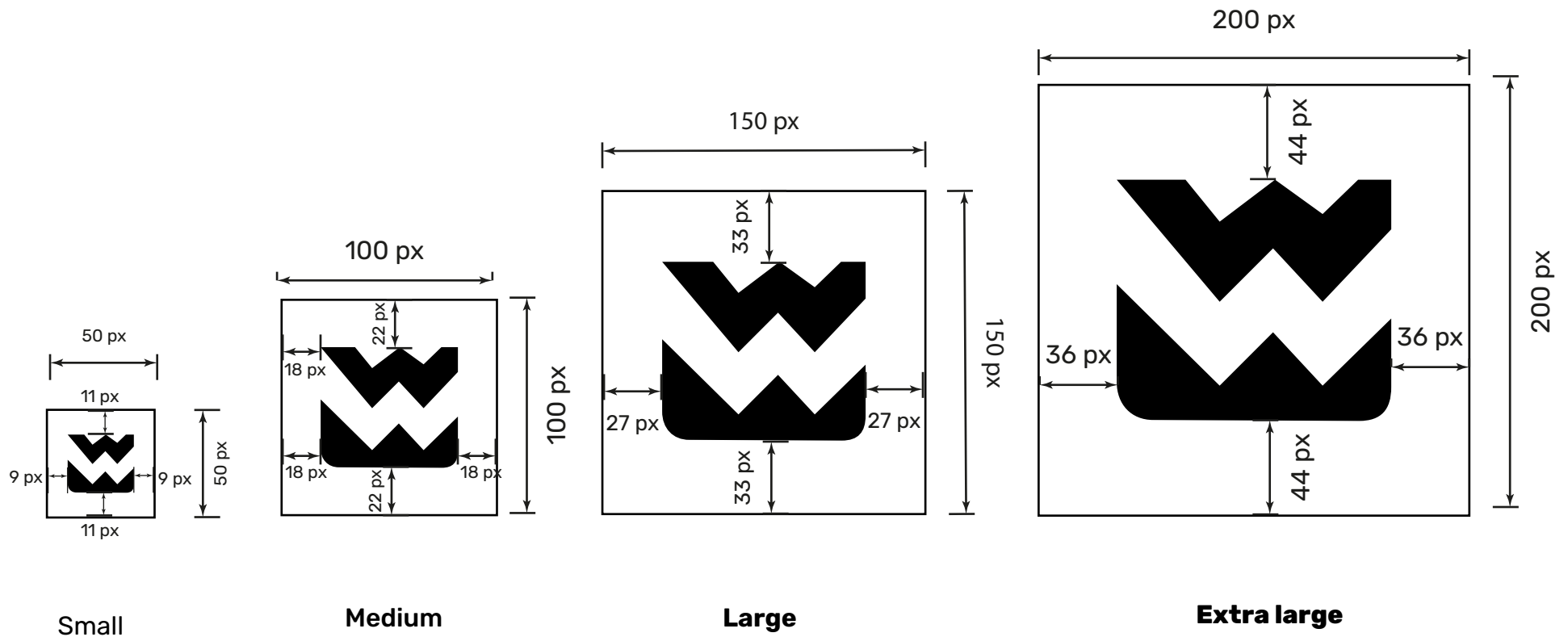
The use of border strokes or /and shadows to present Weft logo symbol is not considered conform with Weft design guide.



The mix of colors is not accepted.

3.2 Weft square icon

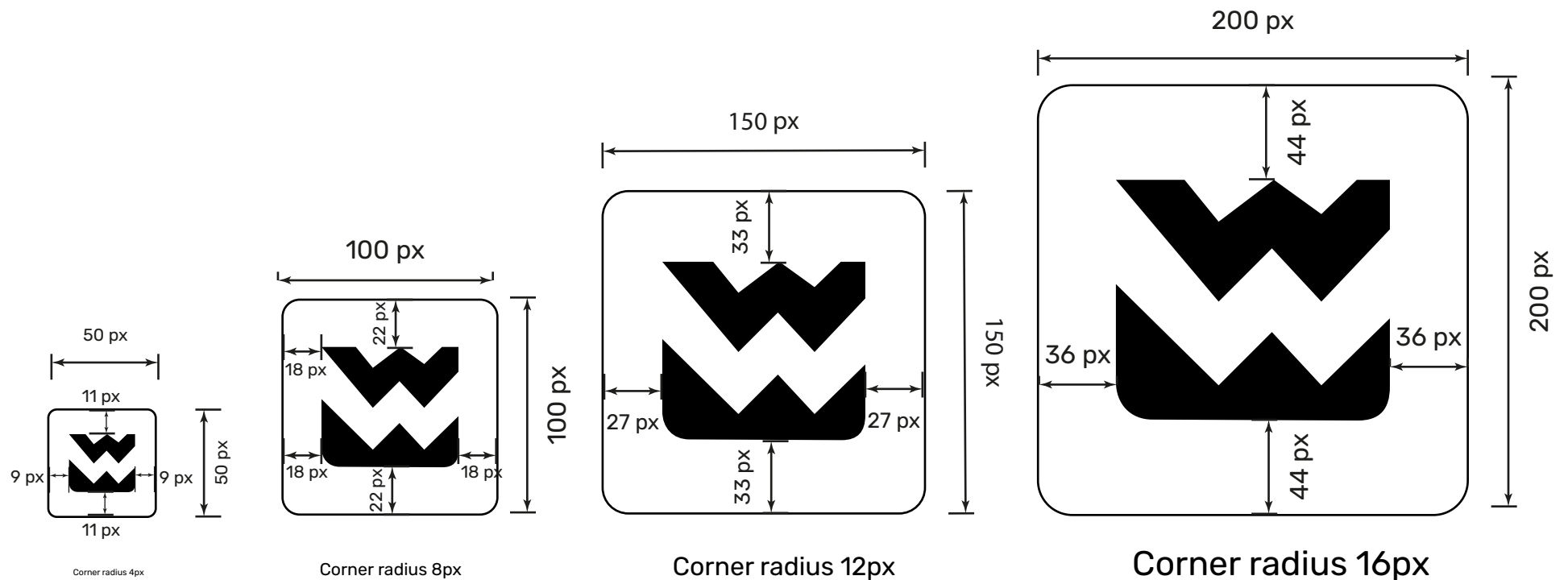
Weft square icon represents Weft logo symbol placed in centered position on a plane square background. It should always appear as non reproducible, not divisible and no-distortable unit.



3.3 Weft rounded icon

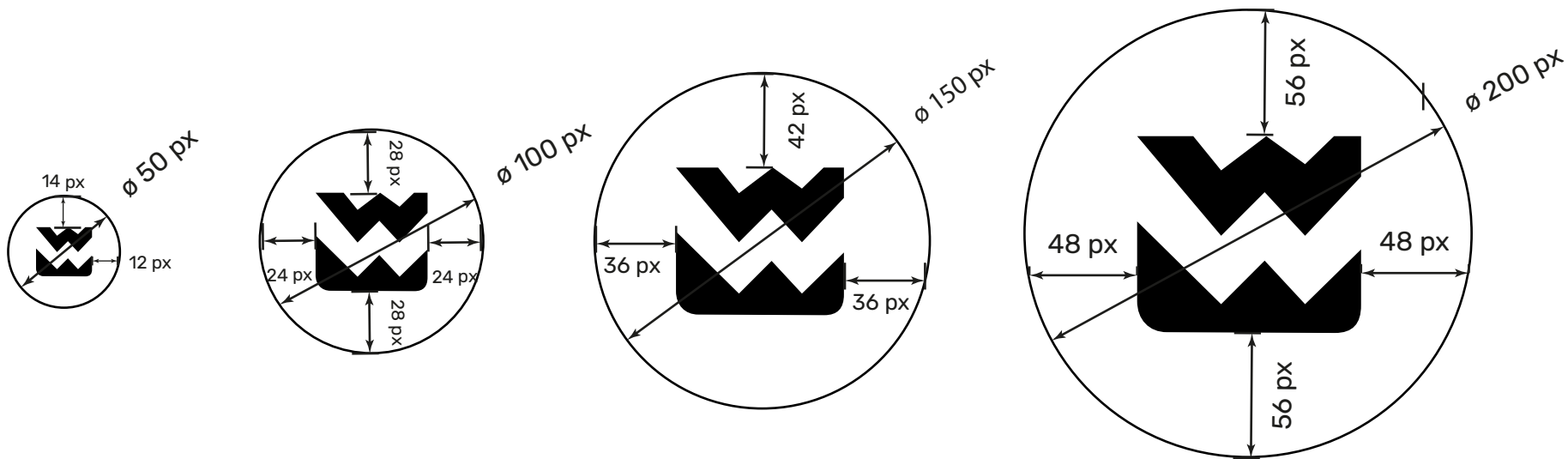
Weft rounded icon represents Weft logo symbol placed in centered position on a plane square background with proportional corner radius applied.

It should always appear as non reproducible, not divisible and no-distortable unit.



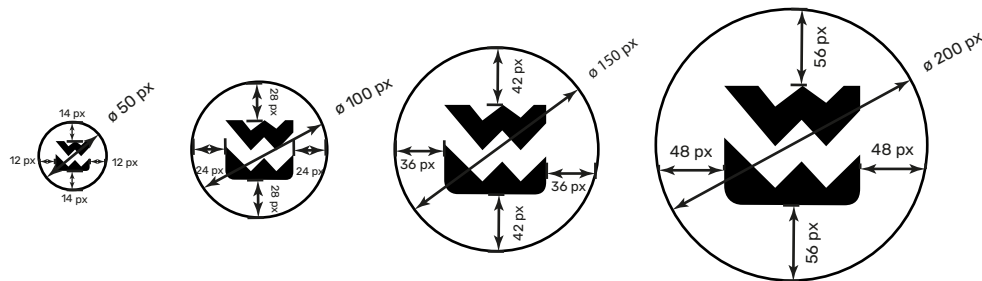
3.4 Weft round icon

Weft round icon represents Weft logo symbol placed in centered position on a plane circle background. It should always appear as non reproducible, not divisible and no-distortable unit.



3.5 Weft token icon

Weft token icon is constructed on round Weft icon foundations with specific color, shadow and 3D effects applied which make it stand apart from other Weft icons. Weft token icon is never intended to appear in any other color configuration as it stands as non reproducible, not divisible and no-distortable unit.



3.6 Icon color combination guide

3.6.1 Recommended icon color combinations

Employment of this set of icons is highly recommended as it is a reflection of official Weft Finance branding guides.



Black on
Weft green



Weft blue on
Weft green



Weft green on
Weft blue



3.6.2 Accepted icon color combinations

Below is presented a list of accepted color combinations of Weft icons. It means that employment of these icons is tolerated and will be considered as conform to Weft Finance branding guides.



White on
Weft blue

White on
black



Weft blue on
Weft grey

Weft grey on
Weft blue



Black on
Weft grey

Weft grey
on black



Weft green on
black



3.6.3 Not authorized icon color combinations

Below is presented example of non exhaustive list of not authorized color combinations of Weft icons. All manipulation of these icons should and will be considered as contrary to Weft Finance brand guides.



White on
Weft green

White on
Weft grey



Weft grey on
Weft green

Weft green on
Weft grey



Weft green
with borders
on Weft green

Weft grey on
Weft green with
borders



Black on
white with
borders

All outlined
combinations

