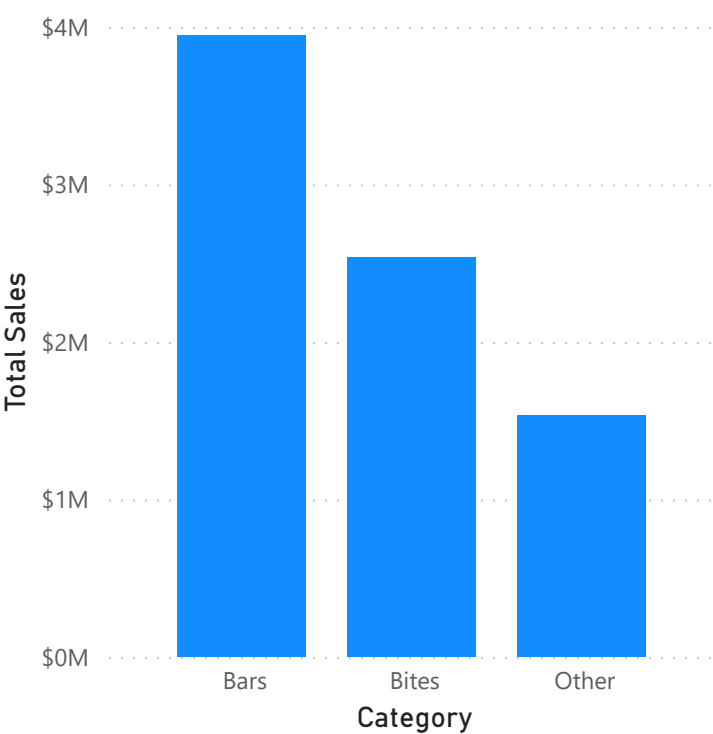
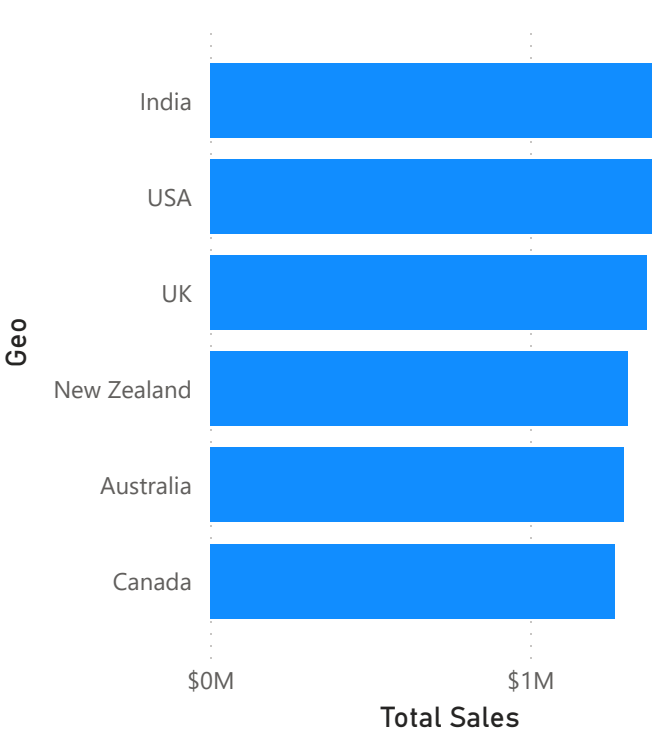


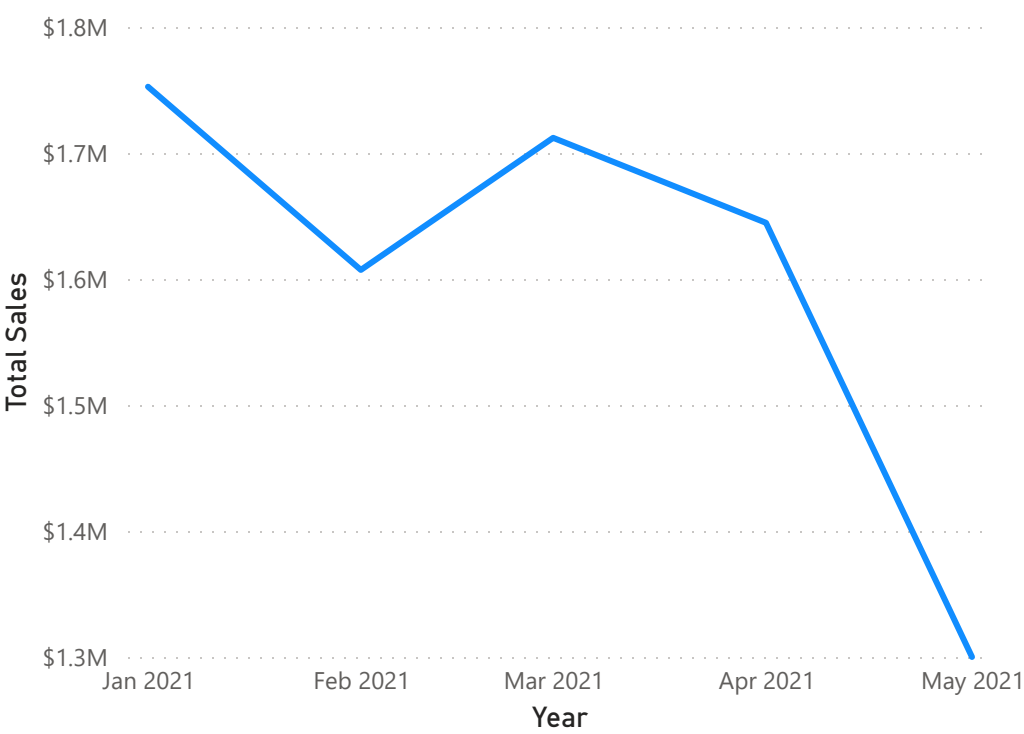
Total Sales by Category



Total Sales by Geo



Total Sales by Year and Month



# Sales Dashboard

Pick a team:

Delish

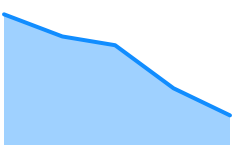
Jucies

Yummies

\$2.3M

Total Sales

YTD Trend



Ja... Mar 2021 M...

\$1.2M

Total Cost



\$1.2M

Total Profit



50.7%

Profit %



95K

Total Customers

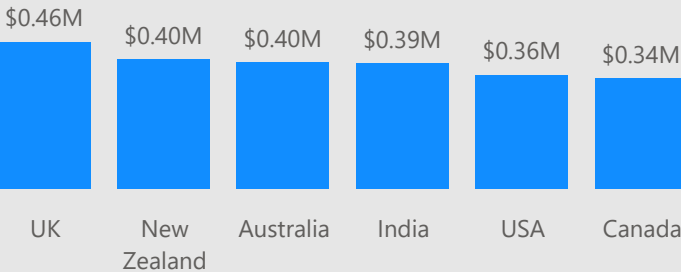


\$24.8







Sales per customer



## Sales by Country



## Our people

Picture	Sales person	Profit %	\$ per Cust	👍👎
	Gigi Bohling	55.1%	\$28.5	👍
	Jan Morforth	55.1%	\$24.9	👍
	Gunar Cockshoot	50.0%	\$28.6	👎
	Wilone O'Kielt	48.4%	\$20.5	👎
	Barr Faughny	47.4%	\$25.3	👎
	Dennison Crosswaite	47.3%	\$22.9	👎

## Our Products

Product	Total Profit	Profit %	\$ per Cust	
Peanut Butter Cubes	\$1,04,531	90.0%	\$29.5	★
Orange Choco	\$1,01,969	72.3%	\$29.4	★
99% Dark & Pure	\$98,613	69.2%	\$31.1	★
Choco Coated Almonds	\$95,572	86.3%	\$24.1	
Smooth Sliky Salty	\$92,426	87.7%	\$22.7	
Mint Chip Choco	\$76,331	69.5%	\$26.7	★
Fruit & Nut Bars	\$75,480	76.8%	\$32.3	★
Raspberry Choco	\$73,626	77.3%	\$30.3	★
Caramel Stuffed Bars	\$71,449	60.6%	\$26.8	★
70% Dark Bites	\$68,823	64.4%	\$28.9	★
50% Dark Bites	\$61,910	54.1%	\$31.8	★
Drinking Coco	\$53,018	41.7%	\$28.4	★
Milk Bars	\$52,174	63.0%	\$16.8	
Almond Choco	\$49,870	56.9%	\$20.6	
Manuka Honey Choco	\$32,664	38.9%	\$18.4	
White Choc	\$31,528	41.2%	\$19.3	
Eclairs	\$28,986	38.0%	\$18.5	
Organic Choco Syrup	\$23,034	16.5%	\$30.4	★
Spicy Special Slims	\$22,017	16.4%	\$28.5	★
85% Dark Bars	\$4,785	6.1%	\$16.1	

# Sales Dashboard

Pick a team:

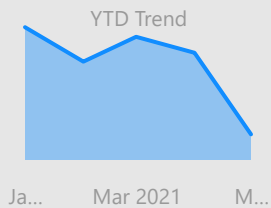
Delish

Jucies

Yummies

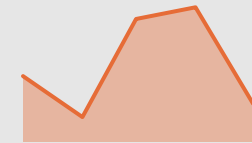
\$8.0M

Total Sales



\$3.8M

Total Cost



\$4.2M

Total Profit



52.9%

Profit %



323K

Total Customers

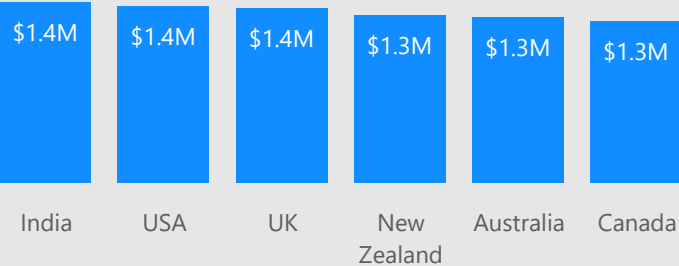


\$24.8







Sales per customer



## Sales by Country



## Our people

Picture	Sales person	Profit %	\$ per Cust	👍👎
	Curtice Advani	62.4%	\$25.8	👍
	Kaine Padly	61.8%	\$27.9	👍
	Brien Boise	57.3%	\$23.2	👍
	Gigi Bohling	55.1%	\$28.5	👍
	Jan Morforth	55.1%	\$24.9	👍
	Oby Sorrel	54.9%	\$23.3	👍

## Our Products

Product	Total Profit	Profit %	\$ per Cust
Peanut Butter Cubes	\$3,37,491	89.3%	\$27.2 ⭐
Smooth Sliky Salty	\$3,34,711	86.6%	\$24.9
Choco Coated Almonds	\$3,18,046	84.0%	\$25.0
Fruit & Nut Bars	\$3,07,662	77.0%	\$27.2 ⭐
Orange Choco	\$2,70,079	72.5%	\$24.4
99% Dark & Pure	\$2,48,238	63.2%	\$27.2 ⭐
Caramel Stuffed Bars	\$2,43,893	60.9%	\$26.8 ⭐
70% Dark Bites	\$2,40,035	64.9%	\$27.0 ⭐
Mint Chip Choco	\$2,28,964	68.3%	\$24.1
Raspberry Choco	\$2,17,680	72.4%	\$23.2
Milk Bars	\$2,15,075	61.1%	\$24.1
Manuka Honey Choco	\$2,07,235	51.2%	\$24.0
White Choc	\$2,01,299	58.0%	\$25.3 ⭐
Almond Choco	\$1,98,002	61.4%	\$21.2
50% Dark Bites	\$1,66,988	49.2%	\$25.2 ⭐
Drinking Coco	\$1,60,036	40.8%	\$25.5 ⭐
Eclairs	\$1,24,165	39.9%	\$25.6 ⭐
85% Dark Bars	\$99,934	27.0%	\$24.3
Organic Choco Syrup	\$93,369	23.9%	\$25.7 ⭐
Spicy Special Slims	\$54,470	14.7%	\$24.6