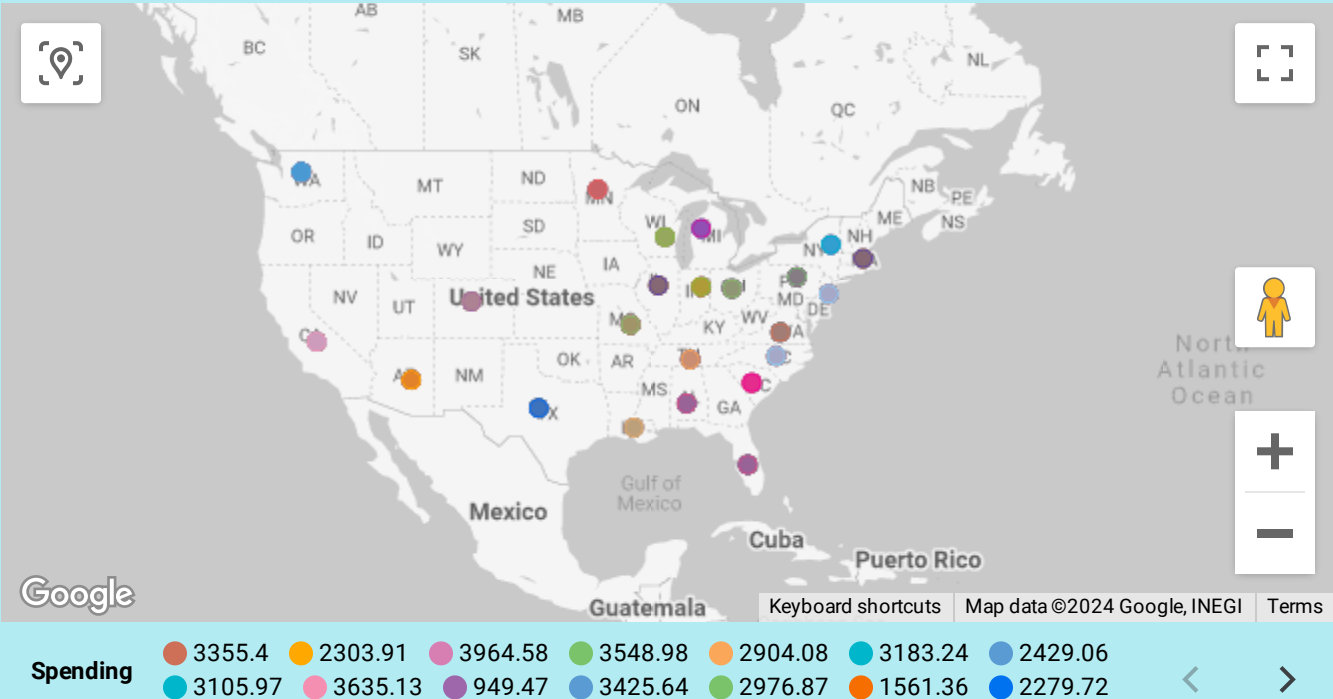
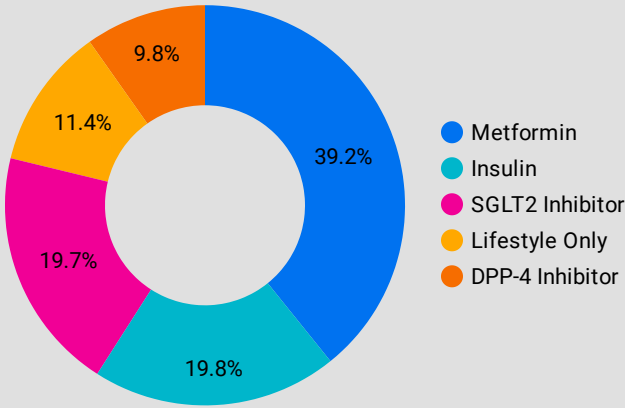


Managing Diabetes: Data-Driven Insights

State, color indicates Spending



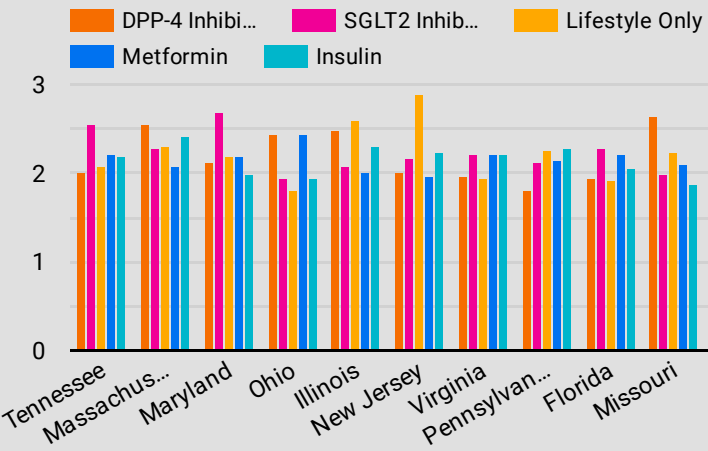
Healthcare Spending Proportions



Drug Usage Patterns

| | Medication | Patient_ID... | Healt... | HbA1c_L... |
|------|------------------|---------------|----------|------------|
| 1... | Metformin | 233 | 2,913.83 | 8.9 |
| 2... | SGLT2 Inhibit... | 112 | 3,049.99 | 8.75 |
| 3... | Insulin | 110 | 3,123.84 | 8.33 |
| 4... | Lifestyle Only | 66 | 3,001.03 | 9.07 |
| 5... | DPP-4 Inhibit... | 55 | 3,079.44 | 8.71 |

State Wide Medication & Complications



Yearly Hospital visits / HbA1c

