

Cucumber Report

6 Oct, 2022 1:50:33 PM

Start : Oct 06, 1:50:08.071 PM

End : Oct 06, 1:50:29.126 PM

Duration : 21.055 s

Features

Scenarios

Steps

PASSED - 1

FAILED - 1

SKIPPED - 0

PASSED - 0

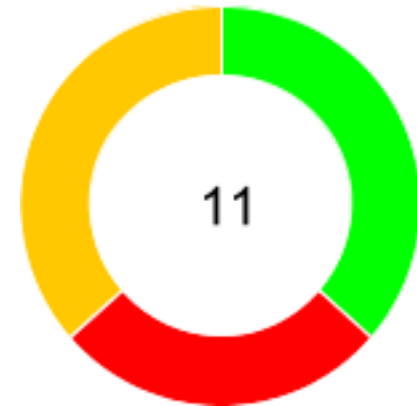
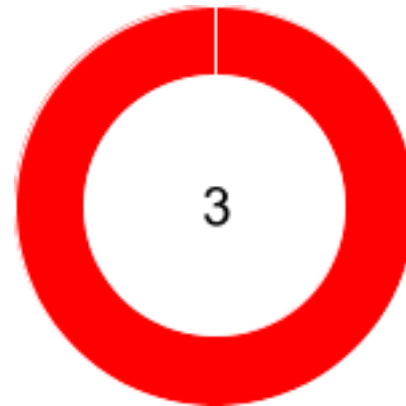
FAILED - 3

SKIPPED - 0

PASSED - 4

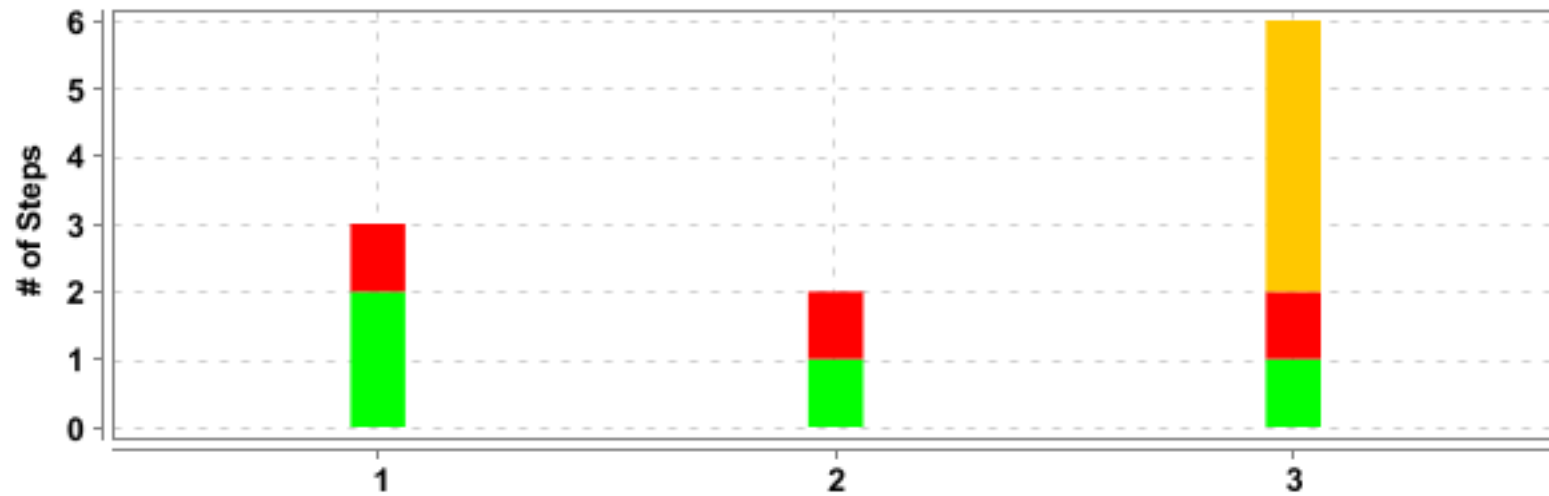
FAILED - 3

SKIPPED - 4







#	Feature Name	T	P	F	S	Duration
1	Login page Feature	3	0	3	0	21.006 s
2	My Account Page Feature	0	0	0	0	0.000 s

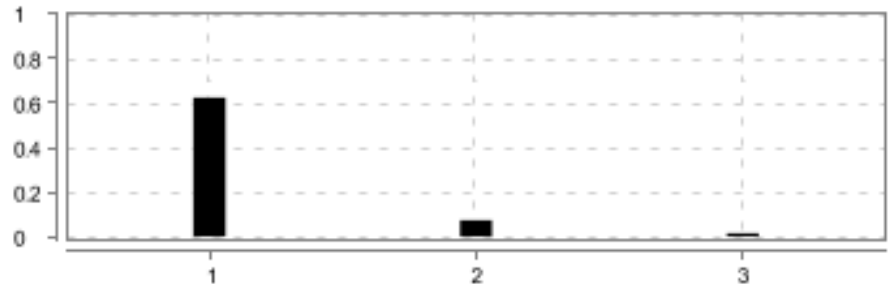



#	Feature Name	Scenario Name	T	P	F	S	Duration
1	Login page Feature	Login Page Title	3	2	1	0	9.849 s
2	Login page Feature	Forgot Password Link	2	1	1	0	5.584 s
3	Login page Feature	Login with valid Credentials	6	1	1	4	5.512 s

(F)- Login page Feature

FAILED	DURATION - 21.006 s	Scenarios		Steps	
/ 1:50:08.071 PM // 1:50:29.077 PM /		Total - 3		Total - 11	
		Pass - 0		Pass - 4	
		Fail - 3		Fail - 3	
		Skip - 0		Skip - 4	



(S)- Login Page Title

<div>FAILED</div> <div>DURATION - 9.849 s</div>		<div></div>	<div>Steps</div> <div>Total - 3</div> <div>Pass - 2</div> <div>Fail - 1</div> <div>Skip - 0</div>	<div></div>
<div>/ 1:50:08.079 PM // 1:50:17.928 PM /</div>				
<div>Login page Feature</div>				

#	Step / Hook Details	Status	Duration
1	Given - Given user is on login page	PASSED	0.624 s
2	When - When user gets the tite of the page	PASSED	0.074 s
3	Then - Then page title should be "Login - My Store"	FAILED	0.015 s
	<pre>java.lang.AssertionError at org.junit.Assert.fail(Assert.java:87) at org.junit.Assert.assertTrue(Assert.java:42) at org.junit.Assert.assertTrue(Assert.java:53) at stepDefinitions.LoginPageSteps.page_title_should_be(LoginPageSteps.java:28) at ?.page title should be "Login - My Store"(file:///E:/Selenium/Cucumber_Project_003_Junit/src/test/resources/appFeatures/LoginPage.feature:6) * Not displayable characters are replaced by '?'. </pre>		
	AFTER - appHooks.ApplicationHooks.tearDown(io.cucumber.java.Scenario)	PASSED	0.276 s
	Login_Page_Title		

#	Step / Hook Details	Status	Duration
	<div>Resource Limit Is Reached</div> <div>+</div>		

(S)- Forgot Password Link

<div>FAILED</div> <div>DURATION - 5.584 s</div>		<div></div>	<div>Steps</div> <div>Total - 2</div> <div>Pass - 1</div> <div>Fail - 1</div> <div>Skip - 0</div>	<div></div>
/ 1:50:17.962 PM // 1:50:23.546 PM /				
Login page Feature				

#	Step / Hook Details	Status	Duration
1	Given - Given user is on login page	PASSED	0.594 s
2	Then - Then forgot your password link should be displayed org.openqa.selenium.NoSuchElementException: no such element: Unable to locate element: {"method":"link text","selector":"Forgot your password?"} (Session info: chrome=106.0.5249.91) For documentation on this error, please visit: https://www.seleniumhq.org/exceptions/no_such_element.html Build info: version: '3.141.59', revision: 'e82be7d358', time: '2018-11-14T08:17:03' System info: host: 'WINDOWS-4NUD2FB', ip: '192.168.0.100', os.name: 'Windows 10', os.arch: 'amd64', os.version: '10.0', java.version: '1.8.0_202' Driver info: org.openqa.selenium.chrome.ChromeDriver Capabilities {acceptInsecureCerts: false, browserName: chrome, browserVersion: 106.0.5249.91, chrome: {chromedriverVersion: 106.0.5249.61 (511755355844..., userDataDir: C:\Users\User\AppData\Local...}, goog:chromeOptions: {debuggerAddress: localhost:54175}, javascriptEnabled: true, networkConnectionEnabled: false, pageLoadStrategy: normal, platform: WINDOWS, platformName: WINDOWS, proxy: Proxy(), setWindowRect: true, strictFileInteractability: false, timeouts: {implicit: 0, pageLoad: 300000, script: 30000}, unhandledPromptBehavior: dismiss and notify, webauthn:extension:credBlob: true, webauthn:extension:largeBlob: true, webauthn:virtualAuthenticators: true} Session ID: ed62d05c59204c9ad1bb640481f79af2 *** Element info: {Using=link text, value=Forgot your password?} at sun.reflect.NativeConstructorAccessorImpl.newInstance0(Native Method) at sun.reflect.NativeConstructorAccessorImpl.newInstance(NativeConstructorAccessorImpl.java:62) at sun.reflect.DelegatingConstructorAccessorImpl.newInstance(DelegatingConstructorAccessorImpl.java:45) at java.lang.reflect.Constructor.newInstance(Constructor.java:423) at org.openqa.selenium.remote.http.W3CHttpResponseCodec.createException(W3CHttpResponseCodec.java:187) at org.openqa.selenium.remote.http.W3CHttpResponseCodec.decode(W3CHttpResponseCodec.java:122) at org.openqa.selenium.remote.http.W3CHttpResponseCodec.decode(W3CHttpResponseCodec.java:49) at org.openqa.selenium.remote.HttpCommandExecutor.execute(HttpCommandExecutor.java:158) at org.openqa.selenium.remote.service.DriverCommandExecutor.execute(DriverCommandExecutor.java:83) at org.openqa.selenium.remote.RemoteWebDriver.execute(RemoteWebDriver.java:552)	FAILED	0.075 s

#	Step / Hook Details	Status	Duration
	<pre> at org.openqa.selenium.remote.RemoteWebDriver.findElement(RemoteWebDriver.java:323) at org.openqa.selenium.remote.RemoteWebDriver.findElementByLinkText(RemoteWebDriver.java:380) at org.openqa.selenium.By\$ByLinkText.findElement(By.java:220) at org.openqa.selenium.remote.RemoteWebDriver.findElement(RemoteWebDriver.java:315) at com.pages.LoginPage.isForgotPwdLinkExist(LoginPage.java:27) at stepDefinitions.LoginPageSteps.forgot_your_password_link_should_be_displayed(LoginPageSteps.java:33) at ?.forgot your password link should be displayed(file:///E:/Selenium/Cucumber_Project_003_Junit/src/test/resources/appFeatures/LoginPage.feature:10) * Not displayable characters are replaced by '?'. </pre>		
	AFTER - appHooks.ApplicationHooks.tearDown(io.cucumber.java.Scenario)	PASSED	0.202 s
	Forgot_Password_Link		
	<div>Resource Limit Is Reached</div> <div>The software requires 3.5GB of memory but only 3.0GB is available. Please try again later.</div> <div>+</div>		

(S)- Login with valid Credentials

<div>FAILED</div> <div>DURATION - 5.512 s</div>		<div><table border="1"><thead><tr><th>Step</th><th>Pass</th><th>Fail</th><th>Skip</th></tr></thead><tbody><tr><td>1</td><td>1</td><td>0</td><td>0</td></tr><tr><td>2</td><td>0</td><td>1</td><td>0</td></tr><tr><td>3</td><td>0</td><td>0</td><td>1</td></tr><tr><td>4</td><td>0</td><td>0</td><td>1</td></tr><tr><td>5</td><td>0</td><td>0</td><td>1</td></tr><tr><td>6</td><td>0</td><td>0</td><td>1</td></tr></tbody></table></div>	Step	Pass	Fail	Skip	1	1	0	0	2	0	1	0	3	0	0	1	4	0	0	1	5	0	0	1	6	0	0	1	<div>Steps</div> <div>Total - 6</div> <div>Pass - 1</div> <div>Fail - 1</div> <div>Skip - 4</div> <div></div>
Step	Pass		Fail	Skip																											
1	1		0	0																											
2	0		1	0																											
3	0	0	1																												
4	0	0	1																												
5	0	0	1																												
6	0	0	1																												
/ 1:50:23.565 PM // 1:50:29.077 PM /																															
Login page Feature																															

#	Step / Hook Details	Status	Duration
1	Given - Given user is on login page	PASSED	0.605 s
2	When - When user enters username "sachin124578@gmail.com"	FAILED	0.065 s
	<pre> org.openqa.selenium.NoSuchElementException: no such element: Unable to locate element: {"method":"css selector","selector":"#email"} (Session info: chrome=106.0.5249.91) For documentation on this error, please visit: https://www.seleniumhq.org/exceptions/no_such_element.html Build info: version: '3.141.59', revision: 'e82be7d358', time: '2018-11-14T08:17:03' System info: host: 'WINDOWS-4NUD2FB', ip: '192.168.0.100', os.name: 'Windows 10', os.arch: 'amd64', os.version: '10.0', java.version: '1.8.0_202' Driver info: org.openqa.selenium.chrome.ChromeDriver Capabilities {acceptInsecureCerts: false, browserName: chrome, browserVersion: 106.0.5249.91, chrome: {chromedriverVersion: 106.0.5249.61 (511755355844..., userDataDir: C:\Users\User\AppData\Local...}, goog:chromeOptions: {debuggerAddress: localhost:54190}, javascriptEnabled: true, networkConnectionEnabled: false, pageLoadStrategy: normal, platform: WINDOWS, platformName: WINDOWS, proxy: Proxy(), setWindowRect: true, strictFileInteractability: false, timeouts: {implicit: 0, pageLoad: 300000, script: 30000}, unhandledPromptBehavior: dismiss and notify, webauthn:extension:credBlob: true, webauthn:extension:largeBlob: true, webauthn:virtualAuthenticators: true} Session ID: </pre>		

#	Step / Hook Details	Status	Duration
	<p>f1e4ffbf51acbabb4da1f6b815b51276 *** Element info: {Using=id, value=email}</p> <p>at sun.reflect.NativeConstructorAccessorImpl.newInstance0(Native Method)</p> <p>at sun.reflect.NativeConstructorAccessorImpl.newInstance(NativeConstructorAccessorImpl.java:62)</p> <p>at sun.reflect.DelegatingConstructorAccessorImpl.newInstance(DelegatingConstructorAccessorImpl.java:45)</p> <p>at java.lang.reflect.Constructor.newInstance(Constructor.java:423)</p> <p>at org.openqa.selenium.remote.http.W3CHttpResponseCodec.createException(W3CHttpResponseCodec.java:187)</p> <p>at org.openqa.selenium.remote.http.W3CHttpResponseCodec.decode(W3CHttpResponseCodec.java:122)</p> <p>at org.openqa.selenium.remote.http.W3CHttpResponseCodec.decode(W3CHttpResponseCodec.java:49)</p> <p>at org.openqa.selenium.remote.HttpCommandExecutor.execute(HttpCommandExecutor.java:158)</p> <p>at org.openqa.selenium.remote.service.DriverCommandExecutor.execute(DriverCommandExecutor.java:83)</p> <p>at org.openqa.selenium.remote.RemoteWebDriver.execute(RemoteWebDriver.java:552)</p> <p>at org.openqa.selenium.remote.RemoteWebDriver.findElement(RemoteWebDriver.java:323)</p> <p>at org.openqa.selenium.remote.RemoteWebDriver.findElementById(RemoteWebDriver.java:372)</p> <p>at org.openqa.selenium.By\$ById.findElement(By.java:188)</p> <p>at org.openqa.selenium.remote.RemoteWebDriver.findElement(RemoteWebDriver.java:315)</p> <p>at com.pages.LoginPage.enterUserName(LoginPage.java:32)</p> <p>at stepDefinitions.LoginPageSteps.user_enters_username(LoginPageSteps.java:38)</p> <p>at ?.user enters username "sachin124578@gmail.com"(file:///E:/Selenium/Cucumber_Project_003_Junit/src/test/resources/appFeatures/LoginPage.feature:14)</p> <p>* Not displayable characters are replaced by '?'. </p>		
3	And - And user enters password "sachin124578"	SKIPPED	0.002 s
4	And - And user clicks on Login button	SKIPPED	0.001 s
5	Then - Then user gets the title of the page	SKIPPED	0.001 s
6	And - And page title should be "My account - My Store"	SKIPPED	0.000 s
	AFTER - appHooks.ApplicationHooks.tearDown(io.cucumber.java.Scenario)	PASSED	0.173 s
	Login_with_valid_Credentials		
	<p>Resource Limit Is Reached</p> <p>The resource requests could not be satisfied because the resource limit was reached. Please see log.</p> <p>+</p>		

(F)- My Account Page Feature

PASSED	DURATION - 0.000 s	Scenarios		Steps	
/ 1:50:29.126 PM // 1:50:29.126 PM /		Total - 0	0	Total - 0	0
		Pass - 0		Pass - 0	
		Fail - 0		Fail - 0	
		Skip - 0		Skip - 0	

(Step) AFTER - appHooks. ApplicationHooks.tearDown(io.cucumber. java.Scenario)
(S) <u>Login Page Title</u>
(F) <u>Login page Feature</u>

Resource Limit Is Reached

The website is temporarily unable to service your request as it exceeded resource limit. Please try again later.

(Step) AFTER - appHooks. ApplicationHooks.tearDown(io.cucumber. java.Scenario)
(S) <u>Forgot Password Link</u>
(F) <u>Login page Feature</u>

Resource Limit Is Reached

The website is temporarily unable to service your request as it exceeded resource limit. Please try again later.

(Step) AFTER - appHooks.
ApplicationHooks.tearDown(io.cucumber.
java.Scenario)

(S) Login with valid Credentials

(F) Login page Feature

Resource Limit Is Reached

The website is temporarily unable to service your request as it exceeded resource limit. Please try again later.