

Vehicle Insurance Claim Fraud Detection EDA



Total Claims

15K

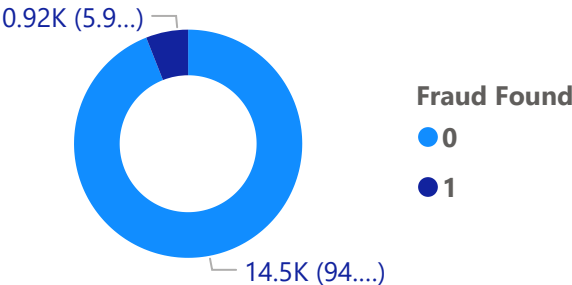
Total Fraud Claims

923

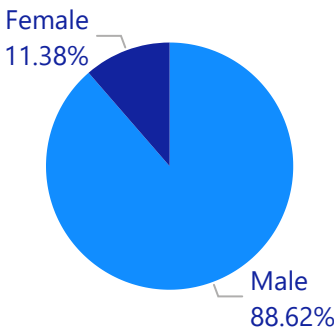
Fraud_Rate (%)

5.99

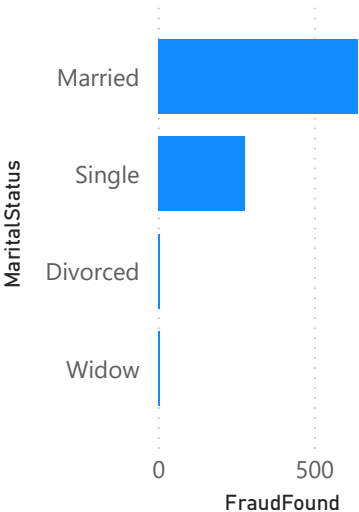
Claims by Fraud Found



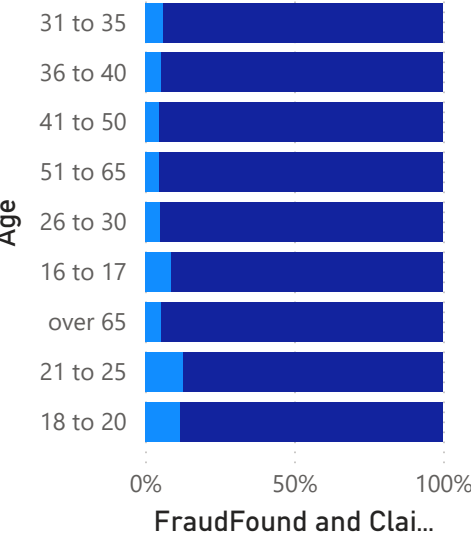
FraudFound by Sex



FraudFound by MaritalStatus



FraudFound and Claims by Age



FraudFound

All

Sex

All

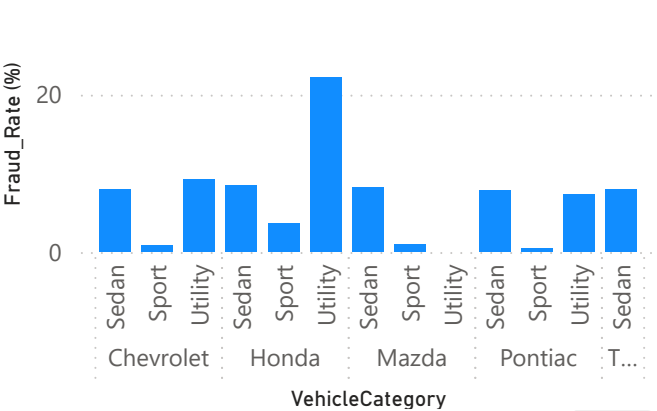
MaritalStatus

All

AgeOfPolicy...

All

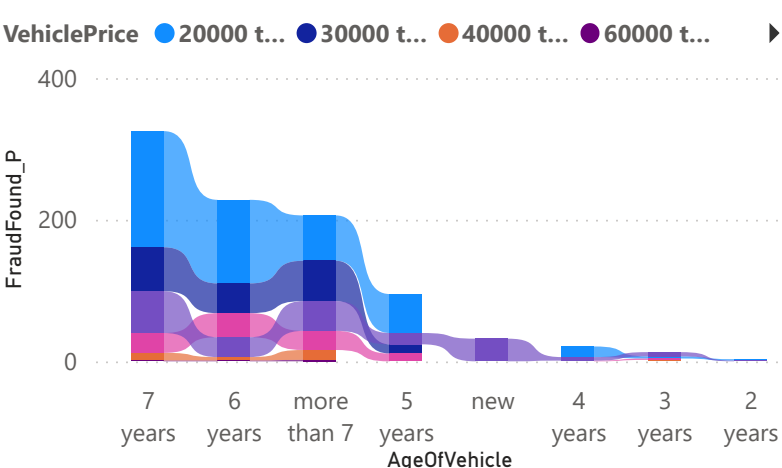
Fraud_Rate (%) by Make and VehicleCategory



Fraud_Rate (%) by PolicyType



FraudFound_P by AgeOfVehicle and VehiclePrice



Vehicle Insurance Claim Fraud Detection EDA



Key influencers

Top segments

What influences FraudFound_P to

Increase

?

No influencers found. Try adding some more fields into 'Explain by'.

