

E-Commerce Store Sales Report - 2025

Total Sales

\$31.613K

Goal: 45000, 31

Total Profit

\$2.959K

Goal: 4500 (-34.24%)

Total Orders

419

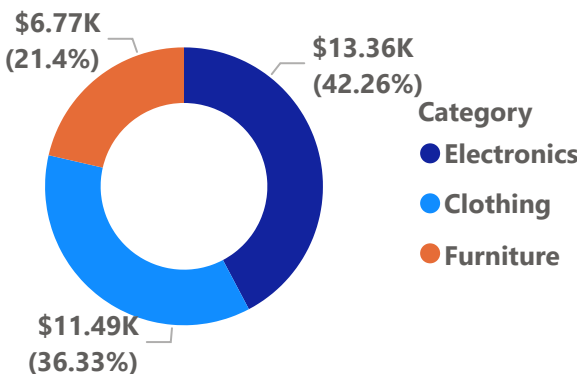
Quarter

Qtr 4

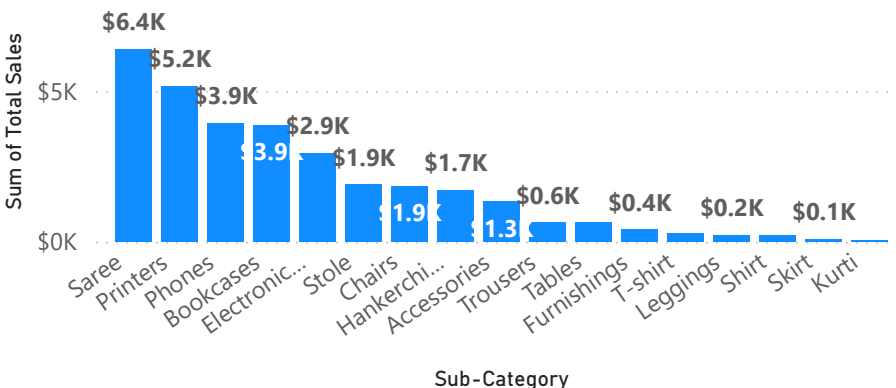
Month

October

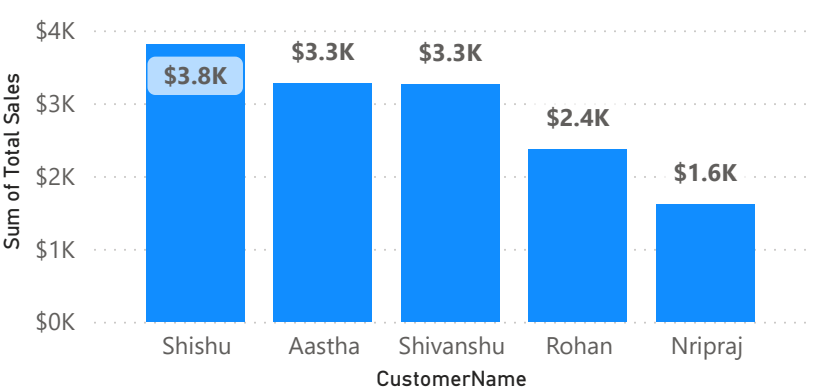
Total Sales by Category



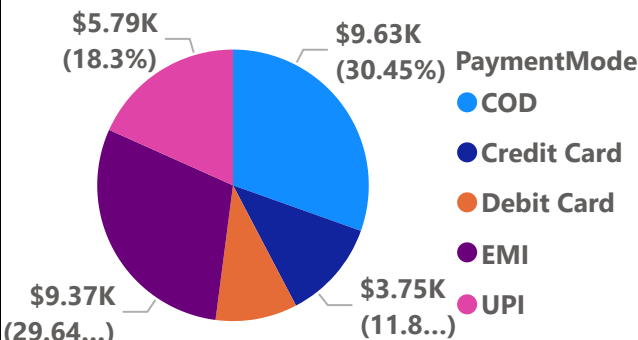
Total Sales by Category



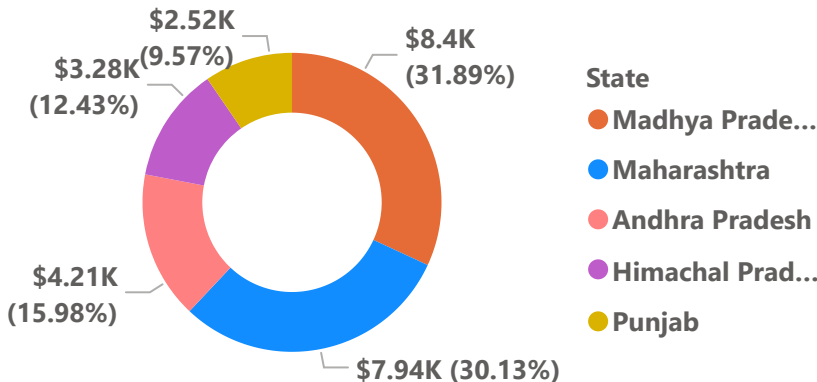
Top 5 Customer Names By Total Sales



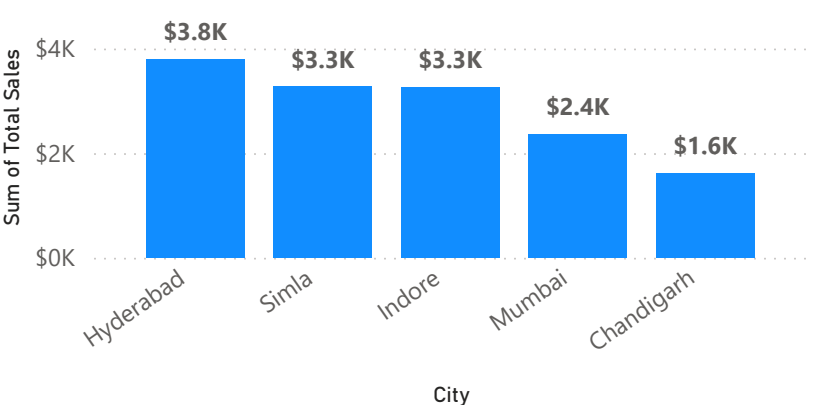
Total Sales by Payment Mode

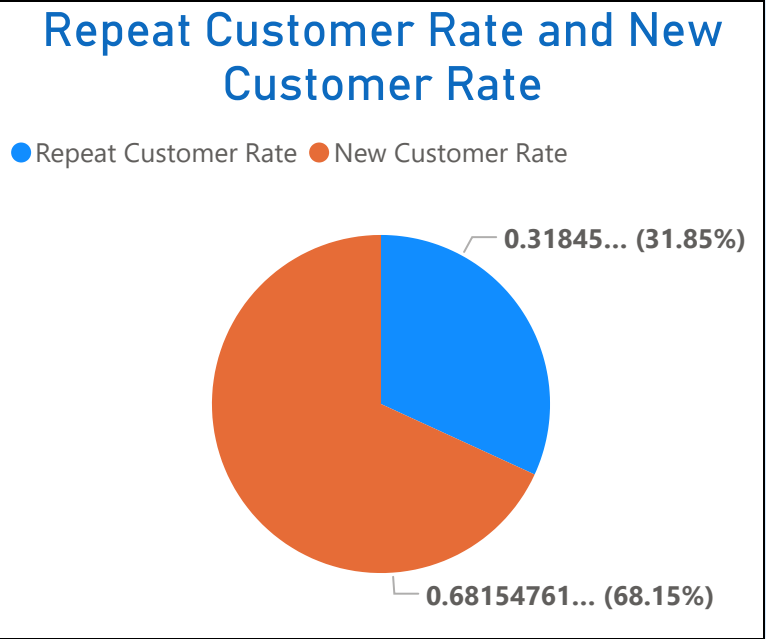
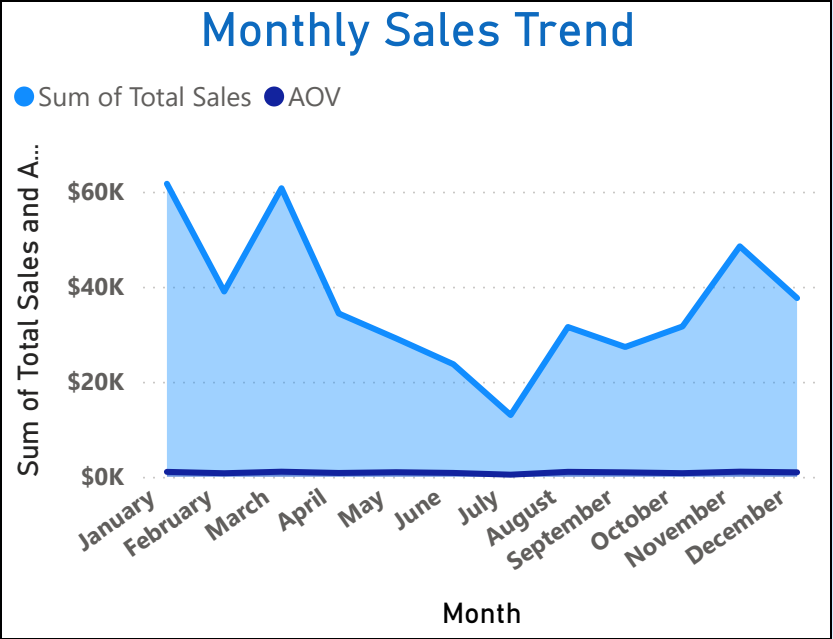


Top 5 State By Total Sales



Top 5 City By Total Sales





Month	COD	Credit Card	Debit Card	EMI	UPI	Total
January	\$23,299	\$9,435	\$6,490	\$11,052	\$11,356	\$61,632
March	\$20,781	\$10,287	\$6,623	\$14,917	\$8,086	\$60,694
November	\$19,200	\$11,897	\$2,660	\$4,801	\$9,911	\$48,469
February	\$14,113	\$10,264	\$4,096	\$6,159	\$4,330	\$38,962
December	\$11,804	\$7,696	\$4,806	\$5,997	\$7,276	\$37,579
April	\$13,110	\$9,062	\$5,675	\$4,422	\$2,061	\$34,330
October	\$9,625	\$3,753	\$3,079	\$9,371	\$5,785	\$31,613
August	\$8,792	\$6,784	\$5,733	\$5,321	\$4,862	\$31,492
May	\$13,068	\$1,797	\$3,567	\$5,187	\$5,474	\$29,093
September	\$8,550	\$6,754	\$1,475	\$6,151	\$4,353	\$27,283
June	\$9,712	\$3,975	\$2,951	\$3,367	\$3,653	\$23,658
July	\$3,127	\$5,228	\$1,981	\$1,136	\$1,494	\$12,966
Total	\$1,55,181	\$86,932	\$49,136	\$77,881	\$68,641	\$4,37,771

