

# Super Store Sales Dashboard

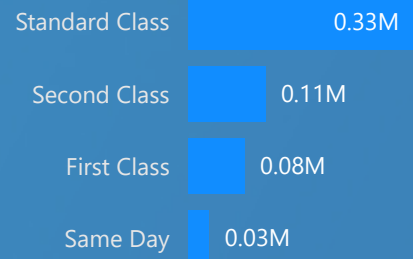
Central

East

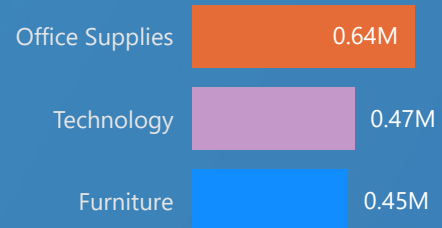
South

West


## Sales by Ship Mode



## Sales by Category



## Sales by Sub Category



Sales  
1.6M


Quantity  
22K

Profit  
175K

Avg Delivery  
4

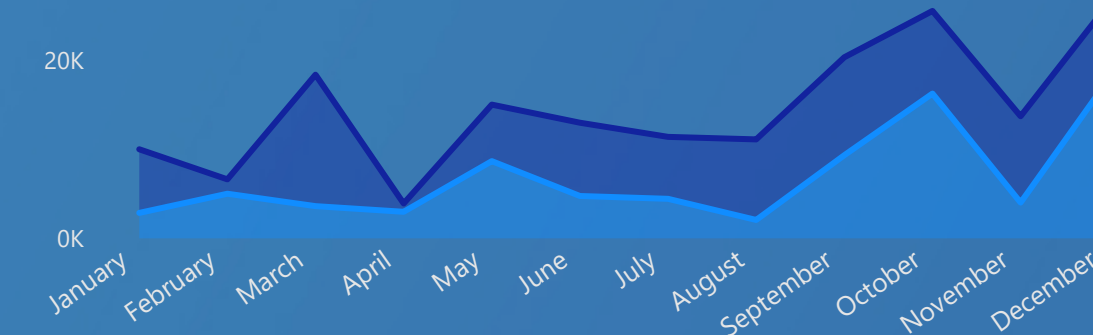
## Month sales by Year

Year ● 2019 ● 2020

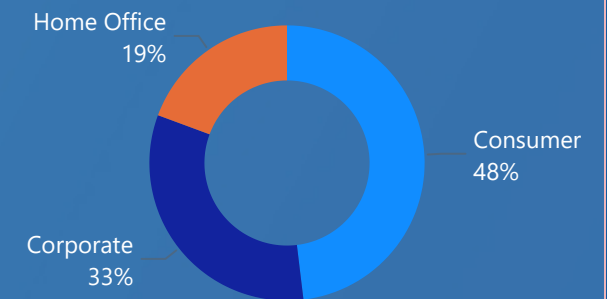


## Month sales by Year

Year ● 2019 ● 2020



## Sales by Segment



## Sales by Payment Mode

