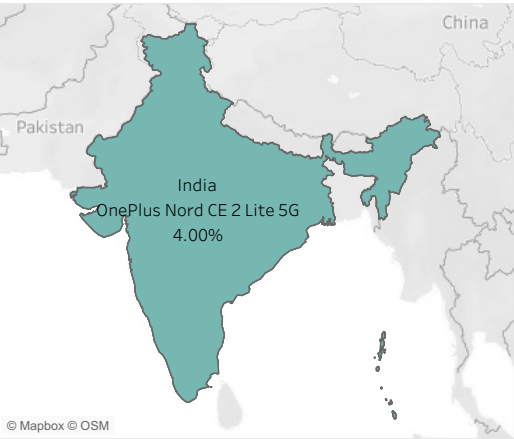


TEXT TABLE FOR YEARLY KPI

Active Users (mm)	Revenue Generated	Units sold (mm)
1,334	205	232

MAP SHOWING GLOBAL MARKET SHARE

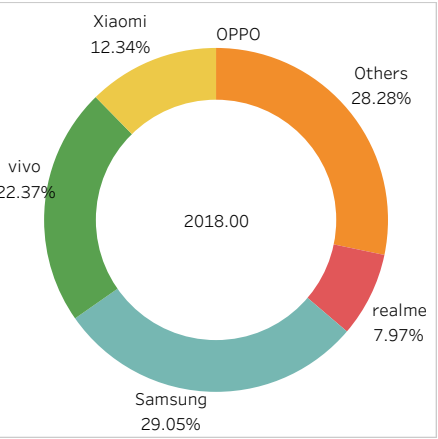


- Year
- 2017
 - 2018
 - 2019
 - 2020
 - 2021
 - 2022

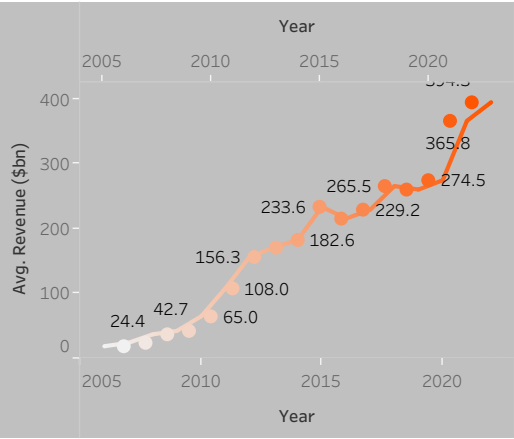
- Brand
- OPPO
 - Others
 - realme
 - Samsung
 - vivo
 - Xiaomi



DONUT CHART FOR QUARTERLY SHARE



LINE CHART FOR ANNUAL REVENUE YEAR-WISE



- Year
- 2022

- Country
- India

- Country
- India