

blinkit

India's Last Minute App

Outlet Location Type
All

Outlet Size
All

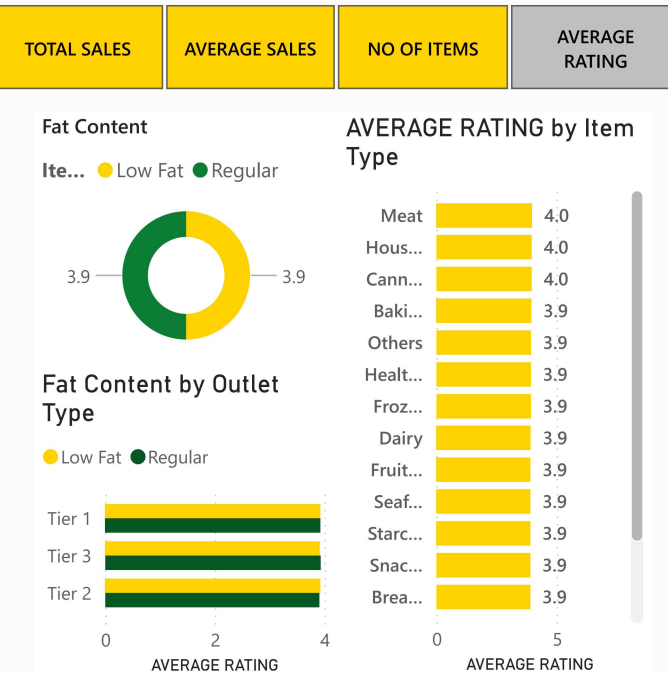
Item Type
All

\$1.20M
TOTAL SALES

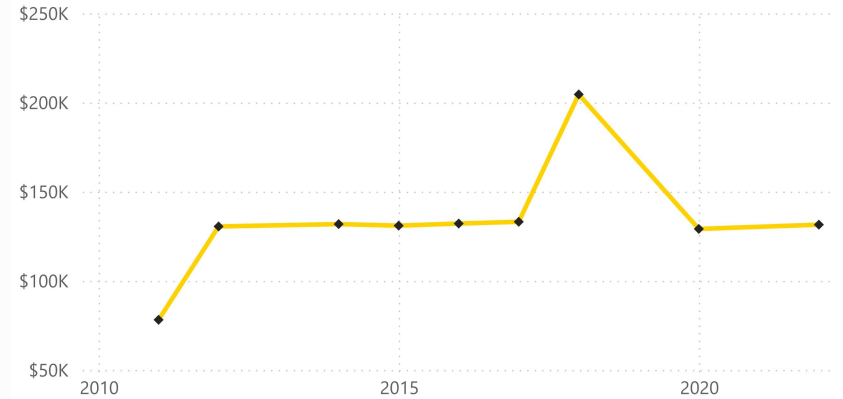
\$140.99
AVERAGE SALES

8523
NO OF ITEMS

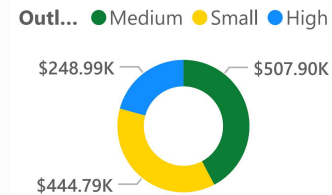
3.92
AVERAGE...



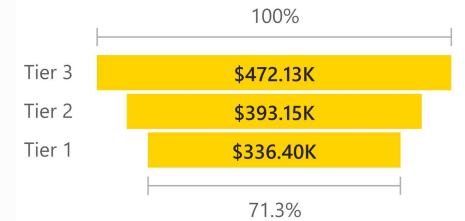
Outlet Establishment Year



Outlet Size



Outlet Location



outlet type

Outlet Type	TOTAL SALES	AVERAGE SALES	NO OF ITEMS	Item Visibility
Supermarket Type3	\$1,30,714.67	\$139.80	935	54.80
Supermarket Type2	\$1,31,477.78	\$141.68	928	56.62
Grocery Store	\$1,51,939.15	\$140.29	1083	113.57
Supermarket Type1	\$7,87,540.80	\$141.21	5577	338.65