

Department

Education

Job Role

Gender

All

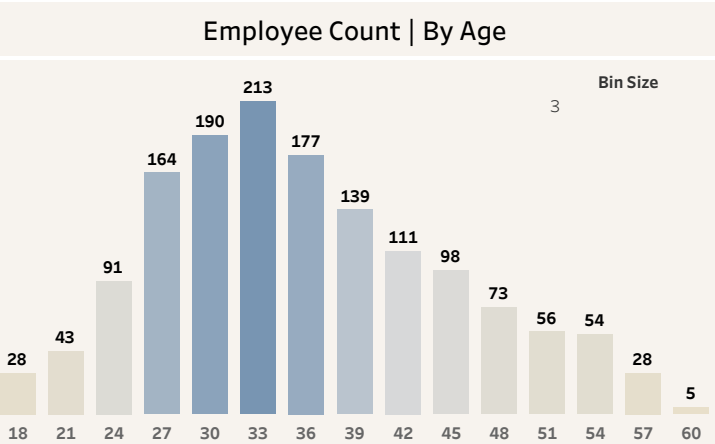
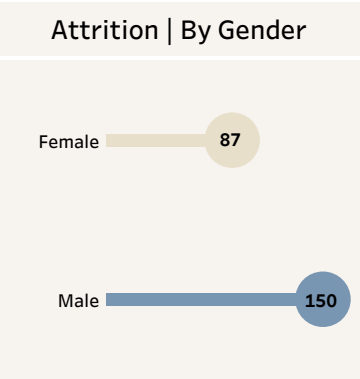
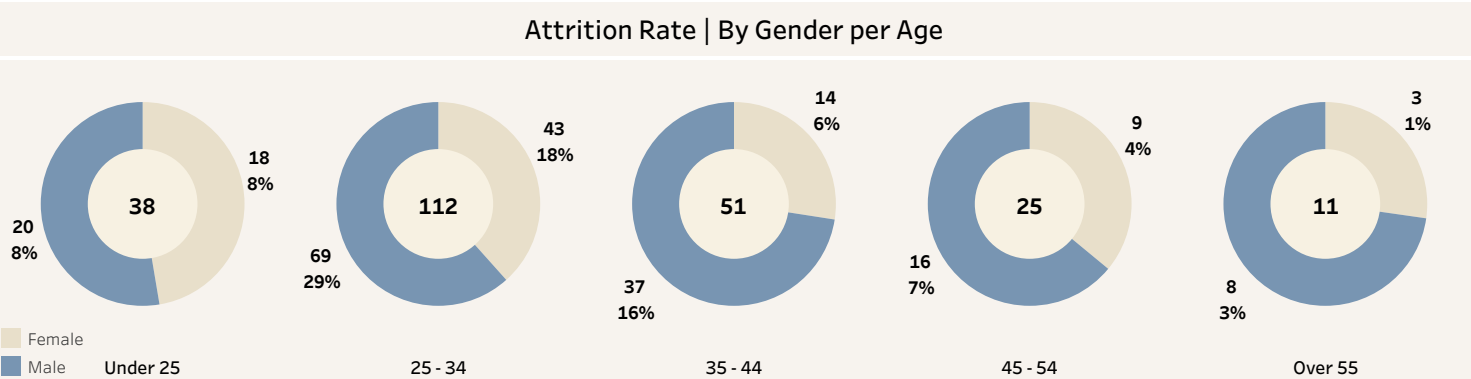
All

All

All

Employees Analytics Dashboard

Employee Count	Attrition Count	Attrition Rate	Active Employees	Avg. Age
1,470	237	16.12%	1,233	37



Job Role	1	2	3	4
Healthcare Representative	26	19	43	43
Human Resources	10	16	13	13
Laboratory Technician	56	48	75	80
Manager	21	21	27	33
Manufacturing Director	26	32	49	38
Research Director	15	16	27	22
Research Scientist	54	53	90	95
Sales Executive	69	54	91	112
Sales Representative	12	21	27	23

