

SUPERSTORE PROFIT DASHBOARD

Order Date

Mar 2014 - Aug 2016

MONTHS ▾

2014

JAN

FEB

MAR

APR

MAY

JUN

JUL

AUG

SEP

OCT

NOV

DEC

JAN

FEB

MAR

APR

MAY

JUN

JUL

AUG

SEP

OCT

NOV

DEC

JAN

FEB

MAR

APR

MAY

JUN

JUL

AUG

SEP

OCT

NOV

<

>

Category

Segment

Discount Y/N

Furniture

Consumer

No

Office Supplies

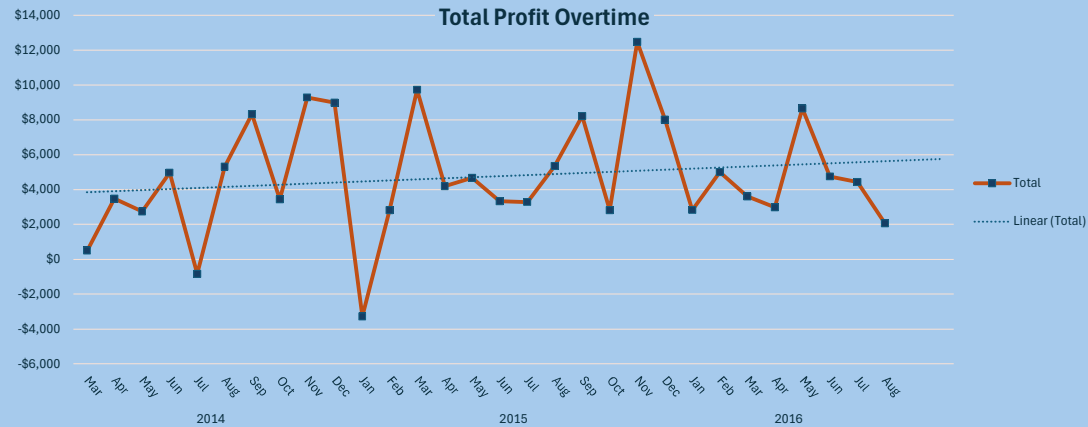
Corporate

Yes

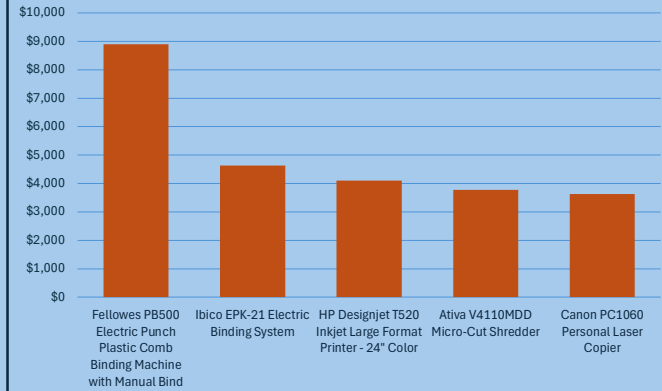
Technology

Home Office

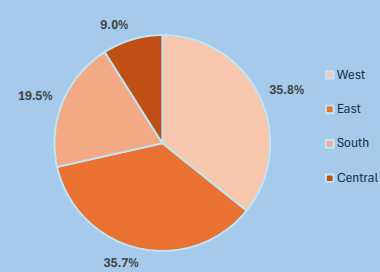
Total Profit Overtime



Top 5 Products by Total Profit



Profit by Region



Sales vs Profit by Sub-Category

