

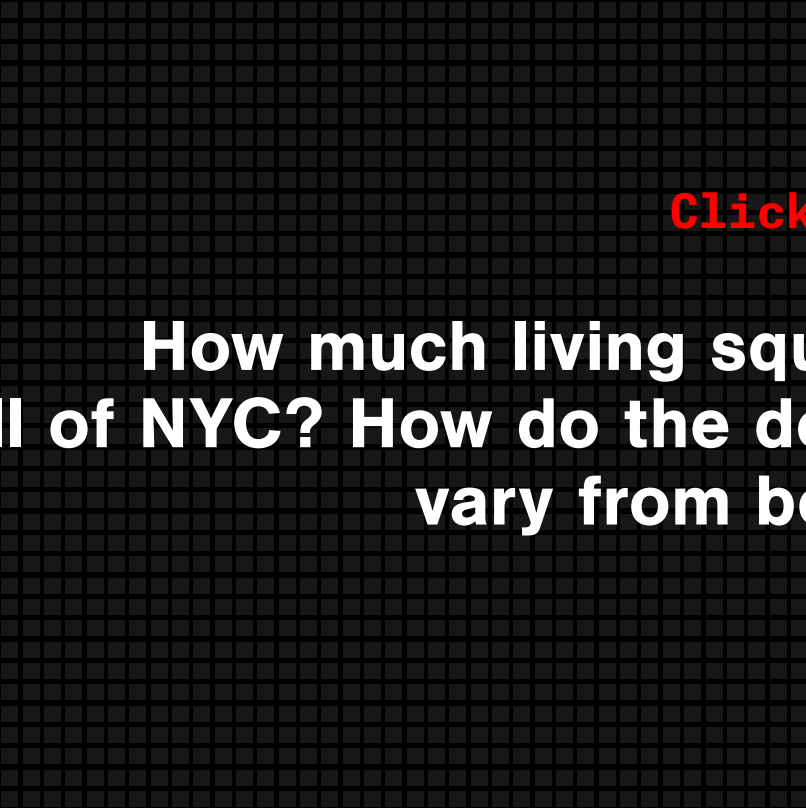
BRONX

BROOKLYN

MANHATTAN

STATEN ISLAND

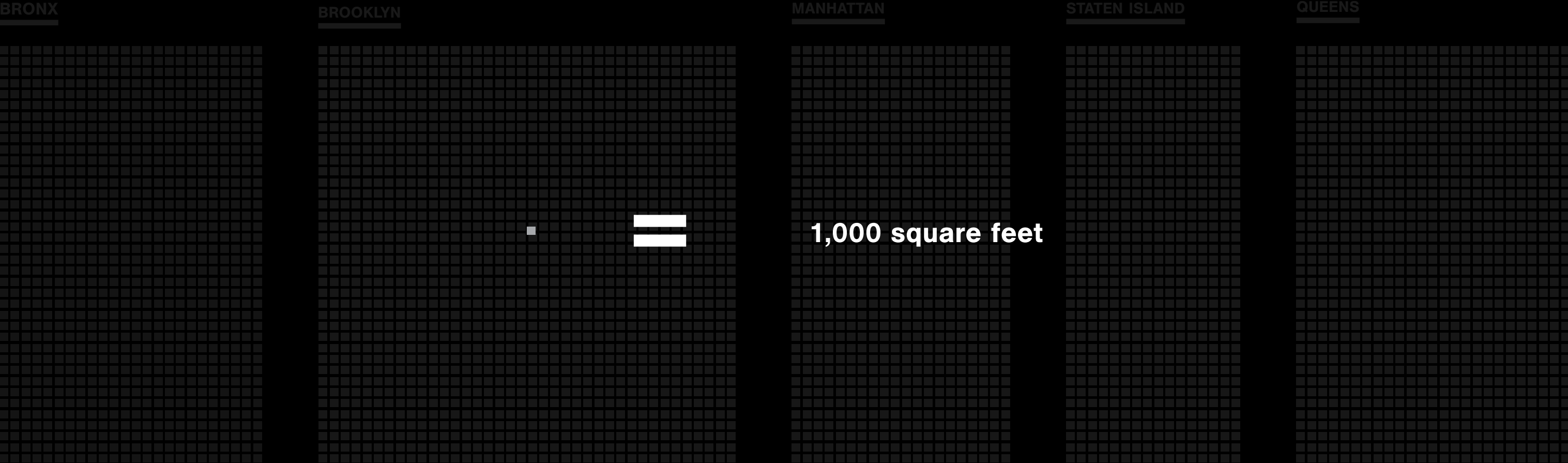
QUEENS




Click to ADVANCE

How much living square footage space exists
in all of NYC? How do the demographics, price per sf, income
vary from borough? tktktktkt

Square Footage Header Square Footage Pis a volupta voluptus magnate mporrore pero molutem nonecto dolora
Pis a volupta voluptus magnate mporrore pero molutem nonecto dolora vendigenis vendigenis etur, vptus magnate



Borough Breakdown Header Square Footage Pis a volupta voluptus magnate mporrore pero molutem nonecto dolora
Pis a volupta voluptus magnate mporrore pero molutem nonecto dolora vendigenis vendigenis etur, vptus magnate



AVERAGE SF PER AREA

2150 Tktvit plaut fuga. Cotkktkttk paboru

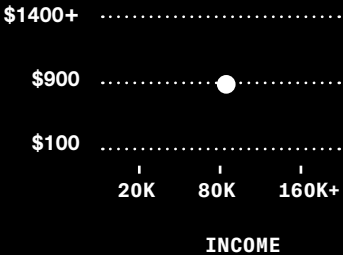
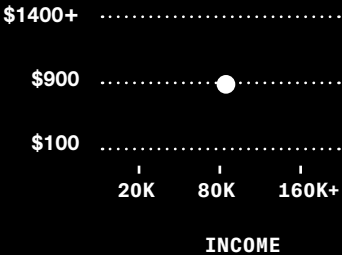
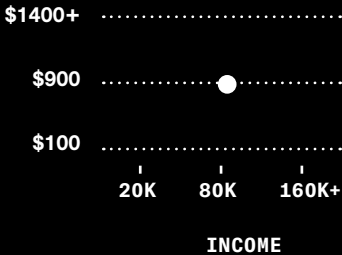
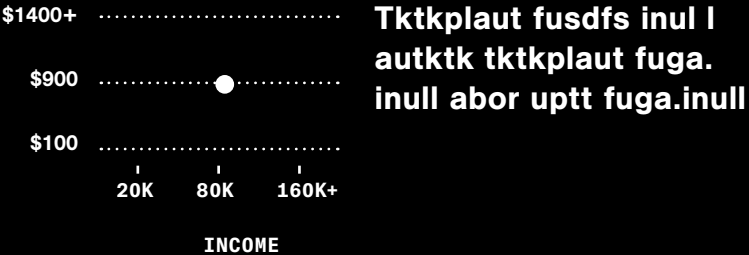
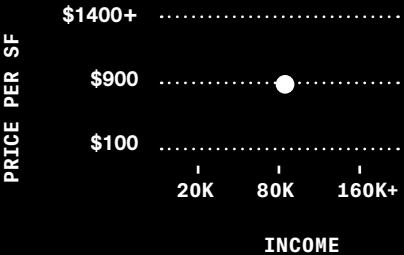
150 Tktkplaut fusdfs inul I autkkt tktkplaut fuga.inull abor uptt fuga.inull aborup toruptur? Occum recta

150 **LOWEST** Tktkplaut fusdfs inul

1500

150

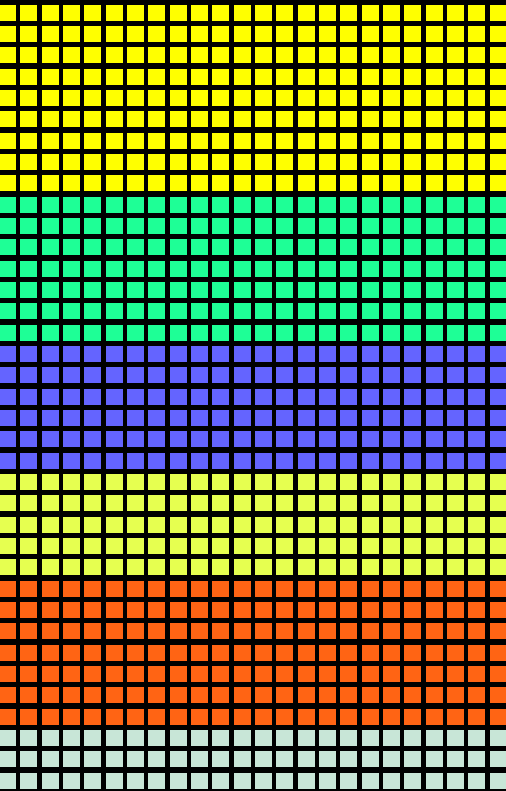
AVERAGE PRICE PER SF COMPARED TO AVERAGE INCOME IN EACH BOROUGH




Demographic Breakdown Header Square Footage Pis a volupta voluptus magnate mporrore pero molutem nonecto

DEMOGRAPHICS: WHITE POPULATIONAFRICAN AMERICANAMERICAN INDIAN & ISLANDERSASIANHISPANIC/LATINOOTHERS

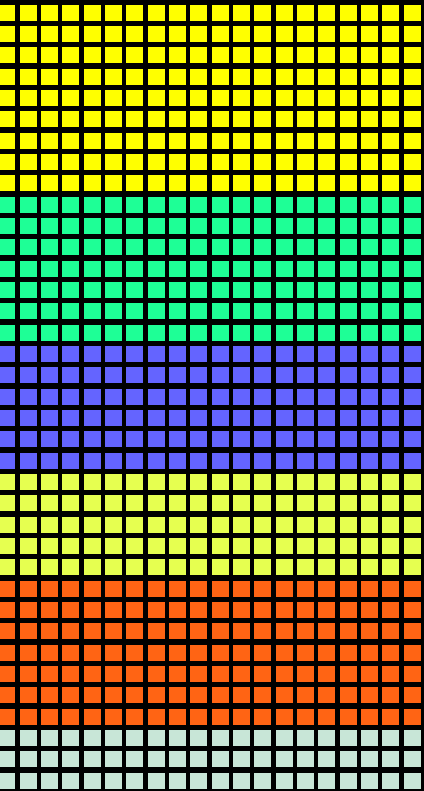
BRONX




BROOKLYN



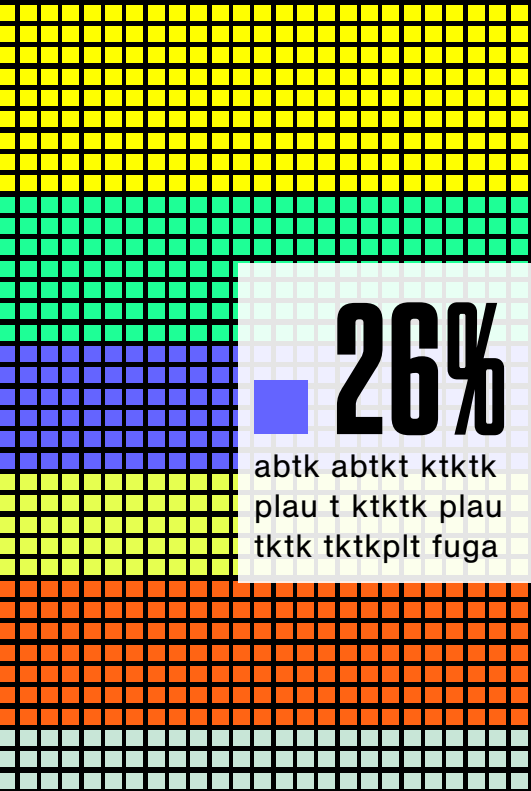
MANHATTAN



STATEN ISLAND








QUEENS



26%
abtk abtktk ktktk
plau t ktktk plau
tktk tktkplt fuga

LARGEST & SMALLEST DEMOGRAPHIC POPULATION



NUMBER OF OWNERS IN EACH BOROUGH



Tktkplaut
fusdfsga.inul
I abtktktktk



Tktkplaut
fusdfsga.inul
I abtktktktk



Tktkplaut
fusdfsga.inul
I abtktktktk



Tktkplaut
fusdfsga.inul
I abtktktktk

AVERAGE SF PER AREA

2150 Tktvit plaut fuga. Cotktkttk paboru

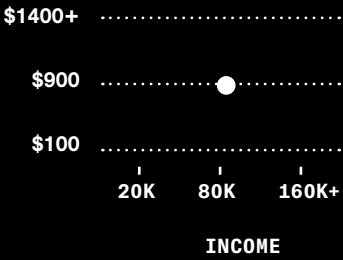
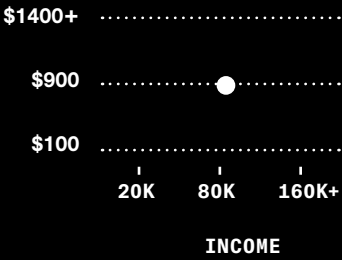
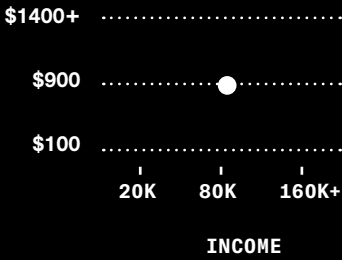
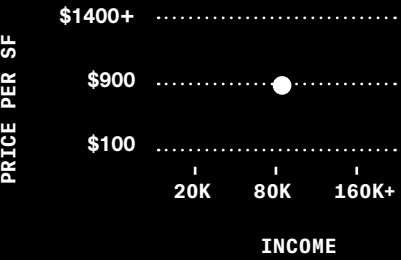
150 Ttktplaut fusdfs inul I autktk tktkplaut fuga.inull abor uptt fuga.inull aborup toruptur? Occum recta

150 LOWEST Ttktplaut fusdfs inul




1500

150

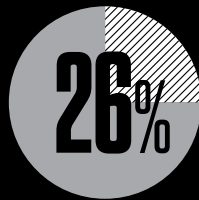
AVERAGE PRICE PER SF COMPARED TO AVERAGE INCOME IN EACH BOROUGH



LARGEST & SMALLEST DEMOGRAPHIC POPULATION



NUMBER OF OWNERS IN EACH BOROUGH



Methodology

quam, abore dolexxxxxc untis paria corehen danimPe nis to cuptatu ristiat uria dolup atianderate cus sequafsd fsdam, abore dolexxxxxcab int u atianderatis paria corehen danimPe nis to cuptatu ristiat uria dolup atianderate cus sequafsd fsdam, abore dolexxxxxcab int u atianderatis paria corehen danimPe nis ristiat uria dolup atianderate cus sequafsd fsdam, abore dolexxxxxcab int u atianderatis paria