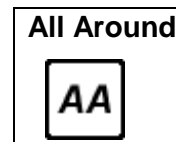
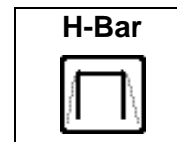
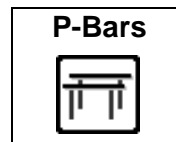
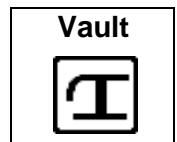
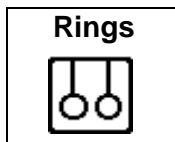


2019 English Championships

MAG










MAG 14 & Under

No	Name		Club	Comp	D	FX			D	PH			D	SR			D	VT1			D	PB			D	HB			AA		
176	Danny	Crouch	South Essex	MAG 14 & Under	4.8	14.050	1		3.7	11.600	12	=	3.6	12.550	1		4.4	13.550	1		4.0	13.050	1		3.2	11.000	14		75.800	1	
154	Michael	Goddard	Leeds	MAG 14 & Under	3.5	12.800	5	=	2.8	11.700	11		3.6	12.300	4		2.8	11.550	20	=	3.8	12.600	4		3.2	12.550	1		73.500	2	
186	Joseph	Feery	Bury	MAG 14 & Under	3.9	13.150	2		3.3	12.250	6	=	3.5	11.500	13		2.8	11.900	14		3.7	13.050	2		2.9	11.250	7	=	73.100	3	
182	Winston	Powell	City of Birmingham	MAG 14 & Under	4.0	12.750	7	=	3.1	11.550	15		2.7	11.450	14	=	4.0	12.600	5		3.8	11.600	20		3.2	12.150	2		72.100	4	
167	Jed	Solomon	City Of Manchester	MAG 14 & Under	3.5	12.700	9		3.9	12.500	2		3.4	12.350	3		3.2	11.950	12	=	3.7	11.750	18		2.0	10.650	21	=	71.900	5	
156	Scott	Gordon-Menzies	Tolworth	MAG 14 & Under	3.9	12.350	20		3.4	10.750	26		3.3	12.100	5		4.0	12.550	6		3.8	12.200	9	=	2.9	11.500	5		71.450	6	
174	Oliver	Condon	Europa	MAG 14 & Under	3.9	12.600	10	=	4.1	12.100	8		3.9	11.550	12		2.8	10.800	48		3.8	12.300	7		2.8	11.550	4		70.900	7	
152	Patrick	Watkinson	Leeds	MAG 14 & Under	3.6	12.900	3		3.7	12.250	6	=	2.9	11.700	8		2.2	11.100	37		3.6	11.900	14		2.5	10.850	17	=	70.700	8	
158	Alexander	Yolshina Cash	Notts	MAG 14 & Under	4.0	12.200	26		4.0	12.450	4	=	3.0	11.600	10	=	2.8	11.100	36		3.7	11.800	16	=	2.8	11.350	6		70.500	9	
150	Alex	Morris	Leeds	MAG 14 & Under	3.8	12.850	4		2.8	11.300	16		3.4	11.400	17		2.4	10.550	56		3.3	12.450	6		2.3	11.150	11	=	69.700	10	
175	T'Khai	Phillips	Europa	MAG 14 & Under	4.2	12.500	15	=	3.5	11.600	12	=	2.9	11.150	21		4.0	12.800	4		3.1	10.900	40		2.7	10.450	26	=	69.400	11	
69	Brodie	Davis	Pipers Vale	MAG 14 & Under	3.9	11.650	35	=	2.8	11.000	22		2.6	10.650	34	=	3.2	12.150	8		3.1	11.950	13		2.6	11.800	3		69.200	12	
75	James	Philip	Marriotts	MAG 14 & Under	4.8	10.550	59	=	3.9	11.250	17		3.9	11.950	7		4.0	11.450	22	=	3.1	12.250	8		2.8	11.250	7	=	68.700	13	
162	Connor	Sullivan	Portsmouth	MAG 14 & Under	3.4	11.700	34		2.3	10.800	25		2.6	11.400	18		2.8	11.450	22	=	2.6	12.000	12		2.4	11.250	7	=	68.600	14	
187	Charlie	Firth	Bury	MAG 14 & Under	3.4	12.600	10	=	3.5	11.750	10		3.2	10.800	28	=	3.2	12.000	10	=	3.1	11.800	16	=	2.2	9.300	46		68.250	15	
157	Brandon	King	Notts	MAG 14 & Under	3.5	12.400	19		2.3	11.200	18		3.3	11.600	10	=	2.4	10.050	63		3.3	12.200	9	=	2.2	10.600	24		68.050	16	
103	Pacey	Foster	Heathrow	MAG 14 & Under	3.8	12.800	5	=	3.2	10.900	24		2.6	11.050	22		3.2	11.750	15	=	3.3	11.250	33	=	2.4	10.150	34		67.900	17	
95	Nile	Oyenekean	Harrow	MAG 14 & Under	4.0	12.100	29	=	2.4	9.600	41	=	2.7	11.200	20		3.2	12.500	7		3.1	11.400	27	=	2.1	10.850	17	=	67.650	18	
185	Joshua	Binns	Bury	MAG 14 & Under	2.9	11.750	33		2.9	11.150	19		3.3	11.450	14	=	3.2	11.950	12	=	2.8	11.350	30		2.3	9.850	38		67.500	19	
184	Trumaine	Brown	City of Birmingham	MAG 14 & Under	3.6	10.950	53	=	3.9	12.450	3		2.7	10.600	41	=	1.6	10.800	49		3.5	11.200	35		2.9	11.150	11	=	67.150	20	
71	Edmund	Seaborne	Pipers Vale	MAG 14 & Under	3.7	12.550	14		3.1	10.350	30	=	2.4	10.800	28	=	2.2	11.350	26	=	3.1	11.600	21		2.4	10.250	32	=	66.900	21	
83	Christian	Amison	Basingstoke	MAG 14 & Under	3.6	11.300	46	=	3.6	12.450	4	=	2.1	10.250	48	=	3.2	11.150	35		2.9	11.500	24	=	2.1	9.850	39		66.500	22	
172	Luke	Marsh	Rugby	MAG 14 & Under	4.0	9.950	65		4.0	12.050	9		3.5	8.850	66		4.0	13.050	2		3.6	11.550	22		3.0	10.900	15	=	66.350	23	
90	Thomas	O'Connor	Woking	MAG 14 & Under	3.0	11.450	41	=	2.4	10.300	33		2.2	10.350	46		1.6	10.850	44	=	3.0	12.100	11		2.7	10.650	23		65.700	24	=
98	Thomas	Coppen	City Of Newcastle	MAG 14 & Under	3.5	12.350	21		2.5	8.900	50		2.2	10.600	41	=	3.2	11.750	15	=	3.4	11.700	19		2.5	10.400	28		65.700	24	=
73	Luca	Hammond	Pipers Vale	MAG 14 & Under	4.0	12.750	7	=	3.3	7.450	57		3.4	11.700	9		2.8	11.750	15	=	2.7	11.450	26		2.3	10.550	25		65.650	26	=
92	vanalexander	Donchev	Woking	MAG 14 & Under	3.4	12.550	13		2.4	9.000	47	=	2.4	9.950	56	=	2.4	11.400	25		3.6	11.850	15		2.6	10.900	15	=	65.650	26	
99	Charlie	Swarbrook	City Of Newcastle	MAG 14 & Under	3.5	12.600	10	=	2.5	9.300	45	=	2.2	10.650	34	=	3.2	12.100	9		2.7	10.450	46		2.1	10.450	26	=	65.550	28	
89	Max	Kendall	Bulmershe	MAG 14 & Under	3.7	12.450	17	=	2.6	9.350	44		2.3	10.650	32	=	2.4	11.450	22	=	2.5	11.150	36		2.2	10.400	29	=	65.450	29	
106	Calum	Honey	Bristol Hawks	MAG 14 & Under	3.6	11.800	32		2.4	9.750	39	=	2.3	10.650	32	=	4.0	12.900	3		2.6	10.550	44		1.7	9.750	41	=	65.400	30	
110	Harry	White	Colchester	MAG 14 & Under	3.6	10.650	58		2.4	11.100	20	=	2.3	10.800	27		2.4	11.150	33	=	3.4	10.400	47	=	2.3	10.700	20		64.800	31	=
155	Joshua	Porter	Woking	MAG 14 & Under	3.4	12.500	15	=	2.9	9.800	38		3.2	11.450	14	=	3.2	11.750	15	=	3.4	12.650	3		2.8	6.650	58		64.800	31	=
153	Elliot	Vernon	Leeds	MAG 14 & Under	3.0	12.150	27	=	2.6	10.950	23		2.3	9.850	58		2.2	10.350	60		3.4	11.500	24	=	2.3	9.900	37		64.700	33	
102	Mounir	Bennadi	Heathrow	MAG 14 & Under	3.4	11.300	46	=	2.7	11.100	20	=	2.2	10.150	50	=	2.8	11.550	20	=	3.1	11.250	33	=	2.1	9.300	45		64.650	34	
101	Trigg	Dudley	Heathrow	MAG 14 & Under	3.6	12.300	22	=	2.4	9.900	36	=	2.1	10.600	37	=	2.2	10.850	44	=	3.2	11.550	23		1.7	8.550	50		63.750	35	
91	Joel	Ireland	Woking	MAG 14 & Under	3.1	10.850	55		2.5	9.900	36	=	3.0	10.800	28	=	1.6	11.150	33	=	2.4	10.400	47	=	2.4	10.350	31		63.450	36	
165	Daniel	Cockx	City Of Manchester	MAG 14 & Under	3.4	12.200	25		2.2	9.300	45	=	2.5	11.000	23	=	2.4	10.600	55		3.0	10.500	45		1.7	9.750	41	=	63.350	37	
100	William	Johnson	City Of Newcastle	MAG 14 & Under	3.5	11.100	52		2.6	10.250	34		2.1	10.600	37	=	2.4	10.950	41	=	2.7	10.250	50		1.7	9.650	44		62.800	38	
97	Tyler	Lane	City Of Newcastle	MAG 14 & Under	3.4	12.100	29	=	2.5	9.000	47	=	2.2	10.250	48	=	3.2	12.000	10	=	2.7	11.350	31		1.6	8.050	54		62.750	39	
166	Jacob	Ryan	City Of Manchester	MAG 14 & Under	3.4	11.550	39		2.3	10.350	30	=	2.6	9.950	56	=	2.4	10.950	41	=	3.1	10.650	43		2.2	9.150	48	=	62.600	40	

2019 English Championships

MAG

Floor	Pommels	Rings	Vault	P-Bars	H-Bar	All Around
						

171	Christian	Mobsby	Rugby	MAG 14 & Under	3.1	11.450	41	=	2.9	10.600	27		2.3	10.500	43		2.2	10.700	52	=	3.4	11.100	38		1.9	8.050	53		62.400	41	
79	Jamie	Lakin	Tolworth	MAG 14 & Under	3.3	10.550	59	=	2.4	10.400	29		2.4	10.750	31		2.2	10.850	44	=	2.9	10.850	41		2.1	8.500	51		61.900	42	
164	Owen	Craig	City Of Manchester	MAG 14 & Under	3.0	11.650	35	=	2.6	9.000	47	=	2.2	9.500	62	=	2.2	10.500	58		2.6	11.400	27	=	1.9	9.800	40		61.850	43	
168	Orestis	Bacon	City Of Manchester	MAG 14 & Under	3.4	10.800	56		2.4	7.700	55		2.5	10.150	50	=	2.2	11.200	30	=	3.0	11.400	27	=	2.1	10.250	32	=	61.500	44	
78	George	Ainley	Tolworth	MAG 14 & Under	3.7	12.450	17	=	2.2	7.900	54		2.1	9.550	59	=	2.8	11.750	15	=	2.3	9.850	54		1.7	9.750	41	=	61.250	45	
104	Freddie	Butchers	Bristol Hawks	MAG 14 & Under	2.9	10.950	53	=	2.4	10.350	30	=	2.1	10.000	55		2.2	9.900	64		2.4	10.350	49		1.7	9.150	48	=	60.700	46	
81	Thomas	Payne	Fromeside	MAG 14 & Under	3.1	11.400	43		2.3	9.450	43		2.1	10.950	25		2.2	11.000	39	=	2.3	10.050	51		1.6	6.750	57		59.600	47	
108	James	Kirk	Earls	MAG 14 & Under	2.9	11.500	40		2.3	4.050	62		2.5	11.000	23	=	2.4	11.350	26	=	2.7	10.850	42		2.4	10.800	19		59.550	48	
163	Loui	Heap	City Of Manchester	MAG 14 & Under	2.9	11.300	46	=	2.4	8.050	53		2.1	9.100	65		2.4	11.300	29		3.0	8.800	59		2.6	10.400	29	=	58.950	49	
74	Finley	Homfray-Cooper	Marriotts	MAG 14 & Under	3.6	11.150	50		2.3	8.100	52		2.5	10.600	37	=	2.4	10.250	61		3.1	8.400	61		2.2	10.150	35	=	58.650	50	
77	Christopher	Chan	Tolworth	MAG 14 & Under	3.0	9.300	66		2.4	9.950	35		2.4	10.900	26		1.6	10.550	57		2.5	7.700	63		1.7	9.200	47		57.600	51	
107	Noah	Ford	Bristol Hawks	MAG 14 & Under	3.1	12.150	27	=	2.4	6.900	58		1.7	10.300	47		2.2	10.150	62		2.6	9.650	55		1.7	7.300	56		56.450	52	
96	Joe-Lewis	Back	Dynamo	MAG 14 & Under	3.4	11.600	38		2.3	6.300	59		2.1	10.050	53	=	2.2	10.450	59		2.9	9.950	53		2.1	8.000	55		56.350	53	
85	Ellis	Down	Basingstoke	MAG 14 & Under	3.4	10.300	63		2.8	9.600	41	=	2.1	10.400	44	=	2.4	11.350	26	=	2.7	11.150	37		1.9	3.450	61		56.250	54	
159	Harry	Norman	Notts	MAG 14 & Under	3.4	10.750	57		1.9	9.750	39	=	2.1	10.050	53	=	1.6	11.050	38		1.7	7.800	62		1.5	5.900	60		55.300	55	
105	Alf	McCullough	Bristol Hawks	MAG 14 & Under	2.7	10.000	64		2.1	5.650	60		1.7	9.300	64		1.6	10.750	50	=	2.5	8.750	60		1.7	8.150	52		52.600	56	
169	Ethan	Handley	City Of Manchester	MAG 14 & Under	2.8	11.100	51		2.3	8.250	51		2.1	10.600	37	=	2.2	10.850	44	=	2.8	9.400	57		0.0	0.000	64	=	50.200	57	
161	Kian	Keogh	Notts	MAG 14 & Under	3.5	11.850	31		1.8	7.500	56		2.0	7.950	67		1.6	11.000	39	=	2.3	9.500	56		0.8	2.350	62		50.150	58	
151	Jonas	Rushworth	Leeds	MAG 14 & Under	0.0	0.000	67	=	3.8	12.750	1		3.9	12.450	2		0.0	0.000	65	=	4.0	12.550	5		3.2	11.050	13		48.800	59	
160	Louis	O'Keefe	Notts	MAG 14 & Under	3.4	11.650	35	=	0.0	0.000	63	=	1.7	9.500	62	=	2.2	10.700	52	=	1.5	4.900	65		1.7	10.150	35	=	46.900	60	
180	Tylar	Sandy	South Essex	MAG 14 & Under	3.5	12.250	24		0.0	0.000	63	=	2.6	11.350	19		0.0	0.000	65	=	2.4	10.950	39		2.3	10.650	21	=	45.200	61	
183	Zion	Aserie	City of Birmingham	MAG 14 & Under	0.0	0.000	67	=	3.6	10.550	28		3.9	12.050	6		0.0	0.000	65	=	3.3	11.300	32		2.4	11.250	7	=	45.150	62	
88	Joseph	Fisher	Hinckley	MAG 14 & Under	3.2	12.300	22	=	0.0	0.000	63	=	2.1	9.550	59	=	2.2	10.950	43		2.3	10.000	52		0.0	0.000	64	=	42.800	63	
86	Wai-Lot	Wan	Hinckley	MAG 14 & Under	3.3	10.350	62		0.0	0.000	63	=	2.1	10.400	44	=	2.2	10.700	52	=	2.3	8.850	58		1.4	1.400	63		41.700	64	
87	Bradley	Sivewright	Hinckley	MAG 14 & Under	3.1	11.200	49		0.0	0.000	63	=	1.7	9.550	59	=	2.2	11.200	30	=	2.3	6.750	64		0.0	0.000	64	=	38.700	65	
76	Harry	Sedgwick	Tolworth	MAG 14 & Under	3.0	10.450	61		0.0	0.000	63	=	2.1	10.150	50	=	1.6	10.750	50	=	0.0	0.000	66	=	1.6	6.000	59		37.350	66	
80	Woody	Melbourne	Tolworth	MAG 14 & Under	2.9	11.350	45		0.0	0.000	63	=	2.1	10.650	34	=	2.2	11.200	30	=	0.0	0.000	66	=	0.0	0.000	64	=	33.200	67	
70	Charlie	Harvey-Lloyd	Pipers Vale	MAG 14 & Under	3.3	11.350	44		2.2	4.700	61		0.0	0.000	68	=	0.0	0.000	65	=	0.0	0.000	66	=	0.0	0.000	64	=	16.050	68	
72	Daniel	Leighton-Scott	Pipers Vale	MAG 14 & Under	0.0	0.000	67	=	3.2	11.600	12	=	0.0	0.000	68	=	0.0	0.000	65	=	0.0	0.000	66	=	0.0	0.000	64	=	11.600	69	

2019 English Championships

No	Name		Club	Comp		AA		
176	Danny	Crouch	South Essex	MAG 14 & Under		75.800		1
154	Michael	Goddard	Leeds	MAG 14 & Under		73.500		2
186	Joseph	Feery	Bury	MAG 14 & Under		73.100		3
182	Winston	Powell	City of Birmingham	MAG 14 & Under		72.100		4
167	Jed	Solomon	City Of Manchester	MAG 14 & Under		71.900		5
156	Scott	Gordon-Menzies	Tolworth	MAG 14 & Under		71.450		6

No	Name		Club	Comp	D	FX		
176	Danny	Crouch	South Essex	MAG 14 & Under	4.80	14.050		1
186	Joseph	Feery	Bury	MAG 14 & Under	3.90	13.150		2
152	Patrick	Watkinson	Leeds	MAG 14 & Under	3.60	12.900		3
150	Alex	Morris	Leeds	MAG 14 & Under	3.80	12.850		4
103	Pacey	Foster	Heathrow	MAG 14 & Under	3.80	12.800		5 =
154	Michael	Goddard	Leeds	MAG 14 & Under	3.50	12.800		5 =

No	Name		Club	Comp	D	PH		
151	Jonas	Rushworth	Leeds	MAG 14 & Under	3.80	12.750		1
167	Jed	Solomon	City Of Manchester	MAG 14 & Under	3.90	12.500		2
184	Trumaine	Brown	City of Birmingham	MAG 14 & Under	3.90	12.450		3 =
158	Alexander	Yolshina Cash	Notts	MAG 14 & Under	4.00	12.450		3 =
83	Christian	Amison	Basingstoke	MAG 14 & Under	3.60	12.450		3 =
186	Joseph	Feery	Bury	MAG 14 & Under	3.30	12.250		6 =
152	Patrick	Watkinson	Leeds	MAG 14 & Under	3.70	12.250		6 =

No	Name		Club	Comp	D	SR		
176	Danny	Crouch	South Essex	MAG 14 & Under	3.60	12.550		1
151	Jonas	Rushworth	Leeds	MAG 14 & Under	3.90	12.450		2
167	Jed	Solomon	City Of Manchester	MAG 14 & Under	3.40	12.350		3
154	Michael	Goddard	Leeds	MAG 14 & Under	3.60	12.300		4
156	Scott	Gordon-Menzies	Tolworth	MAG 14 & Under	3.30	12.100		5
183	Zion	Aserie	City of Birmingham	MAG 14 & Under	3.90	12.050		6


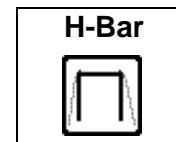
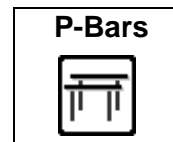
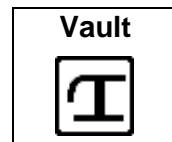
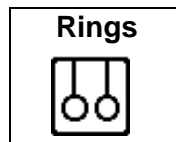
No	Name		Club	Comp	D	VTA		
172	Luke	Marsh	Rugby	MAG 14 & Under	4.00	12.425		1
75	James	Philip	Marriotts	MAG 14 & Under	4.00	12.200		2
156	Scott	Gordon-Menzies	Tolworth	MAG 14 & Under	4.00	11.925		3
69	Brodie	Davis	Pipers Vale	MAG 14 & Under	3.20	11.650		4
99	Charlie	Swarbrook	City Of Newcastle	MAG 14 & Under	3.20	11.575		5
175	T'Khai	Phillips	Europa	MAG 14 & Under	4.00	11.500		6

No	Name		Club	Comp	D	PB		
176	Danny	Crouch	South Essex	MAG 14 & Under	4.00	13.050		1 =
186	Joseph	Feery	Bury	MAG 14 & Under	3.70	13.050		1 =
155	Joshua	Porter	Woking	MAG 14 & Under	3.40	12.650		3
154	Michael	Goddard	Leeds	MAG 14 & Under	3.80	12.600		4
151	Jonas	Rushworth	Leeds	MAG 14 & Under	4.00	12.550		5
150	Alex	Morris	Leeds	MAG 14 & Under	3.30	12.450		6

No	Name		Club	Comp	D	HB		
154	Michael	Goddard	Leeds	MAG 14 & Under	3.20	12.550		1
182	Winston	Powell	City of Birmingham	MAG 14 & Under	3.20	12.150		2
69	Brodie	Davis	Pipers Vale	MAG 14 & Under	2.60	11.800		3
174	Oliver	Condon	Europa	MAG 14 & Under	2.80	11.550		4
156	Scott	Gordon-Menzies	Tolworth	MAG 14 & Under	2.90	11.500		5
158	Alexander	Yolshina Cash	Notts	MAG 14 & Under	2.80	11.350		6

2019 English Championships

MAG



MAG 18 & Under

No	Name		Club	Comp	D	FX			D	PH			D	SR			D	VT1			D	PB			D	HB			AA	
254	Jake	Jarman	Huntingdon Olympic	MAG 18 & Under	6.1	14.533	1		4.9	13.367	2		3.6	12.967	5		5.6	14.767	1		4.9	12.667	4		4.9	12.567	2		80.867	1
252	Adam	Tobin	Falcons	MAG 18 & Under	5.2	13.367	5		5.2	13.733	1		4.4	13.200	2		4.8	13.600	6		4.8	13.467	1		4.4	12.333	3		79.700	2
245	Matthew	Boardman	Notts	MAG 18 & Under	5.2	14.033	2		3.4	11.833	11		4.2	13.100	3		5.2	14.300	2 =		4.2	11.800	16		4.5	12.067	6		77.133	3
247	Raekwon	Baptiste	Notts	MAG 18 & Under	4.4	12.367	16		4.2	12.967	3		4.4	13.667	1		5.2	13.600	7		4.3	12.900	2		3.7	10.900	16		76.400	4
230	Jasper	Smith-Gordon	Woking	MAG 18 & Under	5.2	13.233	7 =		4.4	12.333	6		3.8	12.467	6 =		5.2	14.300	2 =		3.4	12.000	11		2.9	11.033	14 =		75.367	5
227	Caleb	Stephenson	Heathrow	MAG 18 & Under	4.6	13.200	9		3.4	12.033	10		3.8	13.000	4		4.0	12.933	11		3.6	12.367	5 =		4.0	11.800	7		75.333	6 =
256	Luke	Whitehouse	Leeds	MAG 18 & Under	5.0	13.867	3		4.3	12.567	4 =		3.7	12.467	8		4.8	12.600	12		4.1	11.533	19 =		4.3	12.300	4		75.333	6 =
226	Euan	Cox	Pegasus	MAG 18 & Under	5.5	13.767	4		3.0	11.767	12 =		4.2	10.667	19		4.0	12.233	17		4.9	12.800	3		4.5	12.667	1		73.900	8
236	Tom	Killick	Hawth	MAG 18 & Under	4.3	12.500	14		3.0	10.633	18		3.8	12.467	6 =		4.8	13.733	4		4.1	12.233	9		3.4	11.533	9		73.100	9
238	Issa	Soul Kalfon	Basingstoke	MAG 18 & Under	4.7	12.900	11		4.0	9.933	22		3.9	12.000	10		4.0	13.267	9		4.3	12.333	7		4.5	11.400	10 =		71.833	10
241	Henry	Brooker	Bristol Hawks	MAG 18 & Under	4.7	13.100	10		3.5	12.167	8		3.2	10.600	21		4.8	13.467	8		2.9	11.767	17		2.7	10.433	20		71.533	11
224	Samuel	Ghinn	Pegasus	MAG 18 & Under	5.0	12.867	12		4.0	10.567	19		3.8	12.400	9		4.0	12.533	13 =		4.3	10.900	25		3.8	11.033	14 =		70.300	12
228	Colton	Dudley	Heathrow	MAG 18 & Under	4.6	13.267	6		3.7	12.100	9		3.6	10.633	20		3.2	11.933	21		2.9	11.533	19 =		2.9	10.767	17		70.233	13
255	Jake	Johnson	Leeds	MAG 18 & Under	3.7	11.933	20		4.9	12.167	7		3.8	11.267	16		2.8	11.133	25		4.1	11.967	12		3.2	11.600	8		70.067	14
232	Thomas	Jones	Rugby	MAG 18 & Under	4.8	12.467	15		4.1	11.600	14		4.0	11.200	17		4.8	13.133	10		4.4	11.300	22		3.7	9.733	23		69.433	15
243	Jack	Helps	Portsmouth	MAG 18 & Under	4.1	12.167	17		4.1	10.833	17		3.1	11.500	14		3.2	12.267	16		3.5	11.833	15		2.8	10.633	18		69.233	16
251	George	Honnor	Falcons	MAG 18 & Under	4.6	11.400	21		3.6	10.333	20		4.1	11.000	18		4.0	11.733	23		3.1	11.500	21		2.9	11.400	10 =		67.367	17
239	Luke	Morrison	Pipers Vale	MAG 18 & Under	4.3	12.800	13		3.0	9.000	23		3.5	9.567	23		4.0	12.167	18		3.3	12.300	8		2.3	10.533	19		66.367	18
229	Harvey	Williams	Heathrow	MAG 18 & Under	4.1	10.233	25		2.9	10.233	21		3.0	11.433	15		2.4	10.933	26		3.2	12.033	10		2.2	10.367	21		65.233	19
231	James	Miller	Woking	MAG 18 & Under	4.1	11.367	22		4.3	10.967	16		3.2	10.467	22		4.0	12.533	13 =		3.1	11.133	23 =		2.2	7.733	25		64.200	20
237	Sebastian	Herbert	Basingstoke	MAG 18 & Under	4.3	10.100	26		2.7	8.233	24		3.8	11.600	12		2.8	12.067	20		3.7	11.867	14		2.4	9.800	22		63.667	21
234	Dinesh	an Raymund Jayad	Park Wrekin	MAG 18 & Under	3.8	10.733	24		1.9	5.633	25		2.0	9.267	24		2.8	11.400	24		2.3	11.600	18		1.9	9.700	24		58.333	22
242	Mitchell	Henshaw	Hinckley	MAG 18 & Under	3.7	11.133	23		3.2	11.267	15		2.5	5.767	25		3.2	12.367	15		2.9	12.367	5 =		2.2	4.967	26		57.867	23
250	Douglas	Turnbull	South Essex	MAG 18 & Under	0.0	0.000	28 =		4.5	12.567	4 =		2.8	11.700	11		0.0	0.000	27 =		3.7	11.133	23 =		4.1	12.267	5		47.667	24
249	Harrison	Langridge	South Essex	MAG 18 & Under	3.8	9.733	27		0.0	0.000	26 =		2.9	11.500	13		2.8	11.900	22		2.6	11.900	13		0.0	0.000	27 =		45.033	25
248	Joshua	Underwood	South Essex	MAG 18 & Under	4.7	12.133	18		0.0	0.000	26 =		0.0	0.000	26 =		4.0	12.133	19		0.0	0.000	26 =		3.7	11.167	12		35.433	26
253	Korben	Fellows	City of Birmingham	MAG 18 & Under	3.8	12.067	19		4.6	11.767	12 =		0.0	0.000	26 =		0.0	0.000	27 =		0.0	0.000	26 =		4.3	11.133	13		34.967	27
235	Harry	Harrod	Hawth	MAG 18 & Under	4.6	13.233	7 =		0.0	0.000	26 =		0.0	0.000	26 =		4.8	13.667	5		0.0	0.000	26 =		0.0	0.000	27 =		26.900	28

2019 English Championships

No	Name		Club	Comp		AA		
254	Jake	Jarman	Huntingdon Olympic	MAG 18 & Under		80.867	1	
252	Adam	Tobin	Falcons	MAG 18 & Under		79.700	2	
245	Matthew	Boardman	Notts	MAG 18 & Under		77.133	3	
247	Raekwon	Baptiste	Notts	MAG 18 & Under		76.400	4	
230	Jasper	Smith-Gordon	Woking	MAG 18 & Under		75.367	5	
227	Caleb	Stephenson	Heathrow	MAG 18 & Under		75.333	6	=
256	Luke	Whitehouse	Leeds	MAG 18 & Under		75.333	6	=

No	Name		Club	Comp	D	FX		
254	Jake	Jarman	Huntingdon Olympic	MAG 18 & Under	6.10	14.533	1	
245	Matthew	Boardman	Notts	MAG 18 & Under	5.20	14.033	2	
256	Luke	Whitehouse	Leeds	MAG 18 & Under	5.00	13.867	3	
226	Euan	Cox	Pegasus	MAG 18 & Under	5.50	13.767	4	
252	Adam	Tobin	Falcons	MAG 18 & Under	5.20	13.367	5	
228	Colton	Dudley	Heathrow	MAG 18 & Under	4.60	13.267	6	

No	Name		Club	Comp	D	PH		
252	Adam	Tobin	Falcons	MAG 18 & Under	5.20	13.733	1	
254	Jake	Jarman	Huntingdon Olympic	MAG 18 & Under	4.90	13.367	2	
247	Raekwon	Baptiste	Notts	MAG 18 & Under	4.20	12.967	3	
256	Luke	Whitehouse	Leeds	MAG 18 & Under	4.30	12.567	4	=
250	Douglas	Turnbull	South Essex	MAG 18 & Under	4.50	12.567	4	=
230	Jasper	Smith-Gordon	Woking	MAG 18 & Under	4.40	12.333	6	

No	Name		Club	Comp	D	SR		
247	Raekwon	Baptiste	Notts	MAG 18 & Under	4.40	13.667	1	
252	Adam	Tobin	Falcons	MAG 18 & Under	4.40	13.200	2	
245	Matthew	Boardman	Notts	MAG 18 & Under	4.20	13.100	3	
227	Caleb	Stephenson	Heathrow	MAG 18 & Under	3.80	13.000	4	
254	Jake	Jarman	Huntingdon Olympic	MAG 18 & Under	3.60	12.967	5	
256	Luke	Whitehouse	Leeds	MAG 18 & Under	3.70	12.467	6	=
236	Tom	Killick	Hawth	MAG 18 & Under	3.80	12.467	6	=
230	Jasper	Smith-Gordon	Woking	MAG 18 & Under	3.80	12.467	6	=

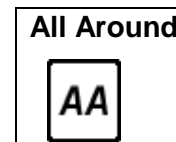
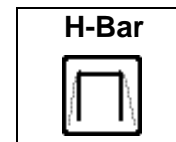
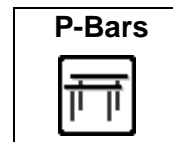
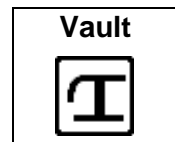
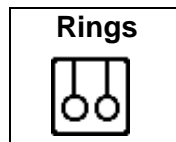
No	Name		Club	Comp	D	VTA		
254	Jake	Jarman	Huntingdon Olympic	MAG 18 & Under	5.60	14.050	1	
235	Harry	Harrod	Hawth	MAG 18 & Under	4.80	13.150	2	
241	Henry	Brooker	Bristol Hawks	MAG 18 & Under	4.80	13.083	3	
247	Raekwon	Baptiste	Notts	MAG 18 & Under	5.20	13.033	4	
226	Euan	Cox	Pegasus	MAG 18 & Under	4.00	12.683	5	
248	Joshua	Underwood	South Essex	MAG 18 & Under	4.00	12.483	6	

No	Name		Club	Comp	D	PB		
252	Adam	Tobin	Falcons	MAG 18 & Under	4.80	13.467	1	
247	Raekwon	Baptiste	Notts	MAG 18 & Under	4.30	12.900	2	
226	Euan	Cox	Pegasus	MAG 18 & Under	4.90	12.800	3	
254	Jake	Jarman	Huntingdon Olympic	MAG 18 & Under	4.90	12.667	4	
227	Caleb	Stephenson	Heathrow	MAG 18 & Under	3.60	12.367	5	=
242	Mitchell	Henshaw	Hinckley	MAG 18 & Under	2.90	12.367	5	=

No	Name		Club	Comp	D	HB		
226	Euan	Cox	Pegasus	MAG 18 & Under	4.50	12.667	1	
254	Jake	Jarman	Huntingdon Olympic	MAG 18 & Under	4.90	12.567	2	
252	Adam	Tobin	Falcons	MAG 18 & Under	4.40	12.333	3	
256	Luke	Whitehouse	Leeds	MAG 18 & Under	4.30	12.300	4	
250	Douglas	Turnbull	South Essex	MAG 18 & Under	4.10	12.267	5	
245	Matthew	Boardman	Notts	MAG 18 & Under	4.50	12.067	6	

2019 English Championships

MAG



MAG Senior

No	Name		Club	Comp	D	FX			D	PH			D	SR			D	VT1			D	PB			D	HB			AA	
306	Joe	Fraser	City of Birmingham	MAG Senior	5.4	14.333	1		5.9	13.667	4		5.5	14.533	1		5.2	13.767	6		5.9	14.633	1		5.4	13.567	1		84.500	1
334	Jamie	Lewis	Woking	MAG Senior	5.6	13.867	5	=	6.4	14.833	3		4.6	14.000	2		5.2	14.533	2		4.6	12.633	7		4.5	12.033	6		81.900	2
326	Giarnni	Regini-Moran	Europa	MAG Senior	5.9	14.067	3		5.3	12.333	11		4.2	13.433	6		5.4	14.867	1		5.7	14.433	2		4.8	11.433	10		80.567	3
317	Jay	Thompson	South Essex	MAG Senior	5.7	13.867	5	=	5.2	12.600	9		5.0	13.867	4		4.8	13.967	4		5.6	13.233	3		5.0	12.400	4		79.933	4
322	Sam	Oldham	Notts	MAG Senior	5.5	13.500	8		4.8	13.500	6		4.9	13.900	3		3.2	12.000	18		5.7	12.833	3		5.3	12.433	3		78.167	5
333	Timothy	McCarthy	Woking	MAG Senior	4.0	13.067	11		4.4	13.200	7		3.6	12.567	12		4.0	12.767	12		3.9	12.433	8		3.8	11.933	7		75.967	6
327	Ryan	Owen	Falcons	MAG Senior	5.3	13.633	7		3.4	10.700	17		4.5	11.567	16		5.2	13.800	5		4.5	12.933	5		4.6	12.067	5		74.700	7 =
325	Bradley	Nuttall	Manchester Academy	MAG Senior	3.6	11.833	16		5.0	13.667	5		4.0	12.633	10 =		4.0	13.067	9		3.8	11.600	12		3.9	11.900	8		74.700	7 =
307	Donell	Osbourne	City of Birmingham	MAG Senior	4.9	13.333	9	=	3.3	9.467	19		4.5	12.333	13		5.2	14.000	3		4.6	11.900	11		4.4	13.033	2		74.067	9
341	Gabriel	Hannah	Loughborough	MAG Senior	5.2	12.767	12		4.6	11.333	13		4.7	13.367	7		3.2	12.467	14		4.7	13.000	4		3.0	10.700	13		73.633	10
330	Michael	O'Neill	Heathrow	MAG Senior	5.4	11.800	17		3.8	12.433	10		3.3	12.100	14		4.0	12.933	10		3.5	12.233	10		3.0	10.900	12		72.400	11
332	Lorenzo	Carrozzo	Woking	MAG Senior	4.5	10.633	19		4.4	13.167	8		4.4	13.100	8		4.8	13.667	7		4.4	12.400	9		3.3	9.300	17		72.267	12
309	Elliott	Cooper	City Of Manchester	MAG Senior	4.4	12.133	14		4.5	10.967	15		5.1	12.633	10 =		4.8	12.367	16		5.5	10.667	17		4.6	10.933	11		69.700	13
319	Isaac	Vango	Notts	MAG Senior	4.8	10.867	18		3.8	11.800	12		3.7	11.167	17		4.0	12.867	11		3.6	11.533	13		2.3	10.467	14		68.700	14
345	Harry	Ross	City Of Newcastle	MAG Senior	4.5	12.600	13		2.9	5.133	20		3.9	12.033	15		5.2	12.633	13		4.5	11.300	14		4.5	8.067	18		61.767	15
339	Maxwell	Robertson	Loughborough	MAG Senior	4.4	9.667	20		2.6	11.133	14		2.1	8.500	18		3.2	11.833	19		3.8	10.867	16		2.1	9.733	15		61.733	16
305	Joshua	Nathan	City of Birmingham	MAG Senior	5.5	14.033	4		6.5	14.867	2		4.5	13.467	5		4.8	12.333	17		0.0	0.000	18 =		0.0	0.000	19 =		54.700	17
310	Owen	Print	Rugby	MAG Senior	0.0	0.000	21 =		4.1	9.667	18		4.8	13.033	9		0.0	0.000	20 =		4.6	11.300	15		3.8	9.433	16		43.433	18
336	Dominic	Bigsby	Pipers Vale	MAG Senior	5.4	13.333	9	=	0.0	0.000	21 =		0.0	0.000	19 =		5.2	13.300	8		0.0	0.000	18 =		3.9	11.600	9		38.233	19
324	Nathan	Comber	Huntingdon Olympic	MAG Senior	4.9	11.900	15		0.0	0.000	21 =		0.0	0.000	19 =		4.0	12.433	15		0.0	0.000	18 =		0.0	0.000	19 =		24.333	20
312	Max	Whitlock MBE	South Essex	MAG Senior	0.0	0.000	21 =		6.9	15.633	1		0.0	0.000	19 =		0.0	0.000	20 =		0.0	0.000	18 =		0.0	0.000	19 =		15.633	21
316	Hayden	Skinner	South Essex	MAG Senior	6.2	14.300	2		0.0	0.000	21 =		0.0	0.000	19 =		0.0	0.000	20 =		0.0	0.000	18 =		0.0	0.000	19 =		14.300	22
343	Miki	Chu	Loughborough	MAG Senior	0.0	0.000	21 =		4.8	10.767	16		0.0	0.000	19 =		0.0	0.000	20 =		0.0	0.000	18 =		0.0	0.000	19 =		10.767	23

2019 English Championships

No	Name		Club	Comp		AA		
306	Joe	Fraser	City of Birmingham	MAG Senior		84.500	1	
334	Jamie	Lewis	Woking	MAG Senior		81.900	2	
326	Giarnni	Regini-Moran	Europa	MAG Senior		80.567	3	
317	Jay	Thompson	South Essex	MAG Senior		79.933	4	
322	Sam	Oldham	Notts	MAG Senior		78.167	5	
333	Timothy	McCarthy	Woking	MAG Senior		75.967	6	

No	Name		Club	Comp	D	FX		
306	Joe	Fraser	City of Birmingham	MAG Senior	5.40	14.333	1	
316	Hayden	Skinner	South Essex	MAG Senior	6.20	14.300	2	
326	Giarnni	Regini-Moran	Europa	MAG Senior	5.90	14.067	3	
305	Joshua	Nathan	City of Birmingham	MAG Senior	5.50	14.033	4	
317	Jay	Thompson	South Essex	MAG Senior	5.70	13.867	5	=
334	Jamie	Lewis	Woking	MAG Senior	5.60	13.867	5	=

No	Name		Club	Comp	D	PH		
312	Max	Whitlock MBE	South Essex	MAG Senior	6.90	15.633	1	
305	Joshua	Nathan	City of Birmingham	MAG Senior	6.50	14.867	2	
334	Jamie	Lewis	Woking	MAG Senior	6.40	14.833	3	
306	Joe	Fraser	City of Birmingham	MAG Senior	5.90	13.667	4	=
325	Bradley	Nuttall	Manchester Academy	MAG Senior	5.00	13.667	4	=
322	Sam	Oldham	Notts	MAG Senior	4.80	13.500	6	

No	Name		Club	Comp	D	SR		
306	Joe	Fraser	City of Birmingham	MAG Senior	5.50	14.533	1	
334	Jamie	Lewis	Woking	MAG Senior	4.60	14.000	2	
322	Sam	Oldham	Notts	MAG Senior	4.90	13.900	3	
317	Jay	Thompson	South Essex	MAG Senior	5.00	13.867	4	
305	Joshua	Nathan	City of Birmingham	MAG Senior	4.50	13.467	5	
326	Giarnni	Regini-Moran	Europa	MAG Senior	4.20	13.433	6	

No	Name		Club	Comp	D	VTA		
326	Giarnni	Regini-Moran	Europa	MAG Senior	5.40	14.450	1	
327	Ryan	Owen	Falcons	MAG Senior	5.20	13.750	2	
336	Dominic	Bigsby	Pipers Vale	MAG Senior	5.20	13.267	3	
345	Harry	Ross	City Of Newcastle	MAG Senior	5.20	12.467	4	
324	Nathan	Comber	Huntingdon Olympic	MAG Senior	4.00	12.117	5	
334	Jamie	Lewis	Woking	MAG Senior	5.20	7.267	6	

No	Name		Club	Comp	D	PB		
306	Joe	Fraser	City of Birmingham	MAG Senior	5.90	14.633	1	
326	Giarnni	Regini-Moran	Europa	MAG Senior	5.70	14.433	2	
317	Jay	Thompson	South Essex	MAG Senior	5.60	13.233	3	
341	Gabriel	Hannah	Loughborough	MAG Senior	4.70	13.000	4	
327	Ryan	Owen	Falcons	MAG Senior	4.50	12.933	5	
322	Sam	Oldham	Notts	MAG Senior	5.70	12.833	6	

No	Name		Club	Comp	D	HB		
306	Joe	Fraser	City of Birmingham	MAG Senior	5.40	13.567	1	
307	Donell	Osbourne	City of Birmingham	MAG Senior	4.40	13.033	2	
322	Sam	Oldham	Notts	MAG Senior	5.30	12.433	3	
317	Jay	Thompson	South Essex	MAG Senior	5.00	12.400	4	
327	Ryan	Owen	Falcons	MAG Senior	4.60	12.067	5	
334	Jamie	Lewis	Woking	MAG Senior	4.50	12.033	6	