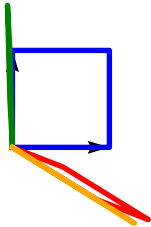
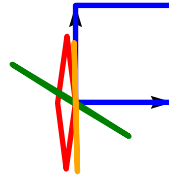


Random Pair 1

Row 1: $A \rightarrow B \rightarrow A$
Det = 0.00, Trace = -0.10

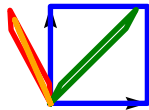


Row 1: $B \rightarrow A \rightarrow B$
Det = -0.00, Trace = -0.73

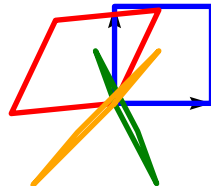


Random Pair 2

Row 2: $A \rightarrow B \rightarrow A$
Det = -0.01, Trace = -0.21

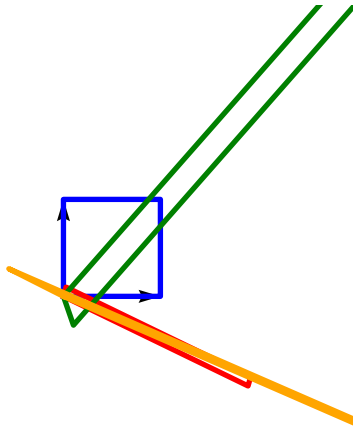


Row 2: $B \rightarrow A \rightarrow B$
Det = -0.07, Trace = -0.30

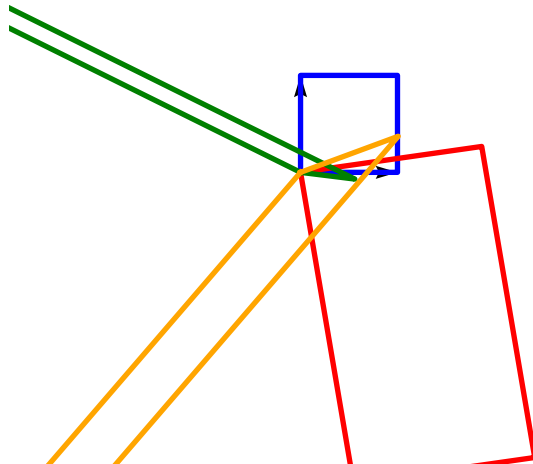


Random Pair 3

Row 3: $A \rightarrow B \rightarrow A$
Det = -0.26, Trace = -3.48

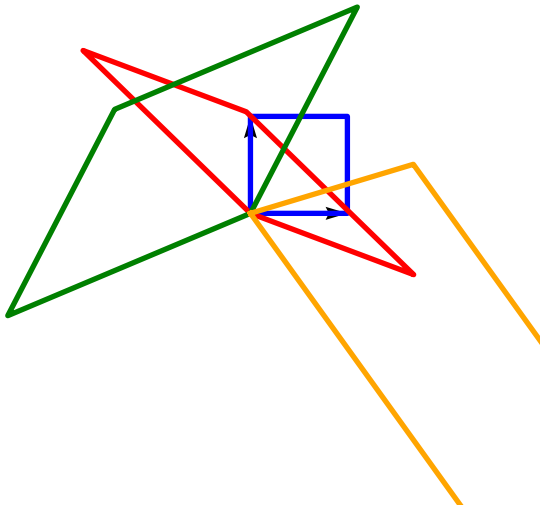


Row 3: $B \rightarrow A \rightarrow B$
Det = -7.77, Trace = -10.30

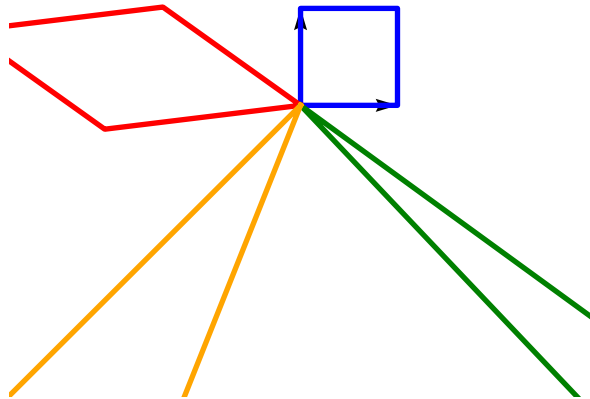


Random Pair 4

Row 4: $A \rightarrow B \rightarrow A$
Det = -7.23, Trace = -1.86

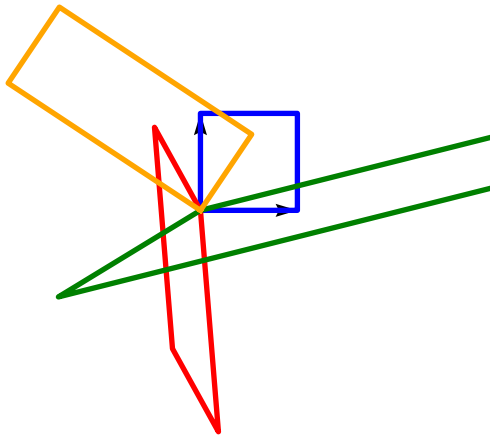


Row 4: $B \rightarrow A \rightarrow B$
Det = -9.98, Trace = -5.70

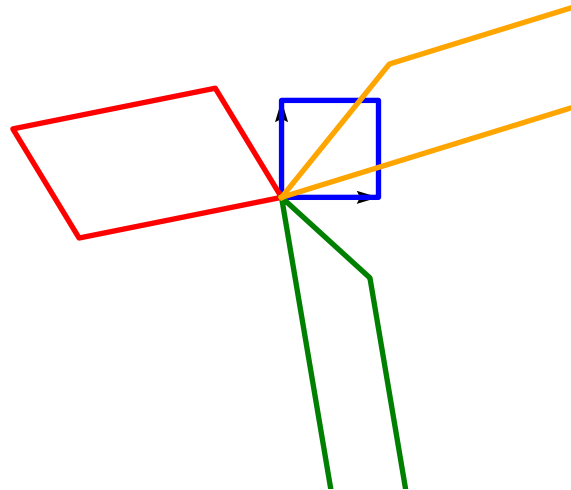


Random Pair 5

Row 5: $A \rightarrow B \rightarrow A$
Det = 2.25, Trace = 1.84

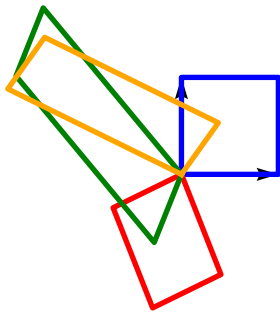


Row 5: $B \rightarrow A \rightarrow B$
Det = 6.42, Trace = 7.60

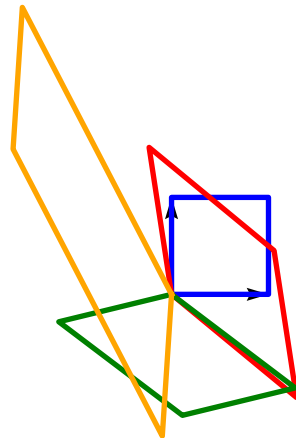


Random Pair 6

Row 6: $A \rightarrow B \rightarrow A$
Det = -1.29, Trace = -1.26

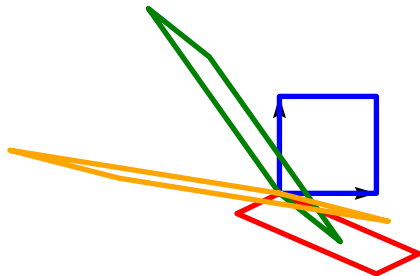


Row 6: $B \rightarrow A \rightarrow B$
Det = -2.53, Trace = 2.86

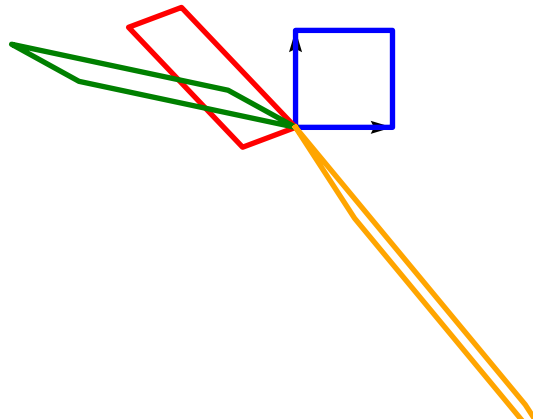


Random Pair 7

Row 7: $A \rightarrow B \rightarrow A$
Det = 0.30, Trace = -3.07

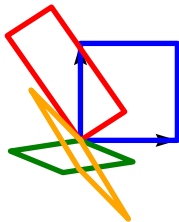


Row 7: $B \rightarrow A \rightarrow B$
Det = -0.48, Trace = 1.43

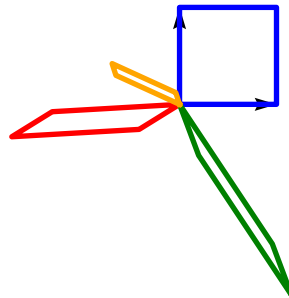


Random Pair 8

Row 8: $A \rightarrow B \rightarrow A$
Det = 0.16, Trace = -1.32

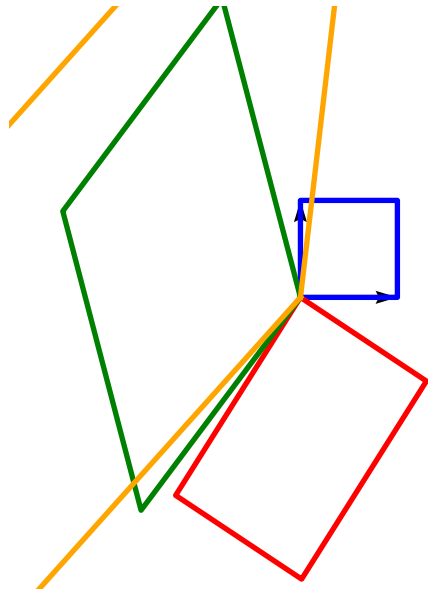


Row 8: $B \rightarrow A \rightarrow B$
Det = -0.07, Trace = -0.54

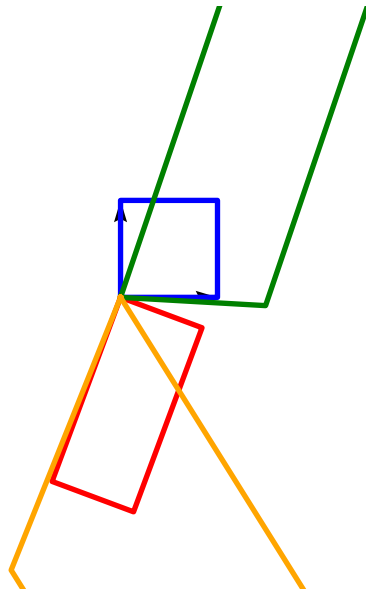


Random Pair 9

Row 9: $A \rightarrow B \rightarrow A$
Det = 25.77, Trace = -4.91

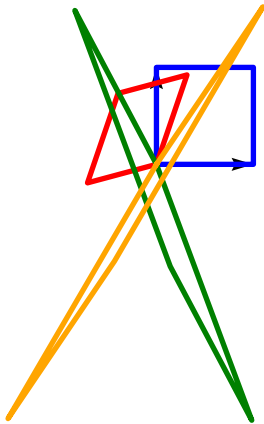


Row 9: $B \rightarrow A \rightarrow B$
Det = -12.44, Trace = -0.12



Random Pair 10

Row 10: $A \rightarrow B \rightarrow A$
Det = -0.39, Trace = -1.52



Row 10: $B \rightarrow A \rightarrow B$
Det = -0.73, Trace = 4.84

