

# Cucumber Report

Jan 12, 2024, 11:18:46 AM

Start : Jan 12, 11:18:06.660 AM

End : Jan 12, 11:18:46.411 AM

Duration : 39.751 s

Features

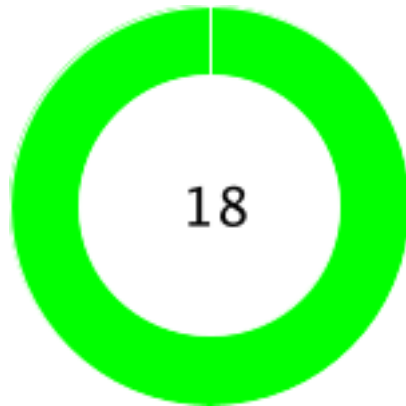
Scenarios

Steps

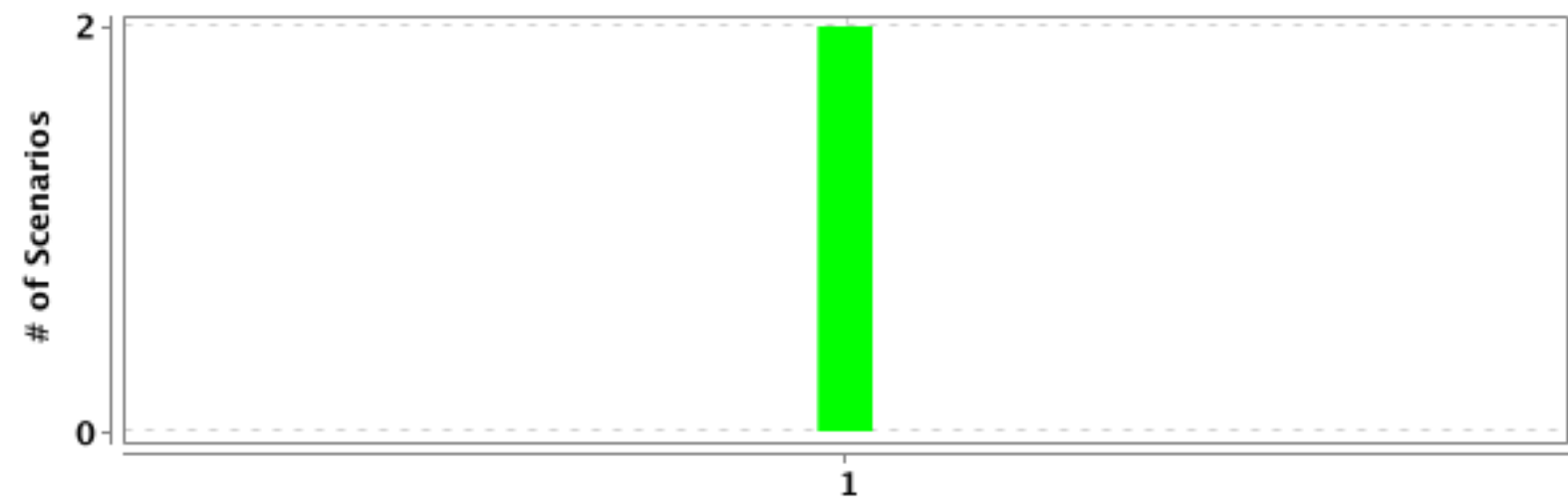
PASSED - 1  
FAILED - 0  
SKIPPED - 0

PASSED - 2  
FAILED - 0  
SKIPPED - 0

PASSED - 18  
FAILED - 0  
SKIPPED - 0



Feature		Scenario				Step			
Name	Duration	T	P	F	S	T	P	F	S
<u>Test DS-Algo Graph data structure page</u>	39.751 s	2	2	0	0	18	18	0	0


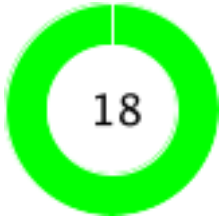


#	Feature Name	T	P	F	S	Duration
1	<u>Test DS-Algo Graph data structure page</u>	2	2	0	0	39.751 s

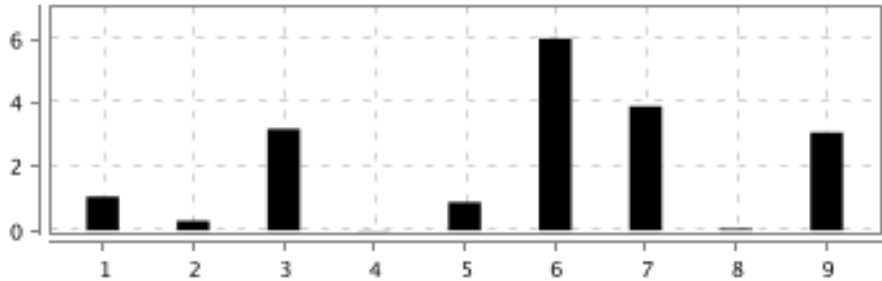



#	Feature Name	Scenario Name	T	P	F	S	Duration
1	<u>Test DS-Algo Graph data structure page</u>	<u>Testing Graph Page</u>	9	9	0	0	20.556 s
2		<u>Testing Graph Page</u>	9	9	0	0	19.185 s

## Test DS-Algo Graph data structure page

<b>PASSED</b>	DURATION - 39.751 s	Scenarios		Steps	
/ 11:18:06.660 AM // 11:18:46.411 AM /		Total - 2		Total - 18	
		Pass - 2		Pass - 18	
		Fail - 0		Fail - 0	
		Skip - 0		Skip - 0	

## Testing Graph Page

<b>PASSED</b>	DURATION - 20.556 s		Steps	
/ 11:18:06.664 AM // 11:18:27.220 AM /			Total - 9	
Test DS-Algo Graph data structure page			Pass - 9	
			Fail - 0	
		Skip - 0		

#	Step / Hook Details	Status	Duration	
1	Given The User has already logged in to the application	PASSED	1.054 s	
	username			password
	winterchamps			Testwinter1!
2	Given The User is in the Graph Page	PASSED	0.297 s	
3	When The User clicks ""Graph"" button	PASSED	3.182 s	
4	Then The User should be redirected to ""Graph"" page	PASSED	0.006 s	
5	And The User clicks "Try Here" button in ""Graph"" page	PASSED	0.888 s	
6	Then The User should be redirected to an Editor page	PASSED	6.019 s	
7	And The User fills the tryEditor from given sheetname ""Graphdata"" and rownumber 0	PASSED	3.888 s	
8	And The User clicks on Run button under Graph Page	PASSED	0.051 s	
9	Then The output should be displayed below the Run button under the Graph Page	PASSED	3.067 s	

## Testing Graph Page

<b>PASSED</b>	DURATION - 19.185 s		<b>Steps</b> Total - 9 Pass - 9 Fail - 0 Skip - 0	
/ 11:18:27.226 AM // 11:18:46.411 AM /				
Test DS-Algo Graph data structure page				

#	Step / Hook Details	Status	Duration
1	Given The User has already logged in to the application	PASSED	0.934 s
	usernamepassword		
	winterchampsTestwinter1!		
2	Given The User is in the Graph Page	PASSED	0.291 s
3	When The User clicks ""Graph Representations"" button	PASSED	0.389 s
4	Then The User should be redirected to ""Graph Representations"" page	PASSED	3.038 s
5	And The User clicks "Try Here" button in ""Graph Representations"" page	PASSED	0.832 s
6	Then The User should be redirected to an Editor page	PASSED	6.023 s
7	And The User fills the tryEditor from given sheetname ""Graphdata"" and rownumber 1	PASSED	3.228 s
8	And The User clicks on Run button under Graph Page	PASSED	0.085 s
9	Then The output should be displayed below the Run button under the Graph Page	PASSED	3.070 s