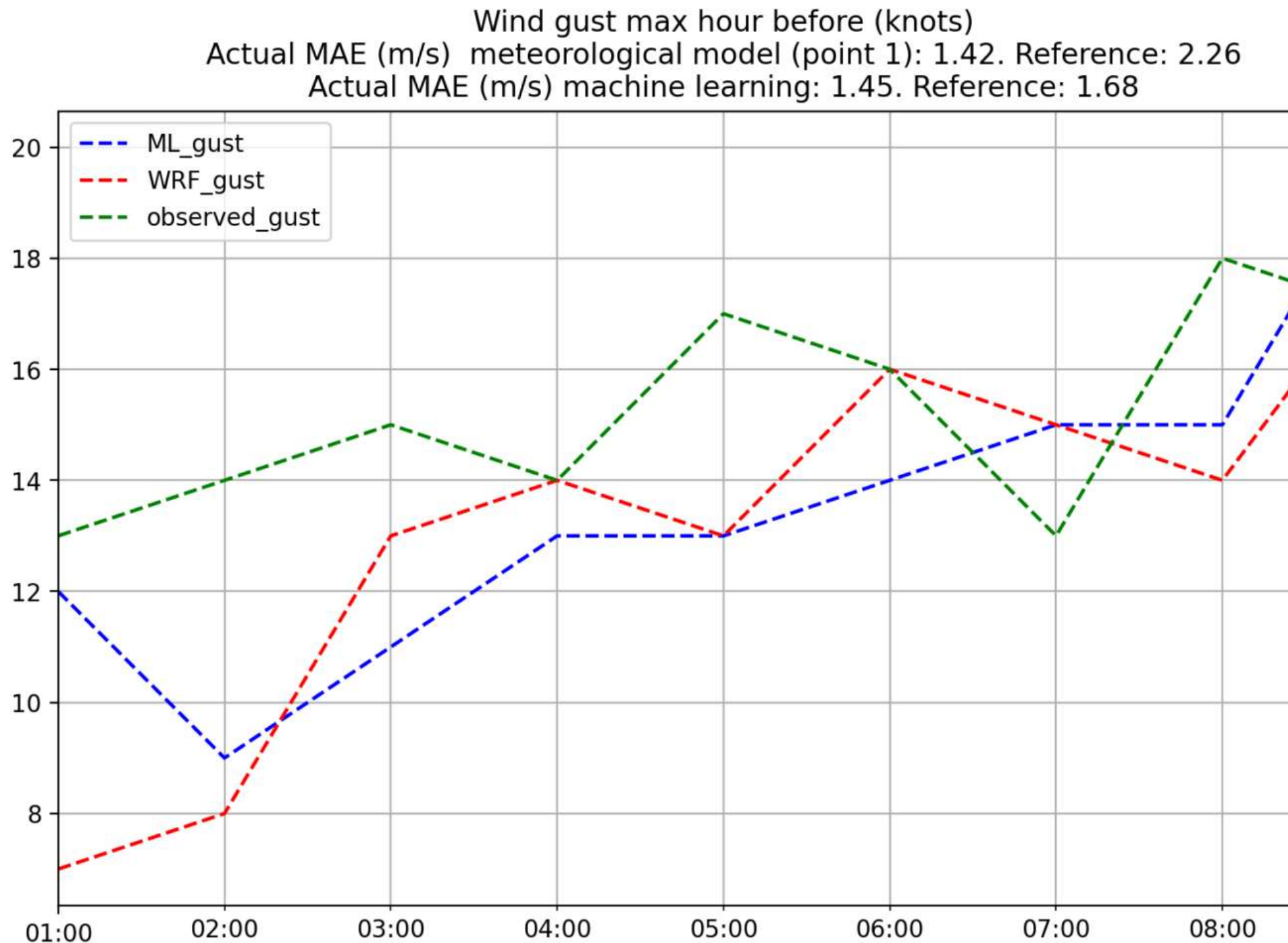
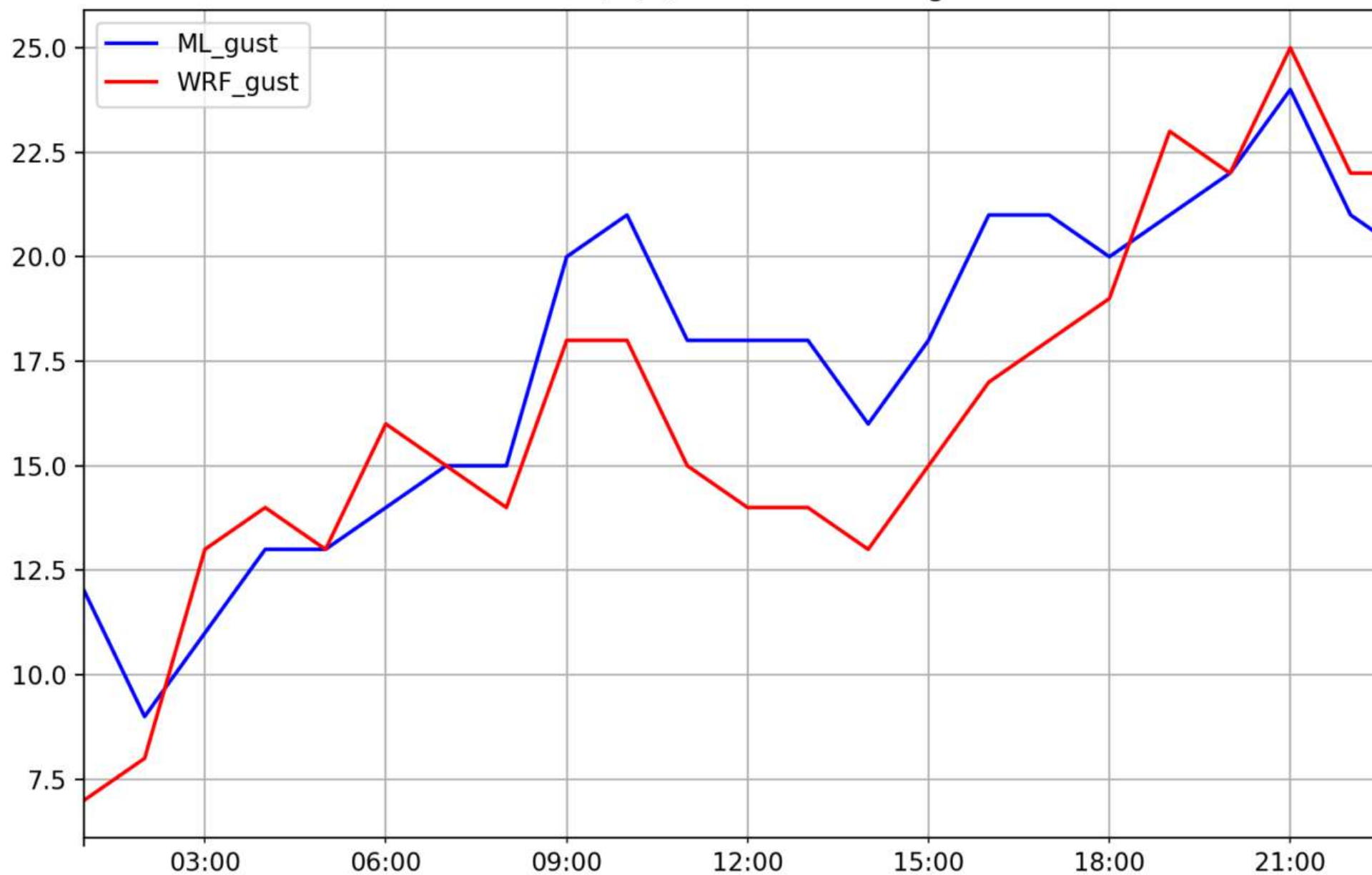


# All times UTC



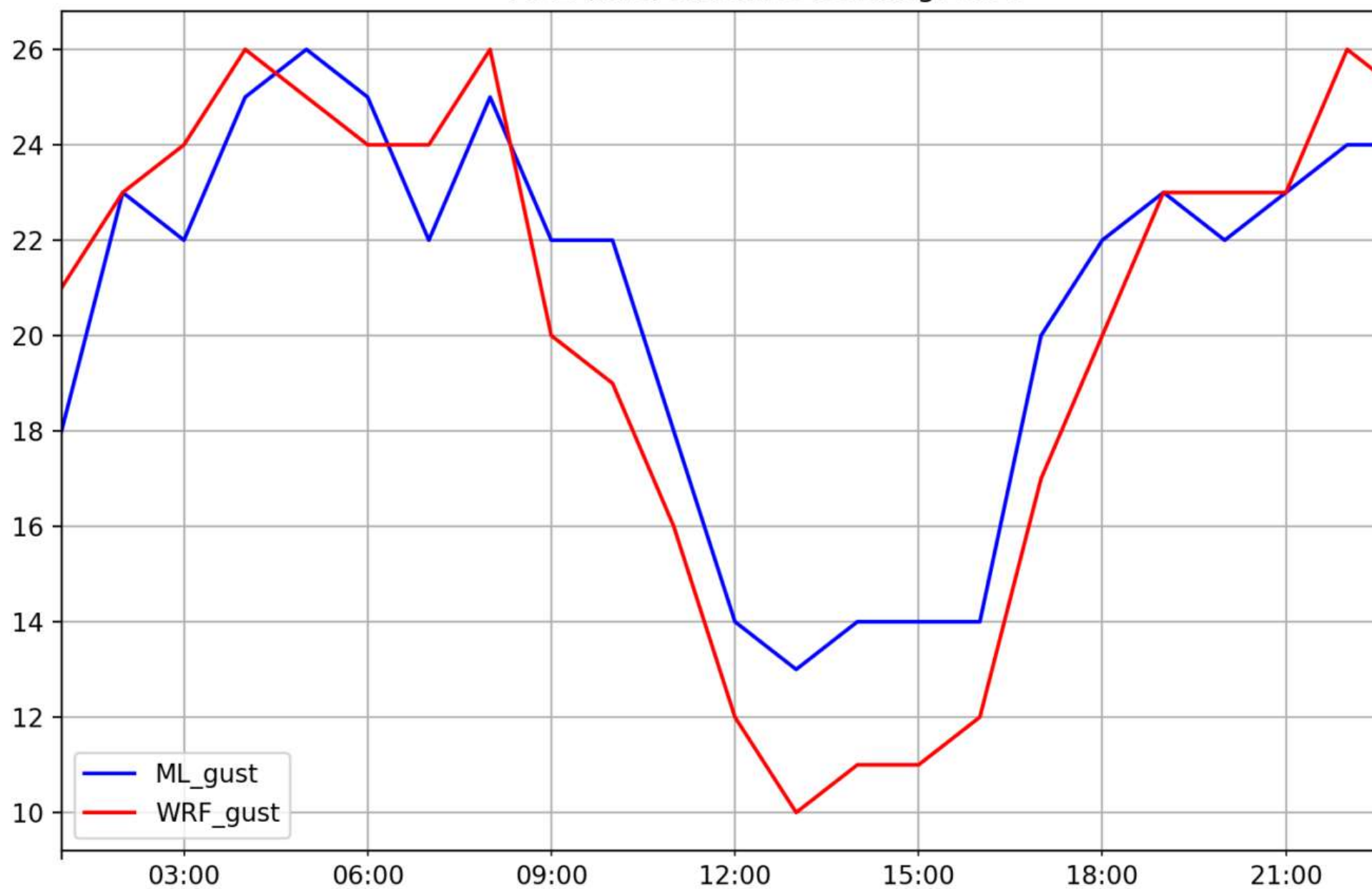


Wind gust max hour before day=0 (knots)  
MAE (m/s) meteorological model (point 1): 2.26  
MAE (m/s) machine learning: 1.68



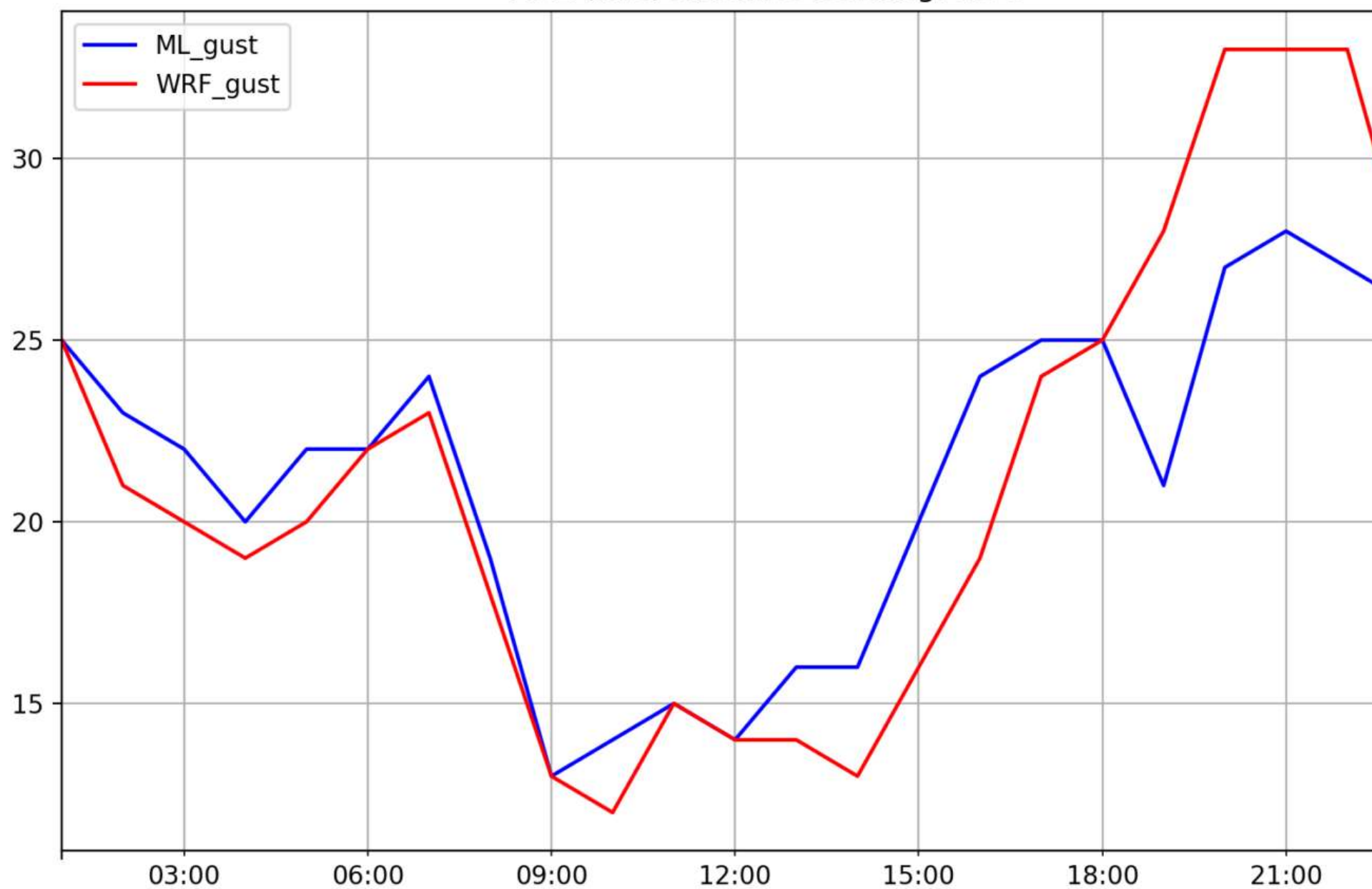
time

Wind gust max hour before day=1 (knots)  
MAE (m/s) meteorological model (point 1): 2.49  
MAE (m/s) machine learning: 1.91



time

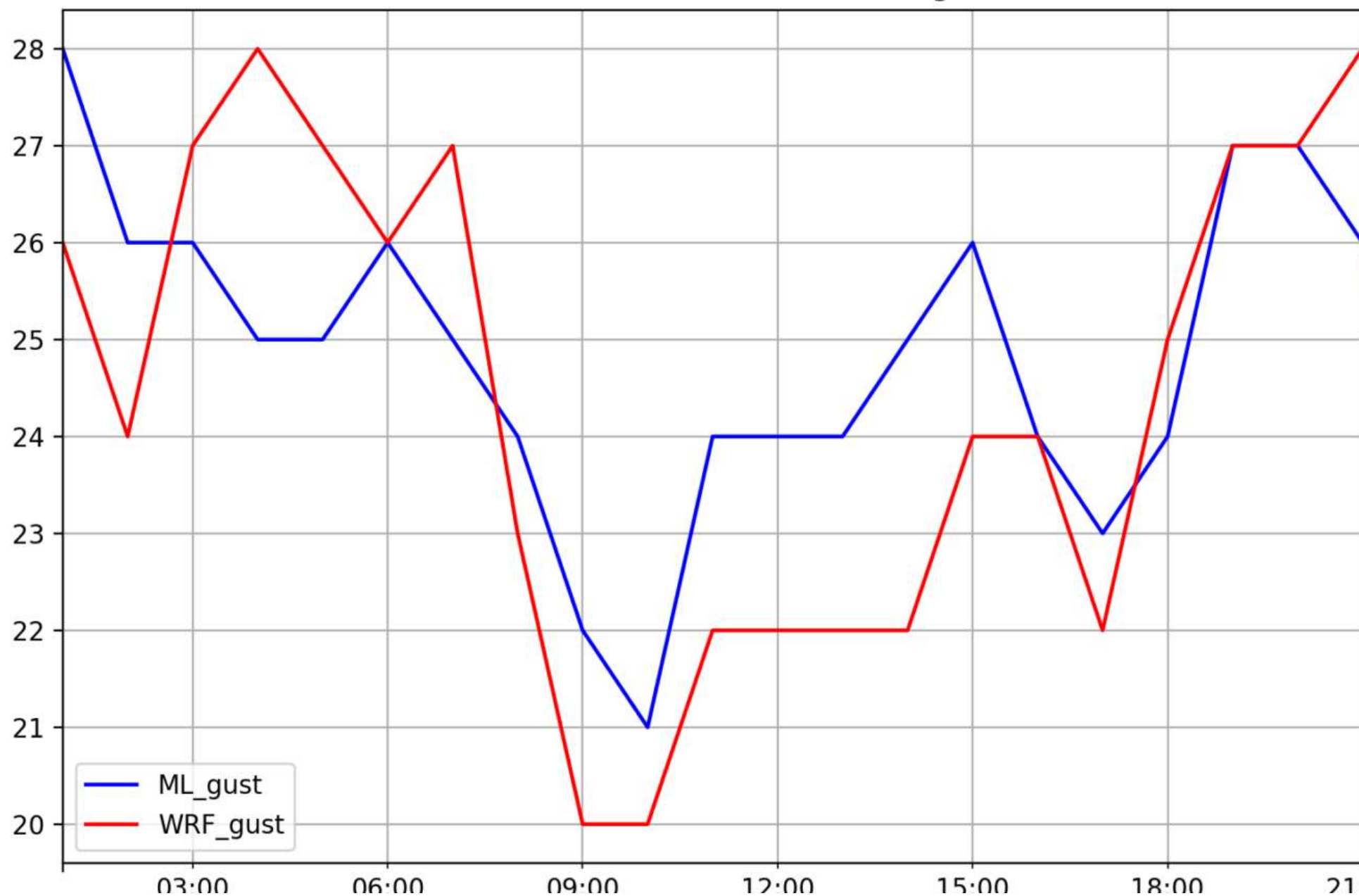
Wind gust max hour before day=2 (knots)  
MAE (m/s) meteorological model (point 1): 2.67  
MAE (m/s) machine learning: 2.03

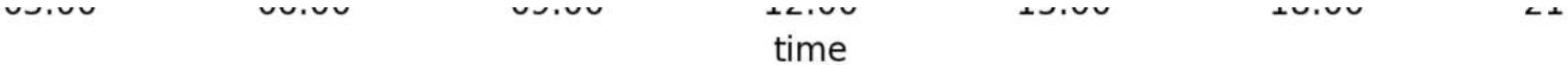


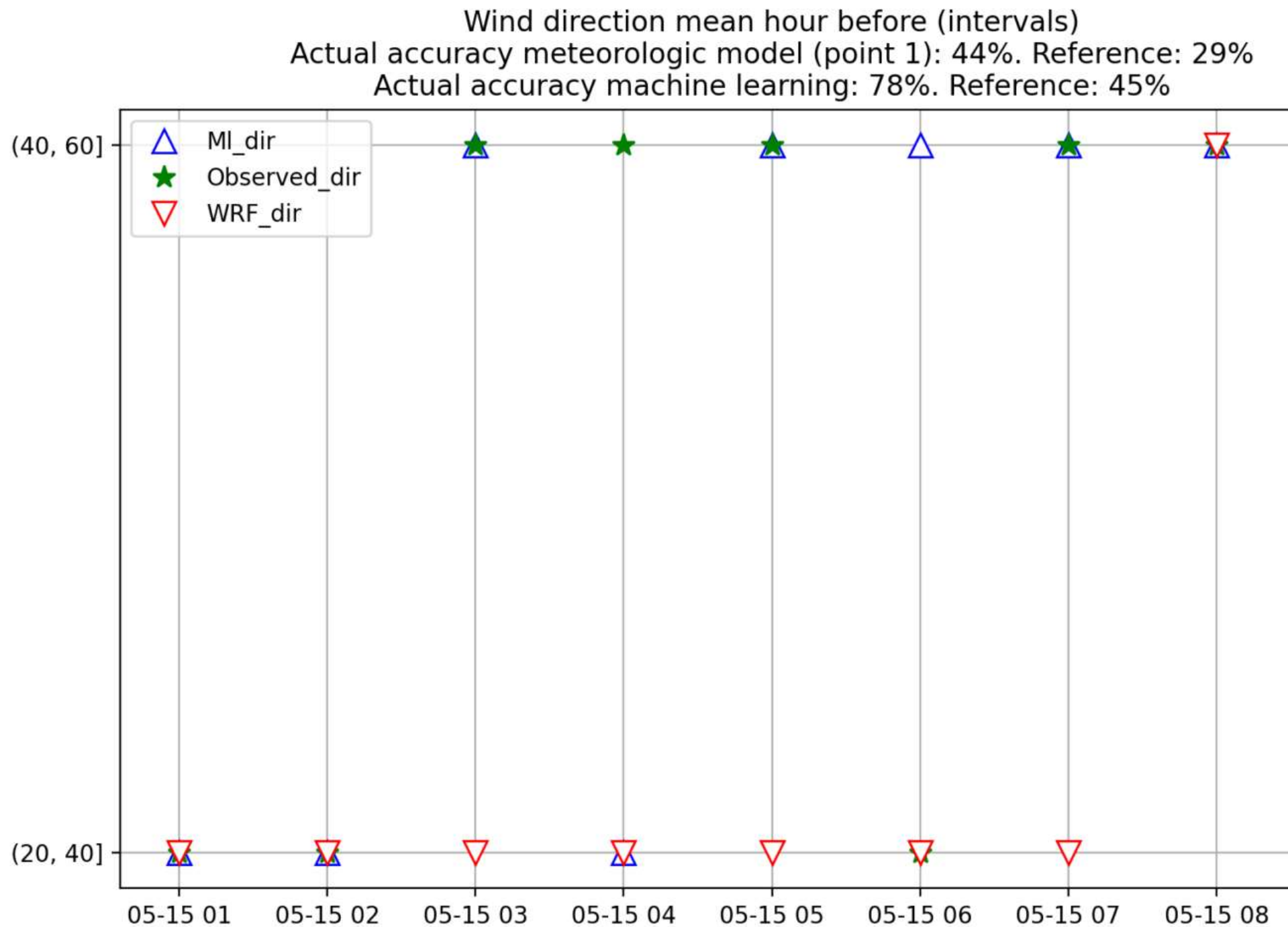


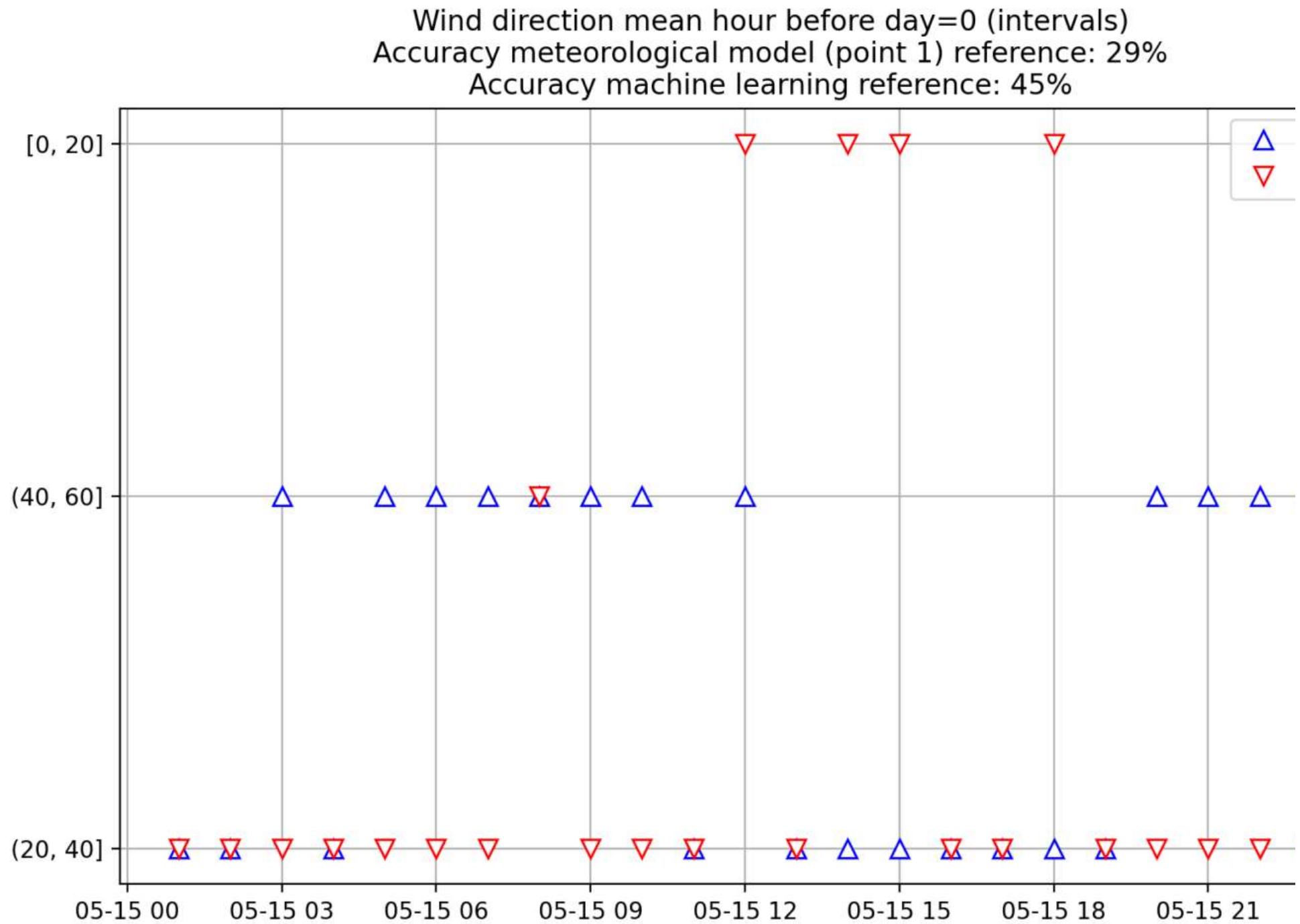
time

Wind gust max hour before day=3 (knots)  
MAE (m/s) meteorological model (point 1): 2.93  
MAE (m/s) machine learning: 2.23



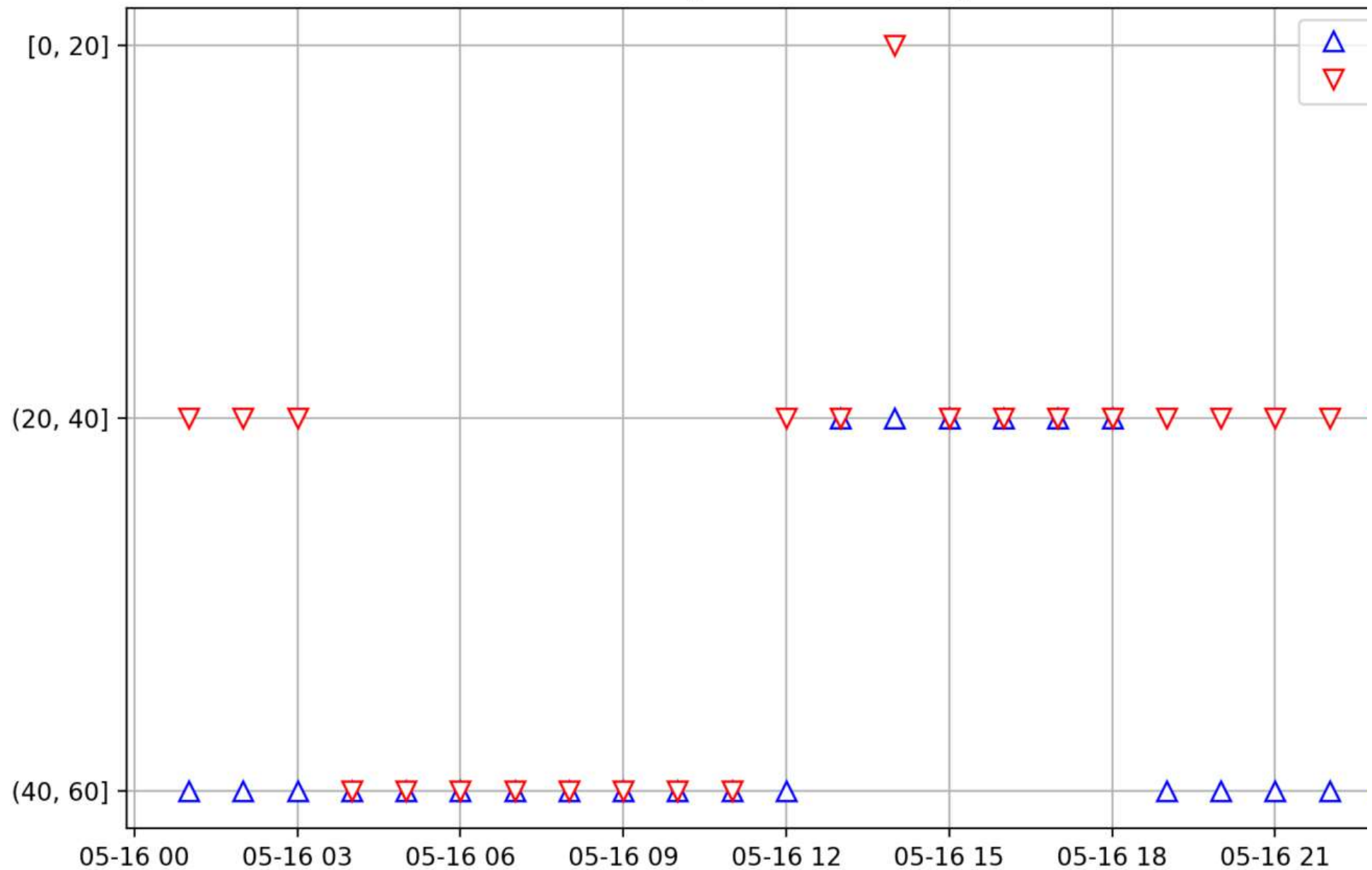




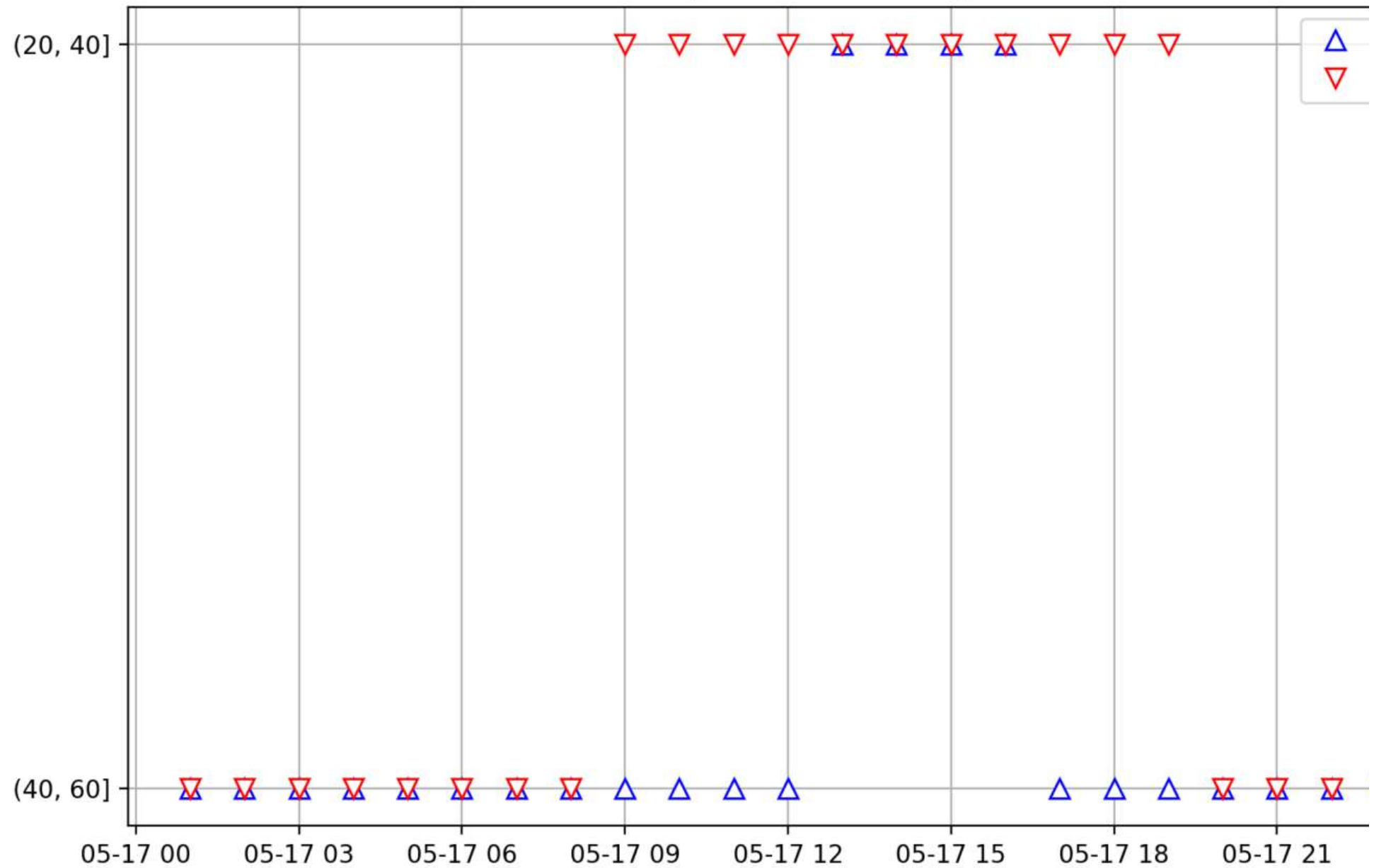




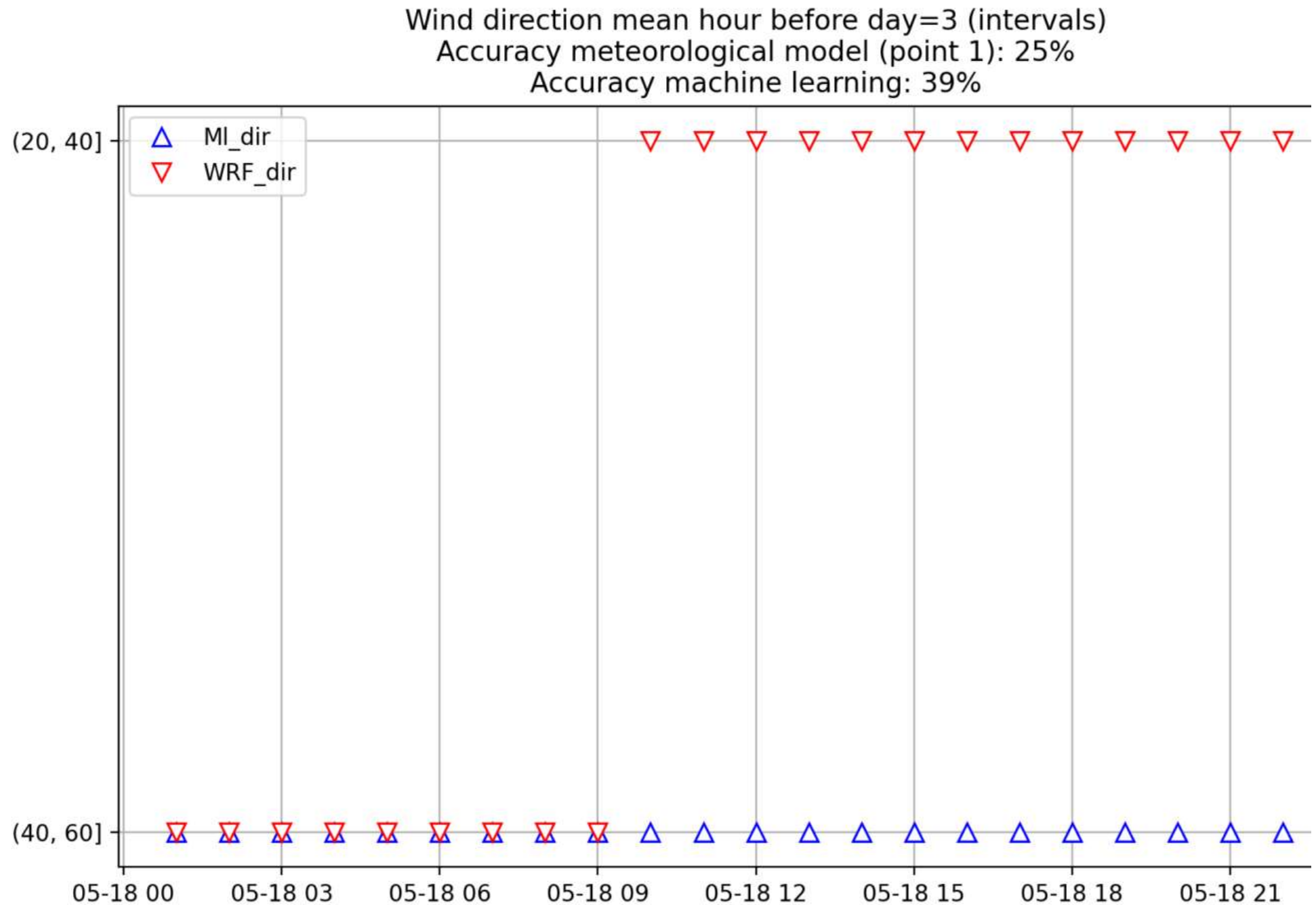
Wind direction mean hour before day=1 (intervals)  
Accuracy meteorological model (point 1): 28%  
Accuracy machine learning: 42%



Wind direction mean hour before day=2 (intervals)  
Accuracy meteorological model (point 1): 26%  
Accuracy machine learning: 40%







## Wind direction probabilities intervals

May 15 01:00 Z	51%	31%	8%	2%
May 15 02:00 Z	42%	29%	11%	7%
May 15 03:00 Z	25%	46%	16%	6%
May 15 04:00 Z	46%	42%	6%	2%
May 15 05:00 Z	36%	50%	6%	2%
May 15 06:00 Z	30%	45%	13%	5%
May 15 07:00 Z	32%	54%	8%	2%
May 15 08:00 Z	17%	69%	10%	1%
May 15 09:00 Z	33%	62%	3%	0%
May 15 10:00 Z	35%	63%	1%	0%
May 15 11:00 Z	51%	46%	1%	0%
May 15 12:00 Z	47%	48%	1%	0%
May 15 13:00 Z	57%	38%	1%	0%
May 15 14:00 Z	58%	36%	1%	0%
May 15 15:00 Z	61%	33%	2%	0%
May 15 16:00 Z	60%	37%	1%	0%
May 15 17:00 Z	67%	29%	2%	0%
May 15 18:00 Z	71%	25%	2%	0%
May 15 19:00 Z	61%	34%	1%	0%
May 15 20:00 Z	27%	71%	1%	0%
May 15 21:00 Z	27%	71%	1%	0%
May 15 22:00 Z	20%	78%	1%	0%
May 15 23:00 Z	27%	71%	1%	0%
May 16 00:00 Z	33%	65%	1%	0%

$(20, 40]$  $(40, 60]$  $(60, 80]$  $(80, 100]$

## Wind direction probabilities intervals

May 16 01:00 Z	40%	58%	1%
May 16 02:00 Z	30%	67%	2%
May 16 03:00 Z	32%	64%	2%
May 16 04:00 Z	17%	78%	3%
May 16 05:00 Z	19%	73%	5%
May 16 06:00 Z	29%	67%	2%
May 16 07:00 Z	27%	69%	1%
May 16 08:00 Z	25%	72%	1%
May 16 09:00 Z	15%	77%	4%
May 16 10:00 Z	15%	74%	4%
May 16 11:00 Z	27%	67%	2%
May 16 12:00 Z	35%	48%	5%
May 16 13:00 Z	58%	24%	3%
May 16 14:00 Z	60%	17%	3%
May 16 15:00 Z	43%	22%	3%
May 16 16:00 Z	53%	14%	4%
May 16 17:00 Z	58%	34%	1%
May 16 18:00 Z	53%	37%	2%
May 16 19:00 Z	43%	50%	1%
May 16 20:00 Z	30%	63%	1%
May 16 21:00 Z	37%	58%	1%
May 16 22:00 Z	44%	51%	1%
May 16 23:00 Z	48%	48%	1%
May 17 00:00 Z	54%	43%	1%



(20, 40]

(40, 60]

(60, 80]

## Wind direction probabilities intervals

May 17 01:00 Z	25%	72%	1%
May 17 02:00 Z	24%	67%	5%
May 17 03:00 Z	23%	65%	8%
May 17 04:00 Z	24%	68%	5%
May 17 05:00 Z	19%	74%	4%
May 17 06:00 Z	25%	69%	4%
May 17 07:00 Z	17%	78%	2%
May 17 08:00 Z	25%	62%	7%
May 17 09:00 Z	30%	60%	4%
May 17 10:00 Z	36%	55%	3%
May 17 11:00 Z	34%	61%	1%
May 17 12:00 Z	38%	55%	1%
May 17 13:00 Z	51%	41%	1%
May 17 14:00 Z	50%	41%	1%
May 17 15:00 Z	60%	33%	1%
May 17 16:00 Z	51%	41%	3%
May 17 17:00 Z	20%	75%	1%
May 17 18:00 Z	41%	55%	1%
May 17 19:00 Z	20%	50%	14%
May 17 20:00 Z	29%	60%	4%
May 17 21:00 Z	4%	90%	2%
May 17 22:00 Z	10%	83%	3%
May 17 23:00 Z	30%	62%	4%
May 18 00:00 Z	28%	65%	4%

$(20, 40]$  $(40, 60]$  $(60, 80]$

## Wind direction probabilities intervals

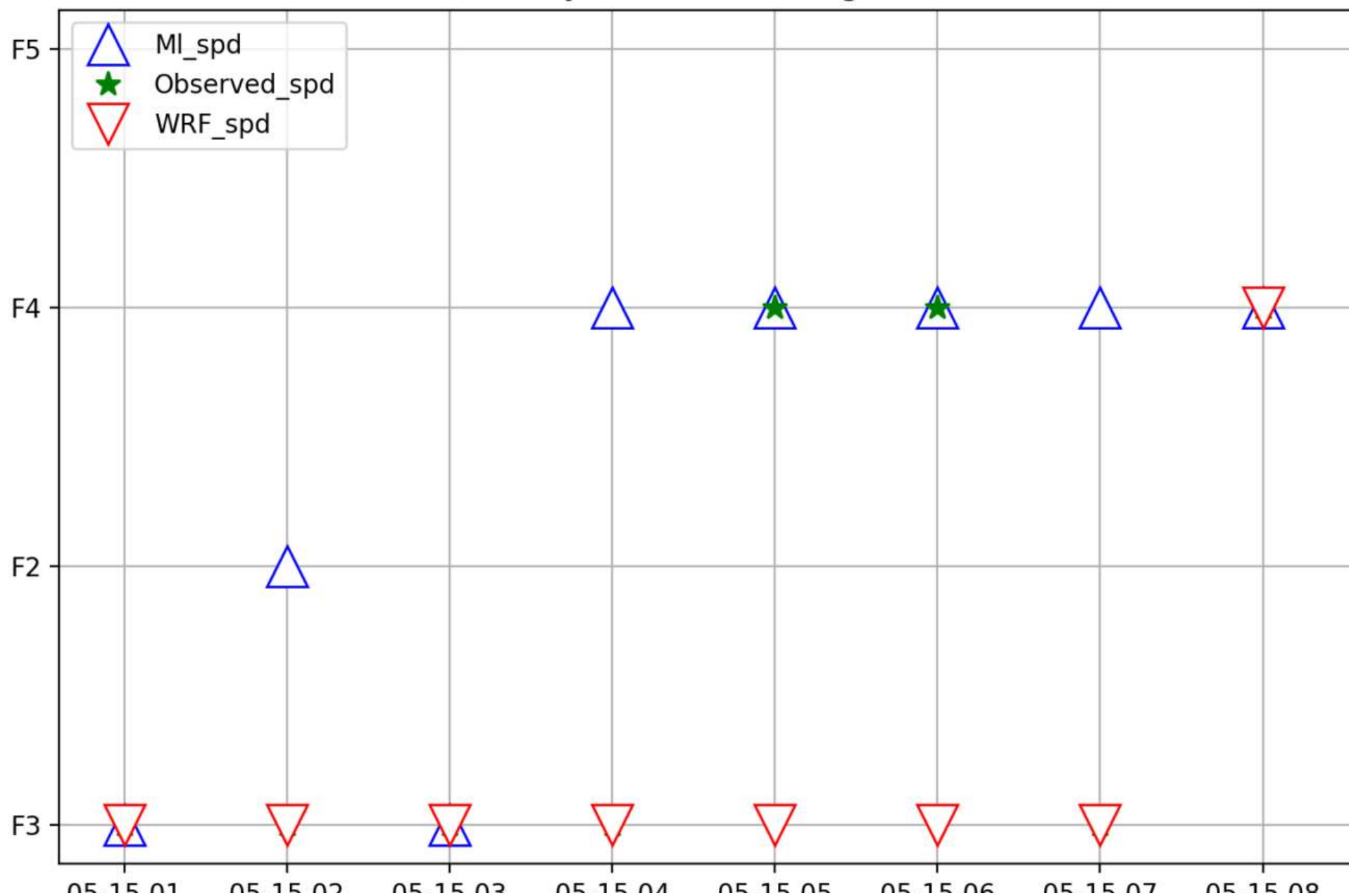
May 18 01:00 Z	21%	73%
May 18 02:00 Z	31%	62%
May 18 03:00 Z	37%	57%
May 18 04:00 Z	21%	73%
May 18 05:00 Z	30%	62%
May 18 06:00 Z	22%	70%
May 18 07:00 Z	32%	60%
May 18 08:00 Z	23%	69%
May 18 09:00 Z	27%	67%
May 18 10:00 Z	20%	75%
May 18 11:00 Z	17%	78%
May 18 12:00 Z	22%	74%
May 18 13:00 Z	17%	79%
May 18 14:00 Z	25%	71%
May 18 15:00 Z	27%	68%
May 18 16:00 Z	26%	69%
May 18 17:00 Z	54%	42%
May 18 18:00 Z	51%	43%
May 18 19:00 Z	45%	50%
May 18 20:00 Z	11%	83%
May 18 21:00 Z	32%	58%
May 18 22:00 Z	44%	42%
May 18 23:00 Z	56%	30%



(20, 40]

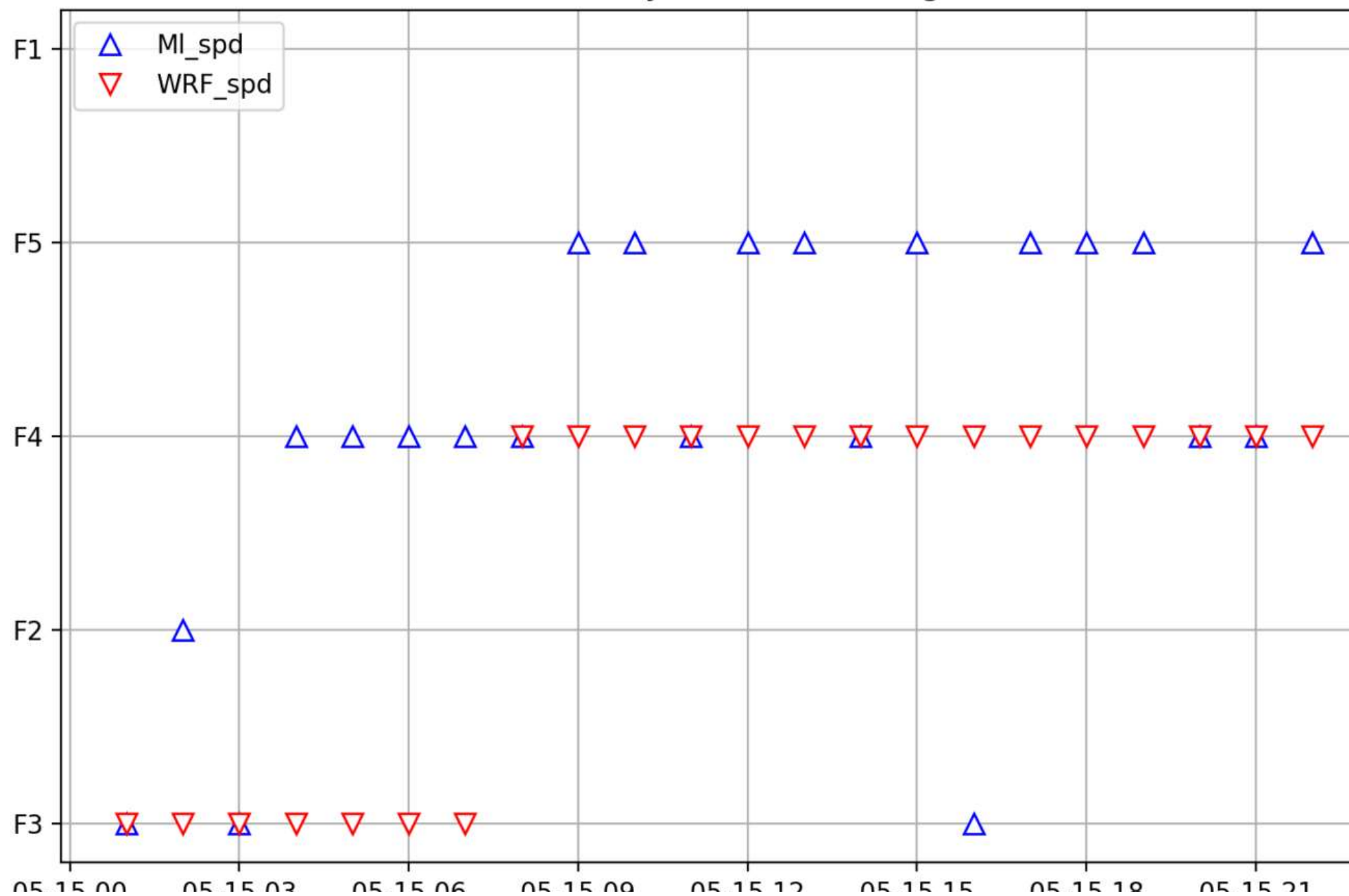
(40, 60]

Wind speed mean hour before (Beaufort)  
Actual accuracy meteorologic model (point 0): 78%. Reference: 36%  
Actual accuracy machine learning: 56%. Reference: 42%



05-15 01      05-15 02      05-15 03      05-15 04      05-15 05      05-15 06      05-15 07      05-15 08

Wind speed mean hour before day=0 (Beaufort)  
Accuracy meteorologic model (point 0): 36%  
Accuracy machine learning: 42%



05-15 00

05-15 05

05-15 08

05-15 09

05-15 12

05-15 15

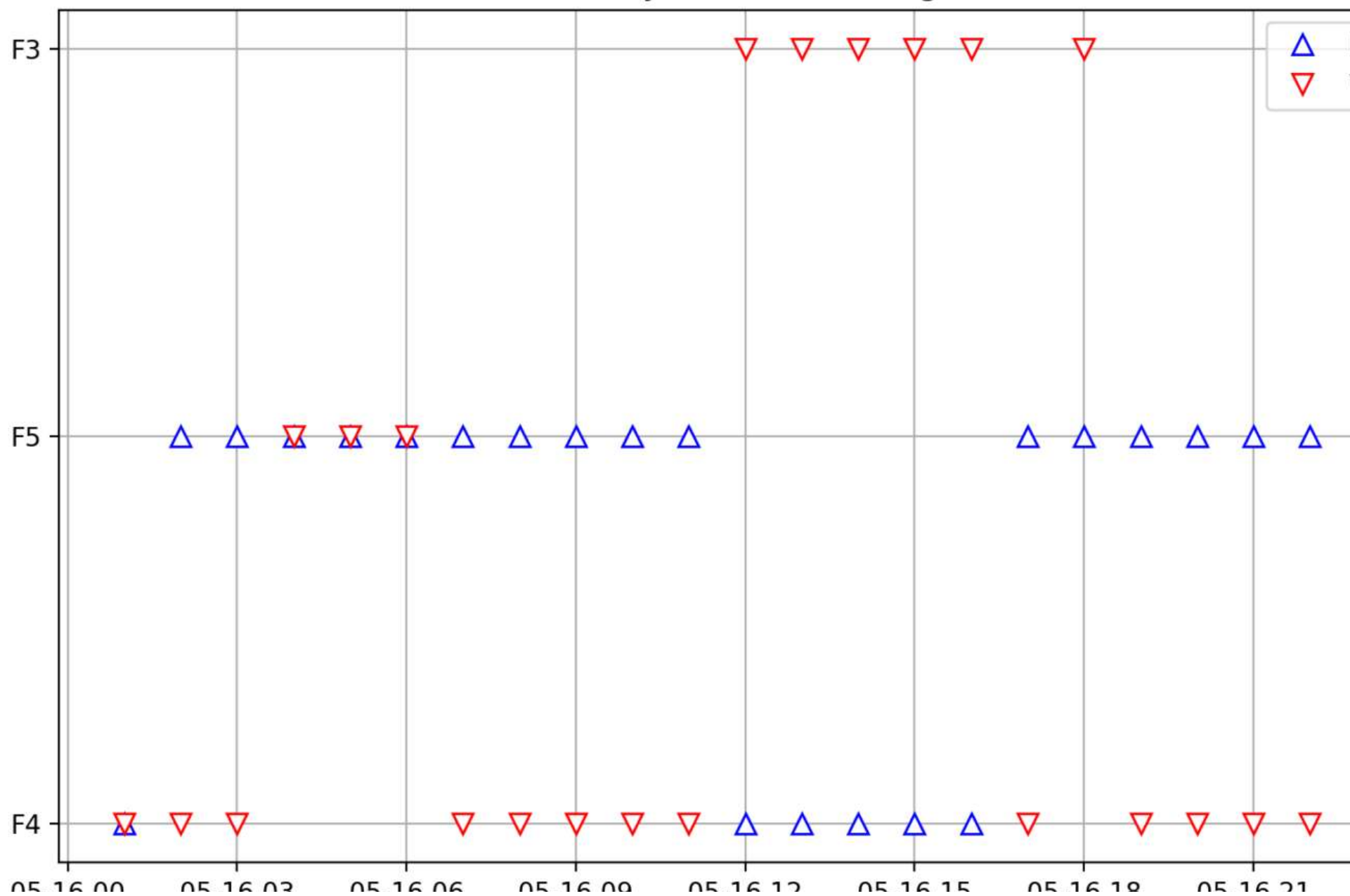
05-15 18

05-15 21

## Wind speed mean hour before day=1 (Beaufort)

Accuracy meteorologic model (point 0): 34%

Accuracy machine learning: 43%



05-10 00

05-10 03

05-10 06

05-10 09

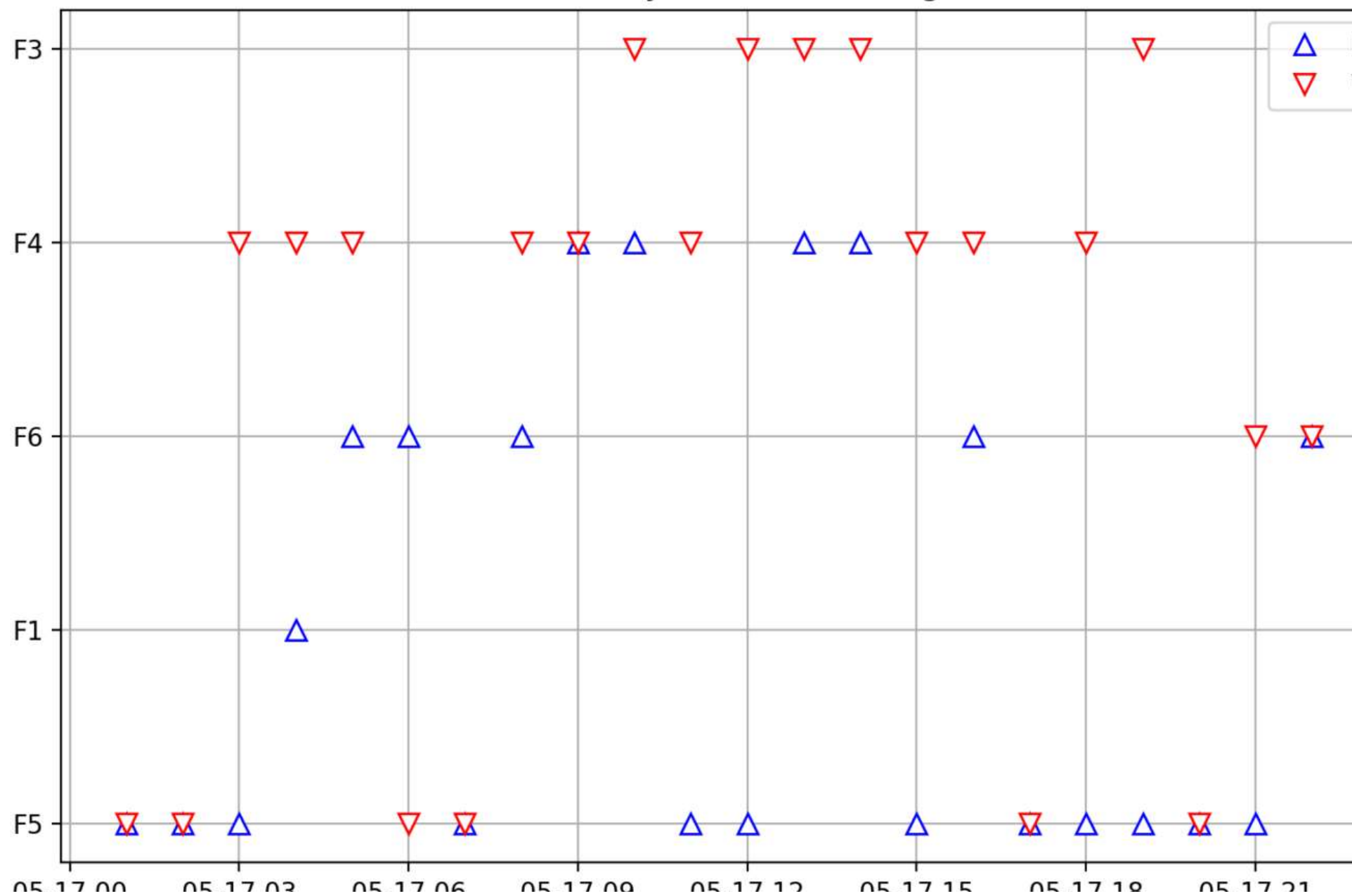
05-10 12

05-10 15

05-10 18

05-10 21

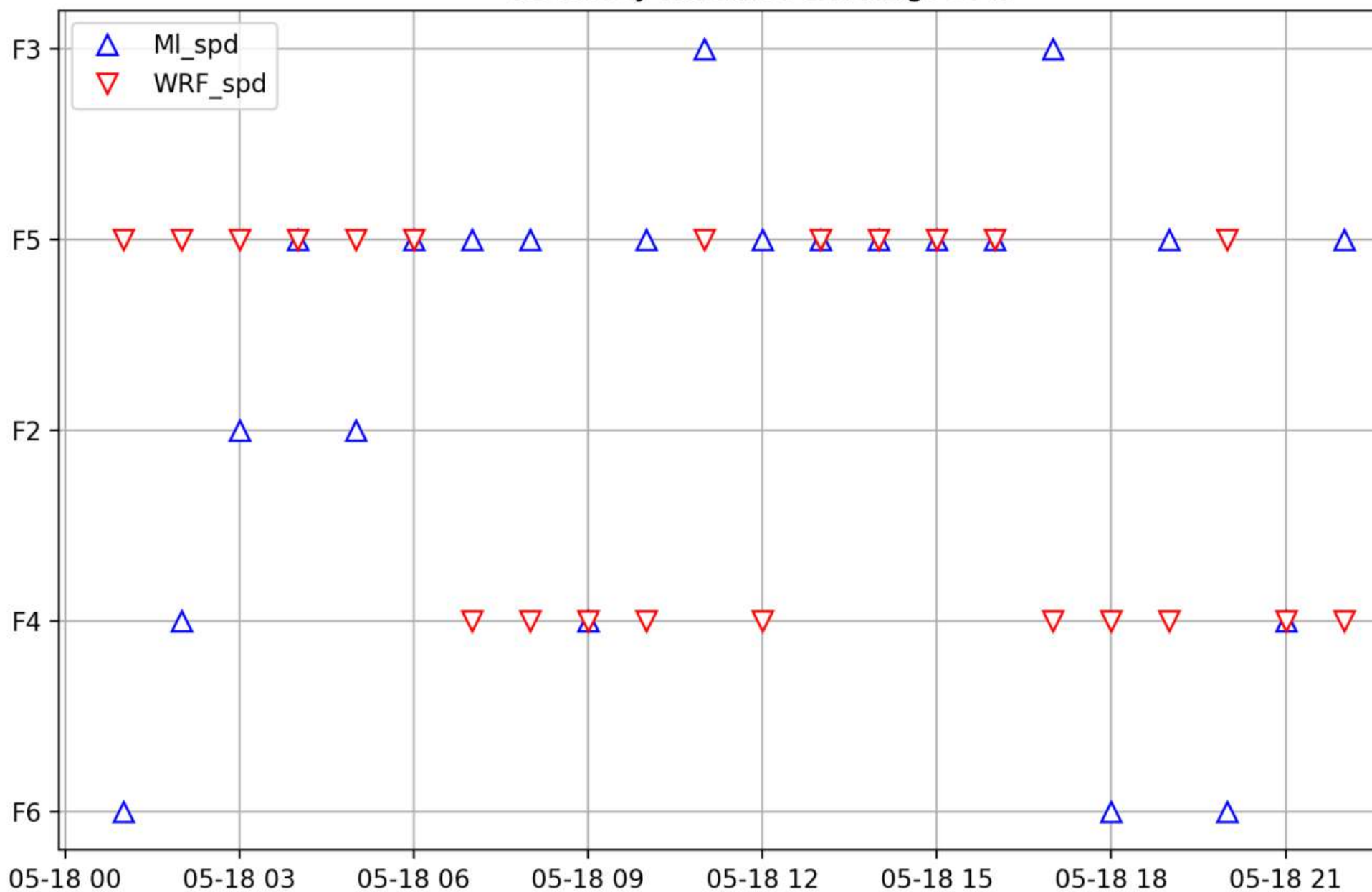
Wind speed mean hour before day=2 (Beaufort)  
Accuracy meteorologic model (point 0): 32%  
Accuracy machine learning: 38%





05-17 00      05-17 03      05-17 06      05-17 09      05-17 12      05-17 15      05-17 18      05-17 21

Wind speed mean hour before day=3 (Beaufort)  
Accuracy meteorologic model (point 0): 31%  
Accuracy machine learning: 36%





## Wind intensity Beaufort probabilities

May 15 01:00 Z	4%	13%	28%	36%	19%	0%	0%	0%	0%
May 15 02:00 Z	4%	20%	35%	34%	7%	0%	0%	0%	0%
May 15 03:00 Z	0%	11%	30%	36%	17%	5%	0%	0%	0%
May 15 04:00 Z	0%	3%	7%	36%	42%	11%	1%	0%	0%
May 15 05:00 Z	0%	5%	11%	34%	39%	11%	0%	0%	0%
May 15 06:00 Z	0%	8%	13%	24%	40%	12%	2%	0%	0%
May 15 07:00 Z	0%	2%	7%	22%	57%	12%	0%	0%	0%
May 15 08:00 Z	0%	2%	11%	27%	38%	22%	0%	0%	0%
May 15 09:00 Z	0%	1%	2%	9%	39%	44%	6%	0%	0%
May 15 10:00 Z	0%	0%	0%	0%	0%	100%	0%	0%	0%
May 15 11:00 Z	0%	0%	0%	0%	100%	0%	0%	0%	0%
May 15 12:00 Z	0%	0%	3%	11%	40%	46%	1%	0%	0%
May 15 13:00 Z	0%	0%	3%	10%	36%	51%	1%	0%	0%
May 15 14:00 Z	0%	0%	2%	10%	65%	22%	0%	0%	0%
May 15 15:00 Z	0%	0%	0%	0%	1%	98%	0%	0%	0%
May 15 16:00 Z	0%	0%	0%	100%	0%	0%	0%	0%	0%
May 15 17:00 Z	0%	0%	0%	2%	15%	63%	19%	0%	0%
May 15 18:00 Z	0%	0%	0%	2%	22%	63%	13%	0%	0%
May 15 19:00 Z	0%	0%	0%	6%	23%	48%	23%	0%	0%
May 15 20:00 Z	0%	0%	0%	0%	100%	0%	0%	0%	0%
May 15 21:00 Z	0%	0%	0%	0%	100%	0%	0%	0%	0%
May 15 22:00 Z	0%	0%	0%	0%	0%	100%	0%	0%	0%
May 15 23:00 Z	0%	0%	0%	3%	26%	52%	18%	0%	0%
May 16 00:00 Z	0%	100%	0%	0%	0%	0%	0%	0%	0%

F0 F1 F2 F3 F4 F5 F6 F7 F8



## Wind intensity Beaufort probabilities

May 16 01:00 Z	1%	4%	39%	38%	18%
May 16 02:00 Z	1%	4%	42%	44%	8%
May 16 03:00 Z	1%	4%	39%	45%	10%
May 16 04:00 Z	1%	4%	26%	55%	13%
May 16 05:00 Z	1%	4%	28%	53%	14%
May 16 06:00 Z	2%	4%	29%	41%	25%
May 16 07:00 Z	2%	5%	41%	42%	9%
May 16 08:00 Z	1%	4%	31%	46%	17%
May 16 09:00 Z	2%	6%	28%	51%	13%
May 16 10:00 Z	2%	7%	25%	54%	11%
May 16 11:00 Z	9%	12%	28%	46%	4%
May 16 12:00 Z	14%	32%	38%	12%	0%
May 16 13:00 Z	19%	27%	43%	7%	0%
May 16 14:00 Z	11%	35%	45%	6%	0%
May 16 15:00 Z	10%	28%	49%	11%	0%
May 16 16:00 Z	9%	26%	42%	21%	0%
May 16 17:00 Z	2%	8%	32%	49%	8%
May 16 18:00 Z	3%	9%	27%	54%	8%
May 16 19:00 Z	3%	8%	35%	43%	9%
May 16 20:00 Z	3%	6%	34%	50%	5%
May 16 21:00 Z	3%	6%	34%	41%	15%
May 16 22:00 Z	1%	4%	29%	56%	9%
May 16 23:00 Z	2%	5%	34%	50%	8%
May 17 00:00 Z	2%	6%	29%	48%	14%

F2

F3

F4

F5

F6



## Wind intensity Beaufort probabilities

May 17 01:00 Z	6%	3%	15%	52%	23%
May 17 02:00 Z	14%	5%	24%	50%	7%
May 17 03:00 Z	14%	7%	16%	49%	9%
May 17 04:00 Z	0%	0%	0%	0%	0%
May 17 05:00 Z	0%	0%	0%	0%	100%
May 17 06:00 Z	0%	0%	0%	0%	100%
May 17 07:00 Z	0%	0%	0%	100%	0%
May 17 08:00 Z	0%	0%	0%	0%	100%
May 17 09:00 Z	13%	20%	39%	25%	0%
May 17 10:00 Z	9%	27%	44%	18%	0%
May 17 11:00 Z	0%	0%	0%	100%	0%
May 17 12:00 Z	5%	13%	37%	44%	0%
May 17 13:00 Z	4%	11%	44%	40%	0%
May 17 14:00 Z	0%	0%	100%	0%	0%
May 17 15:00 Z	0%	0%	0%	100%	0%
May 17 16:00 Z	0%	0%	0%	0%	100%
May 17 17:00 Z	0%	1%	13%	50%	35%
May 17 18:00 Z	0%	2%	18%	51%	29%
May 17 19:00 Z	0%	0%	0%	100%	0%
May 17 20:00 Z	0%	0%	8%	49%	42%
May 17 21:00 Z	1%	1%	14%	79%	5%
May 17 22:00 Z	0%	0%	0%	2%	97%
May 17 23:00 Z	1%	4%	15%	62%	16%
May 18 00:00 Z	0%	0%	0%	98%	2%



F2

F3

F4

F5

F6

## Wind intensity Beaufort probabilities

May 18 01:00 Z	1%	3%	14%	33%	48%
May 18 02:00 Z	3%	7%	17%	48%	24%
May 18 03:00 Z	2%	5%	13%	38%	42%
May 18 04:00 Z	1%	3%	12%	31%	51%
May 18 05:00 Z	2%	4%	11%	30%	52%
May 18 06:00 Z	3%	7%	17%	44%	27%
May 18 07:00 Z	2%	5%	13%	37%	42%
May 18 08:00 Z	3%	8%	23%	49%	16%
May 18 09:00 Z	3%	8%	23%	52%	13%
May 18 10:00 Z	2%	6%	21%	54%	16%
May 18 11:00 Z	2%	7%	19%	60%	12%
May 18 12:00 Z	1%	5%	16%	49%	29%
May 18 13:00 Z	1%	5%	14%	47%	34%
May 18 14:00 Z	0%	6%	16%	50%	28%
May 18 15:00 Z	1%	4%	15%	54%	26%
May 18 16:00 Z	1%	5%	11%	50%	34%
May 18 17:00 Z	0%	4%	11%	61%	23%
May 18 18:00 Z	1%	5%	17%	61%	16%
May 18 19:00 Z	1%	9%	25%	50%	14%
May 18 20:00 Z	1%	6%	25%	58%	9%
May 18 21:00 Z	2%	7%	31%	38%	17%
May 18 22:00 Z	5%	9%	21%	52%	8%
May 18 23:00 Z	3%	11%	16%	48%	13%

F2

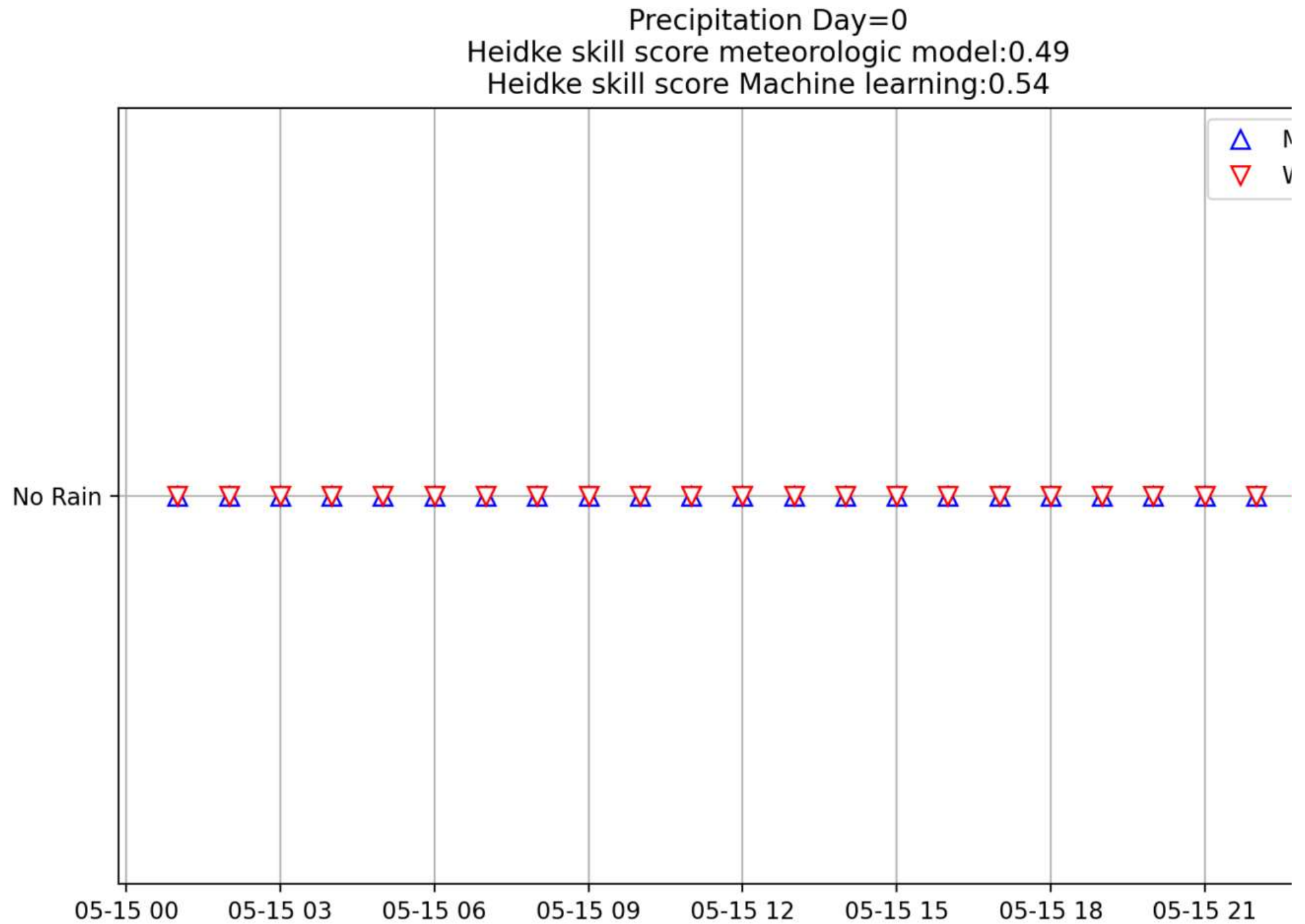
F3

F4

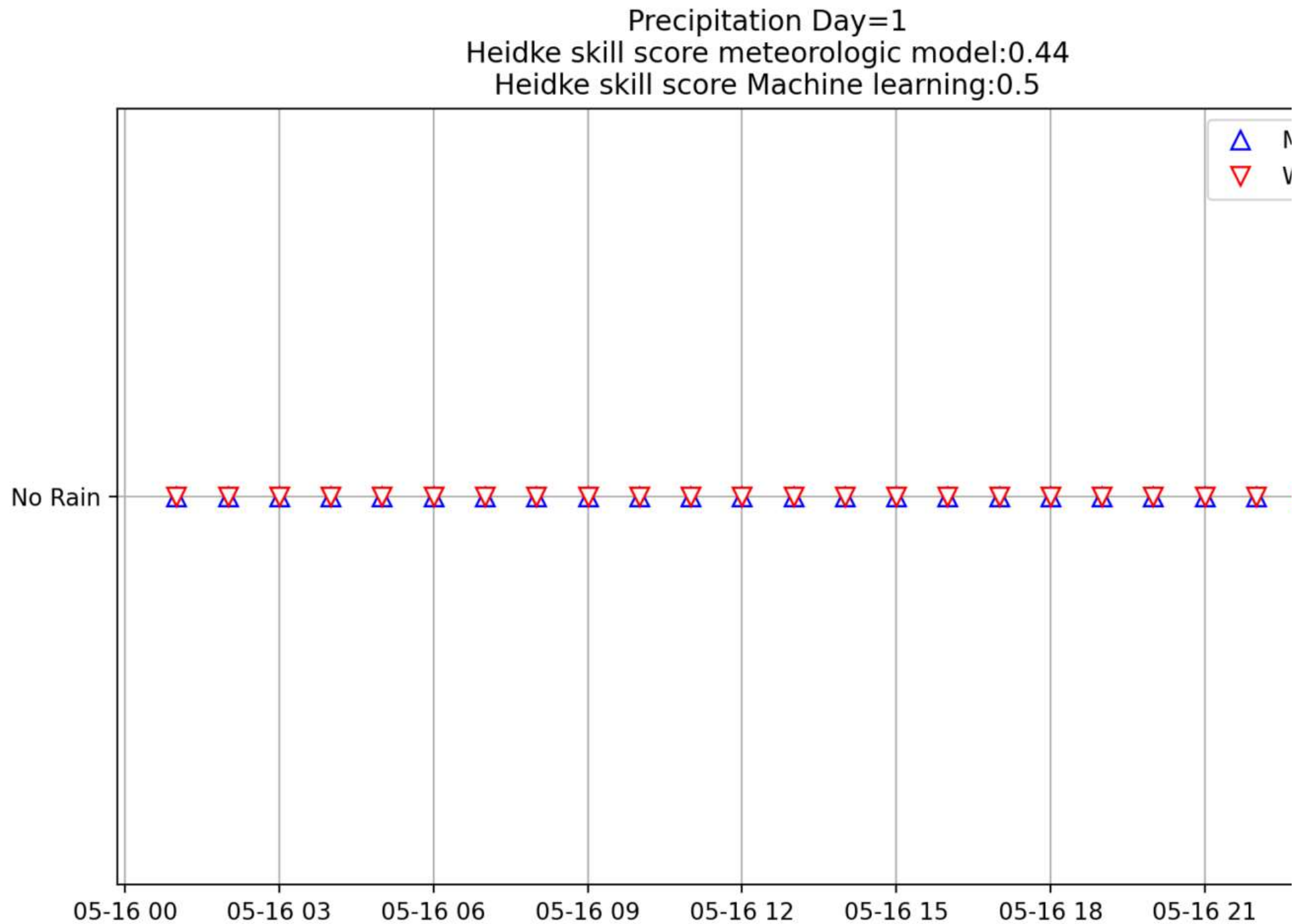
F5

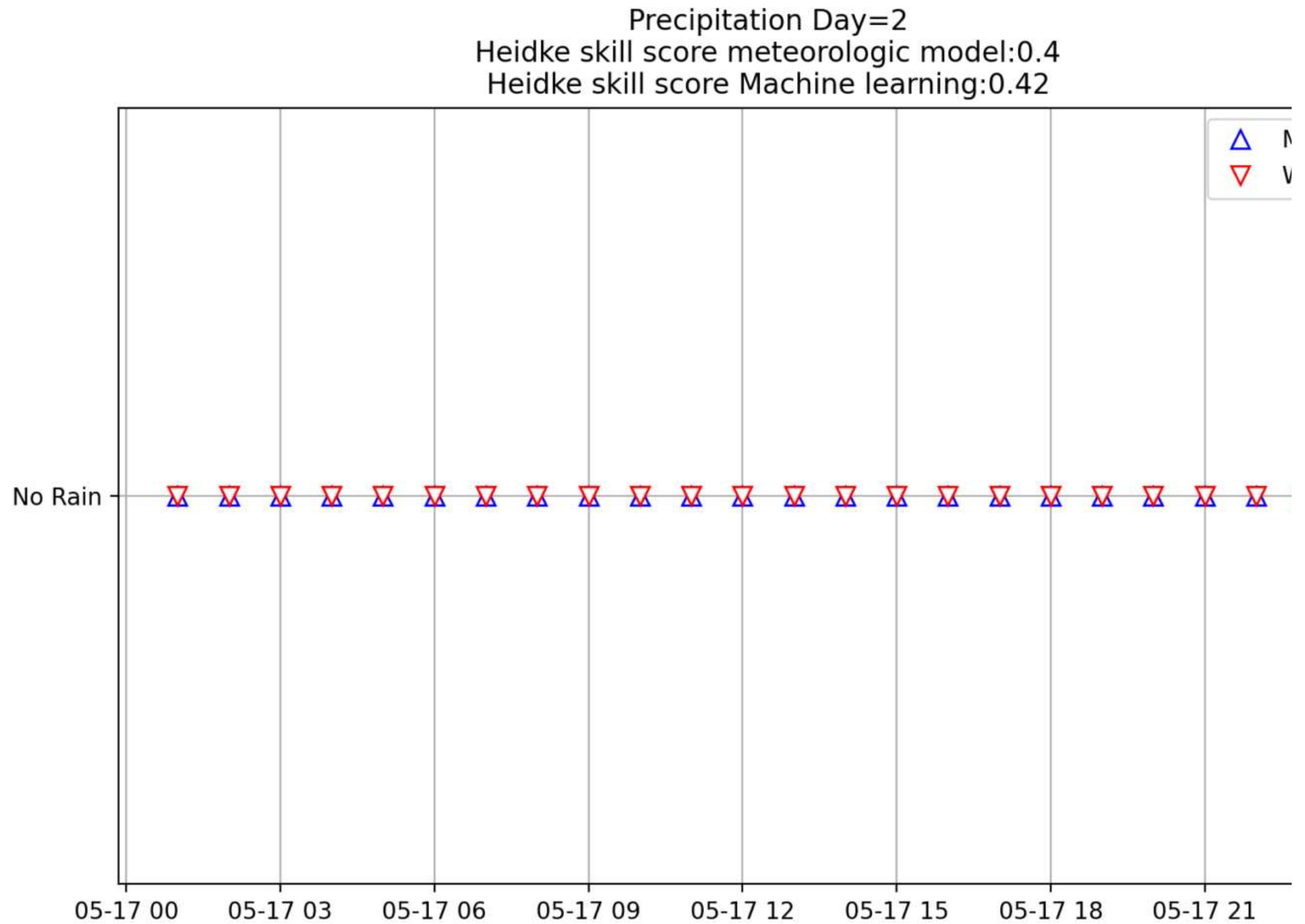
F6



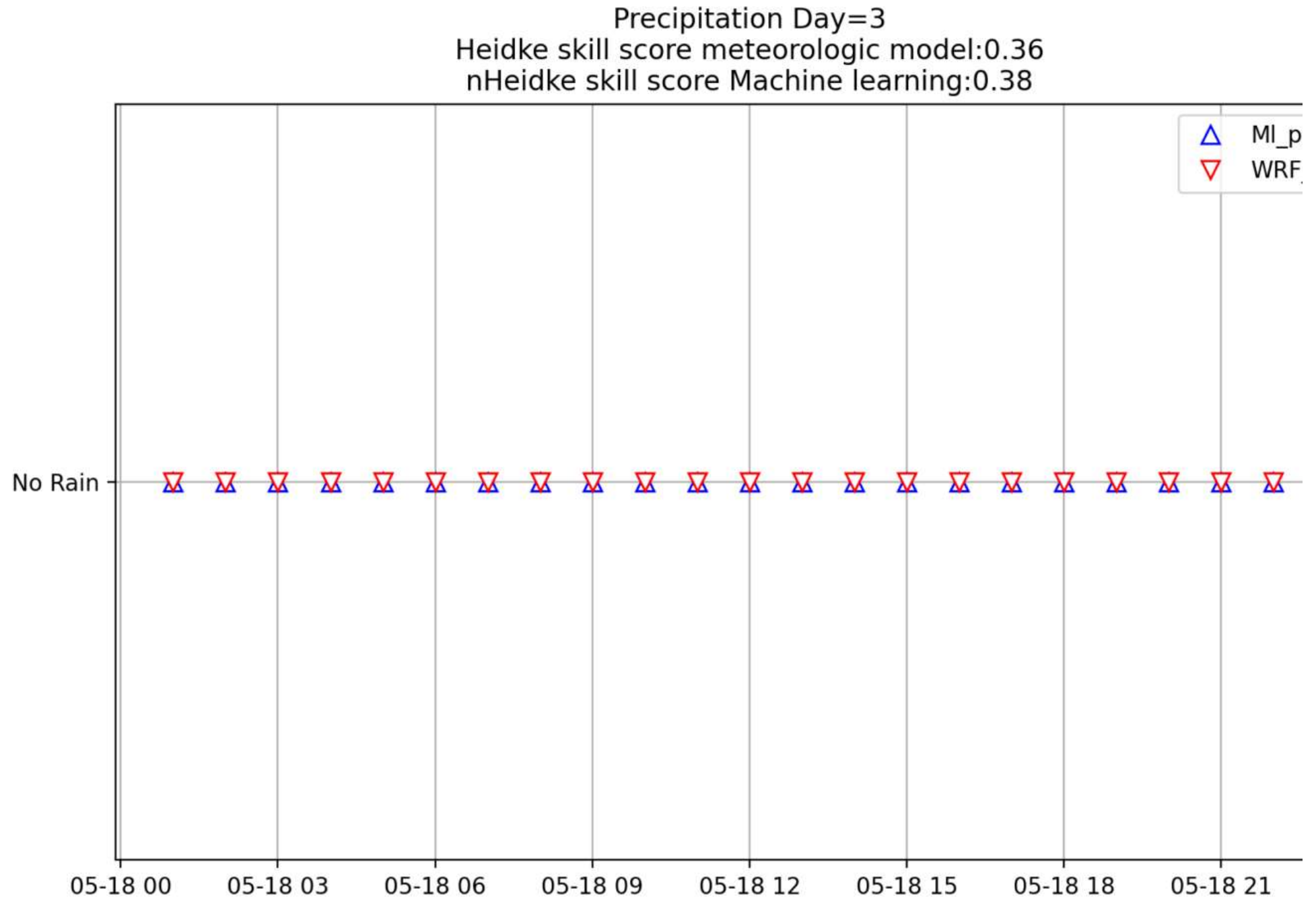




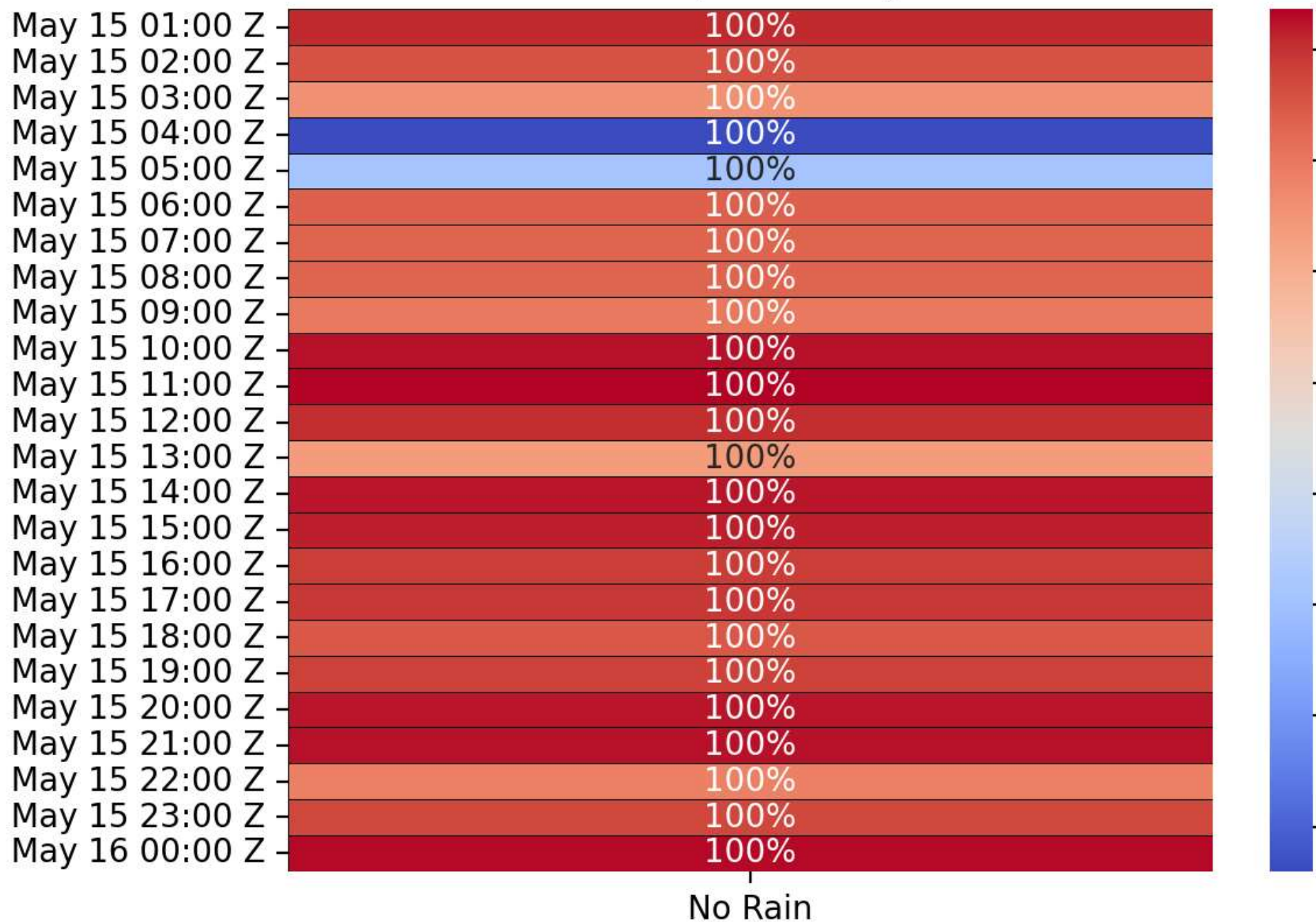






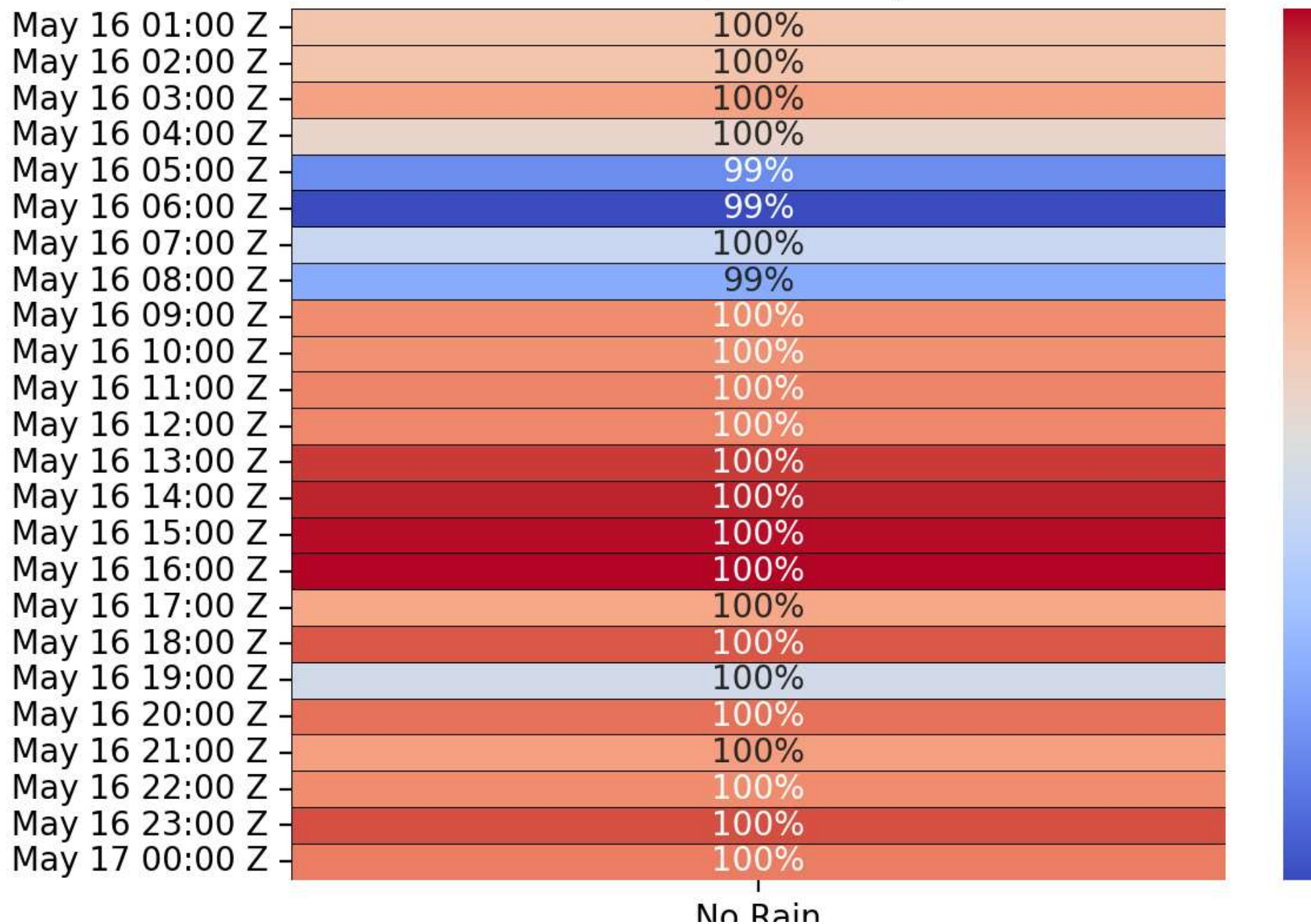


## Rain probability



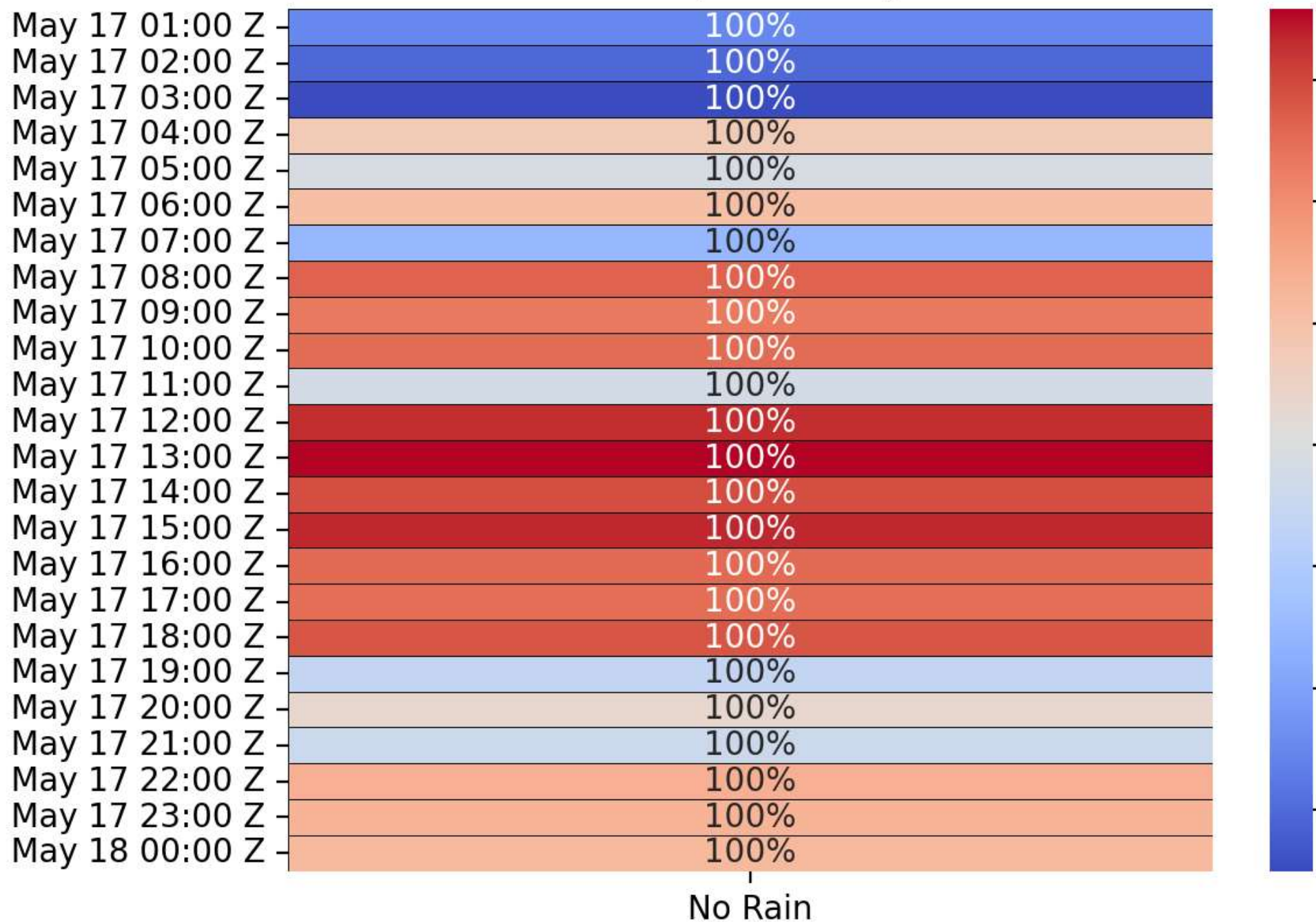


## Rain probability





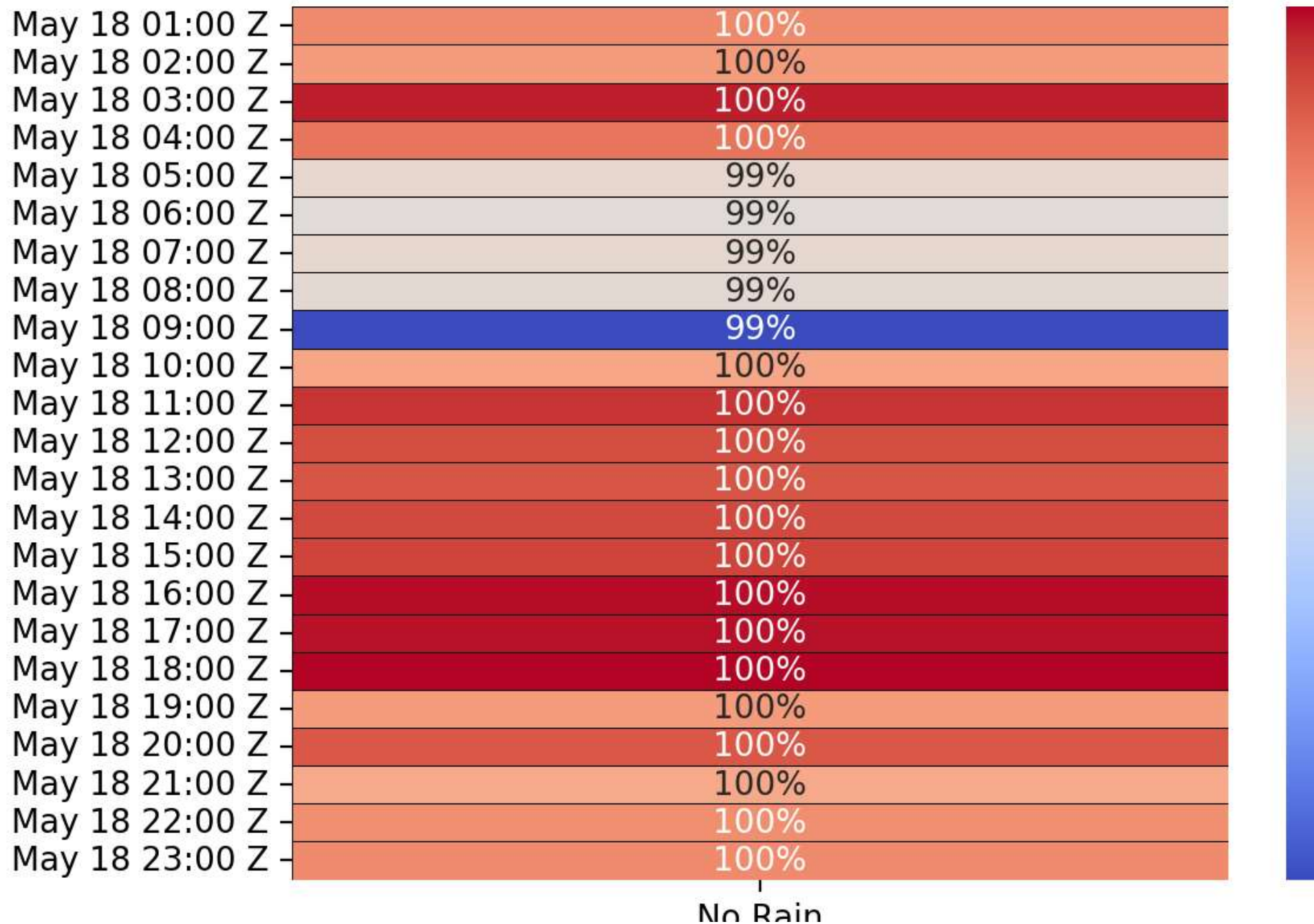
## Rain probability







## Rain probability





## Global results

Better meteorological model outcome: 2

Better machine learning outcome: 1

Project [link](#)

Made with Streamlit