

# Consumer Price Index (CPI)

Year/Month % chg, prior mo. % chg, 3 mos. % chg, 6 mos.

2022 M12	-0.31%	-0.00%	0.16%
2022 M11	-0.10%	0.52%	1.82%
2022 M10	0.40%	0.58%	2.99%
2022 M09	0.21%	0.17%	3.13%
2022 M08	-0.04%	1.31%	4.21%
2022 M07	-0.01%	2.42%	5.11%
2022 M06	1.35%	2.97%	5.91%
2022 M05	1.09%	2.94%	4.91%
2022 M04	0.56%	2.75%	4.33%
2022 M03	1.32%	3.03%	4.59%
2022 M02	0.91%	2.03%	3.58%
2022 M01	0.83%	1.62%	2.90%
2021 M12	0.31%	1.61%	2.55%
2021 M11	0.49%	1.58%	3.15%
2021 M10	0.82%	1.30%	3.45%
2021 M09	0.27%	0.95%	3.44%
2021 M08	0.21%	1.60%	3.86%
2021 M07	0.48%	2.18%	4.18%
2021 M06	0.92%	2.51%	4.13%
2021 M05	0.80%	2.30%	3.33%
2021 M04	0.82%	2.05%	2.50%
2021 M03	0.70%	1.66%	1.74%
2021 M02	0.54%	1.06%	1.18%
2021 M01	0.42%	0.46%	0.95%
2020 M12	0.09%	0.07%	1.03%
2020 M11	-0.06%	0.12%	1.47%
2020 M10	0.04%	0.49%	1.54%
2020 M09	0.14%	0.95%	0.83%
2020 M08	0.31%	1.35%	0.48%

Total

Period Selector

All

258.81

2020 Avg CPI

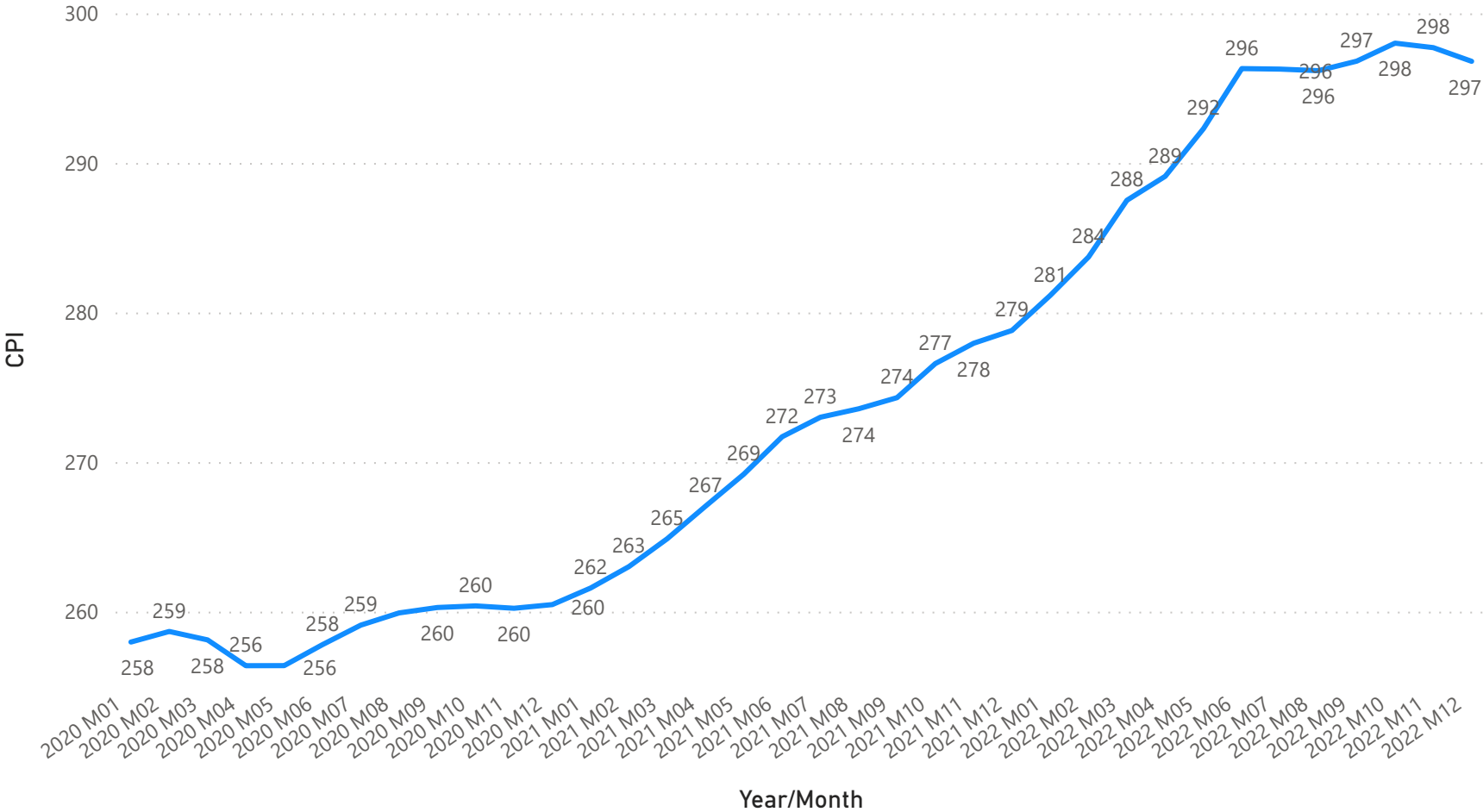
270.97

2021 Avg CPI

292.65

2022 Avg CPI

CPI by Year/Month: 3-Year



## Product Prices

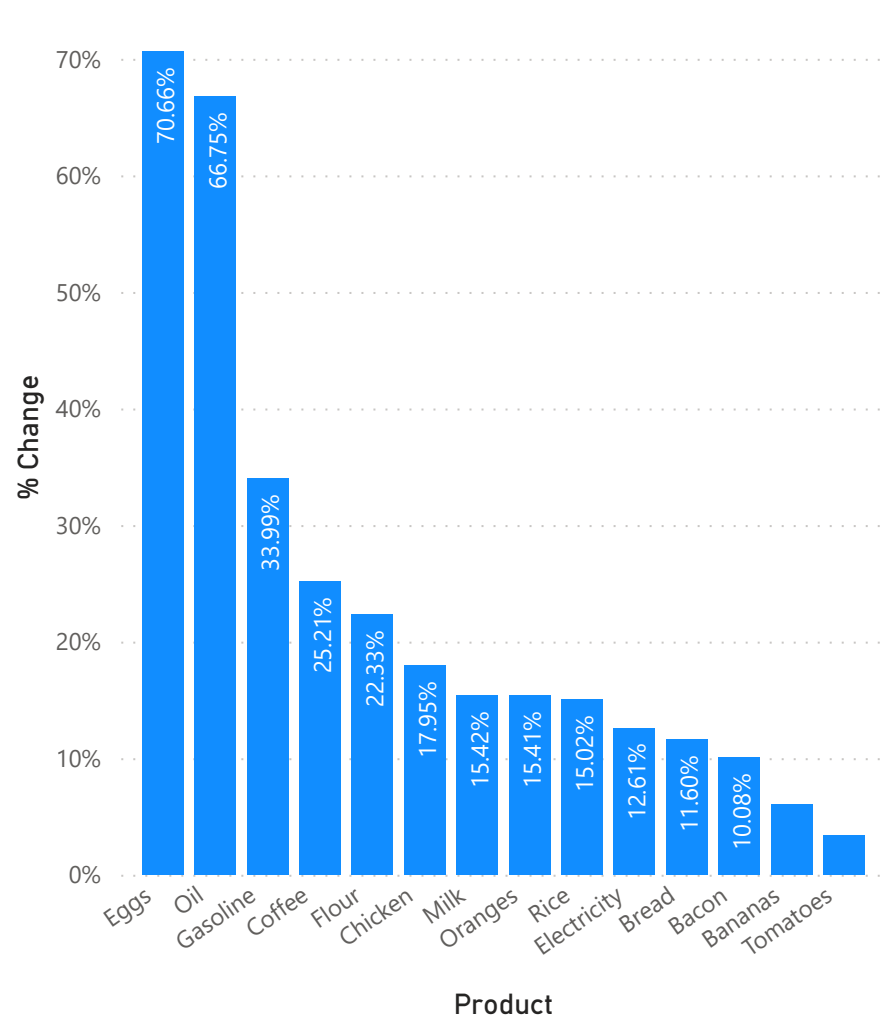
Year/Month

All

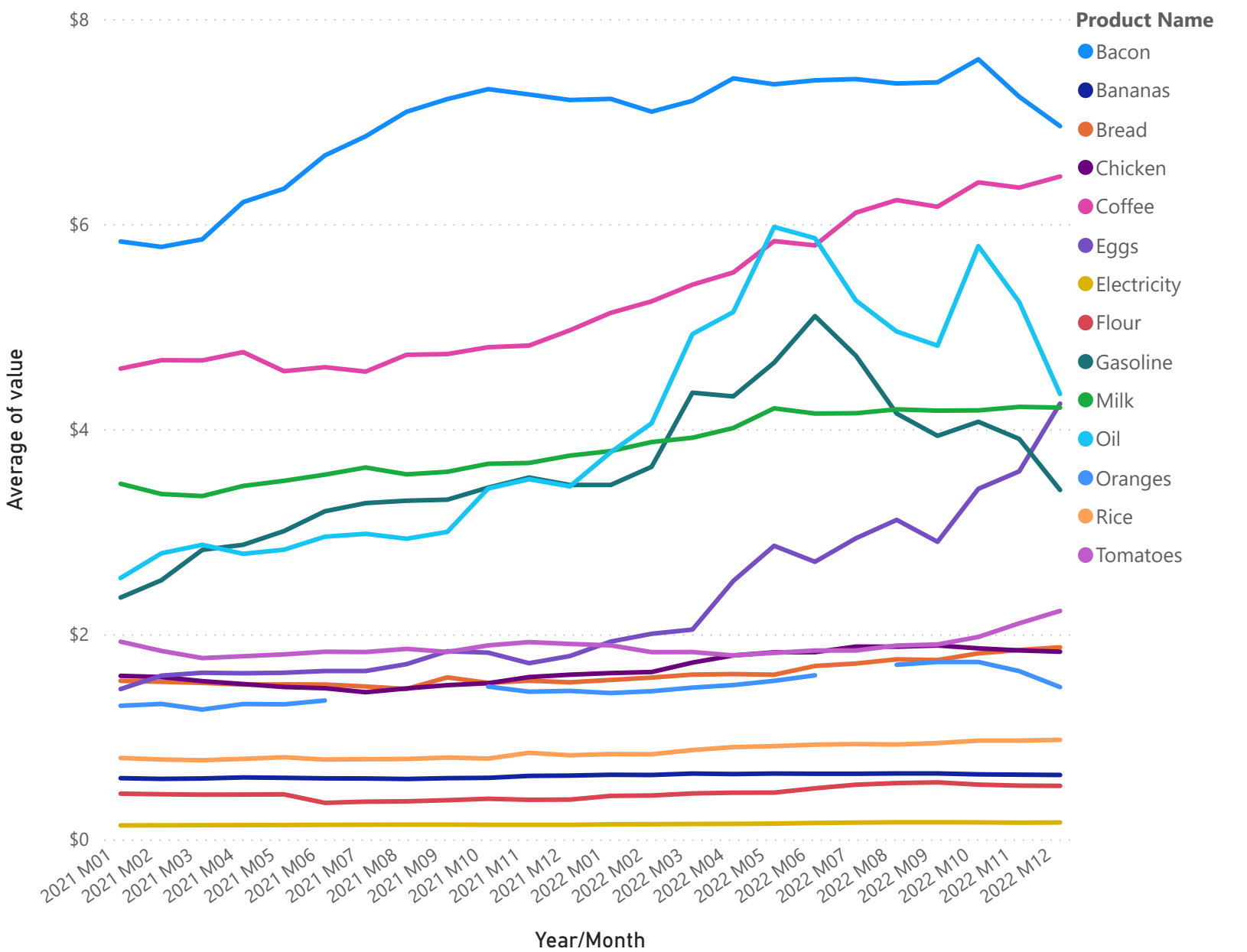
Product

All

### % Change in Average Price, Year

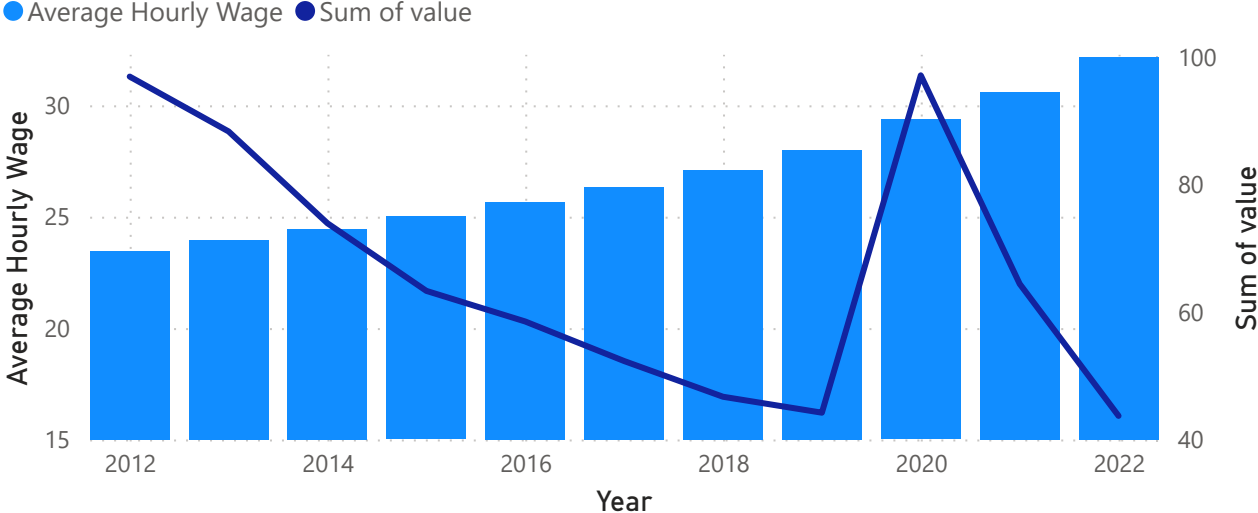


### Average Product Price by Period



# Employment & Earnings

Average Hourly Wage and Sum of value by Year



Year

All



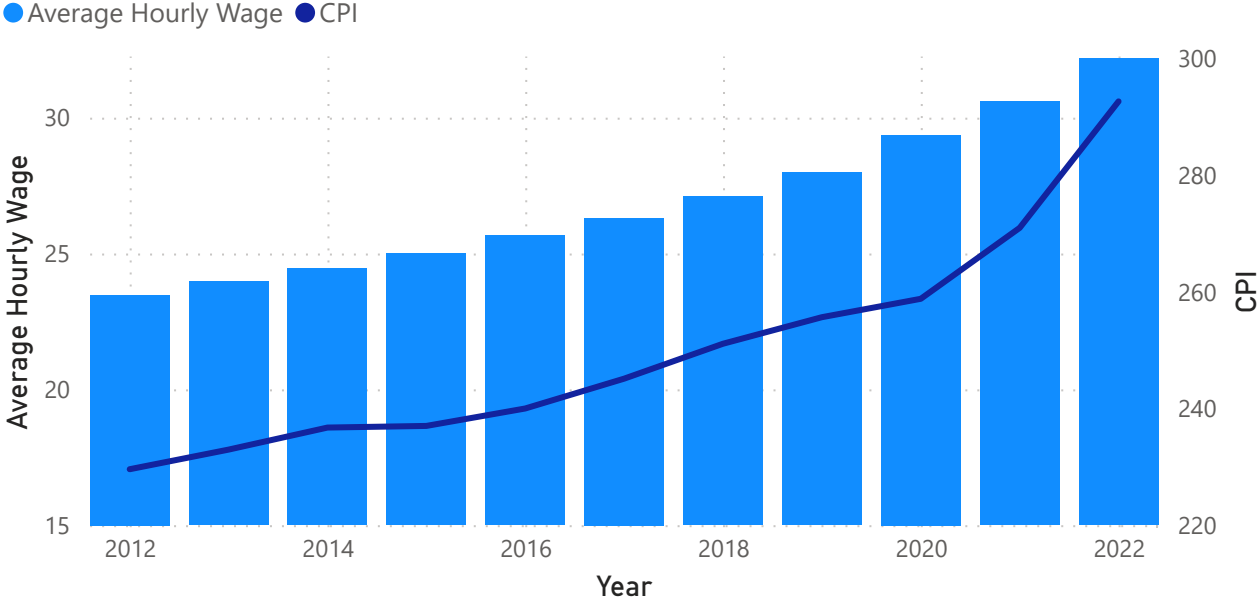
-32%

Unemployment Rate % Change, Year

-54.90%

Unemployment Rate % Change, 10-Year

Average Hourly Wage and CPI by Year



Unemployment Rate - Yearly Average

