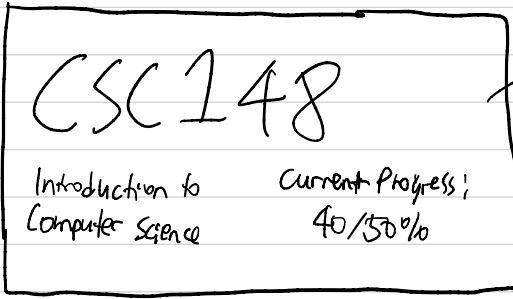
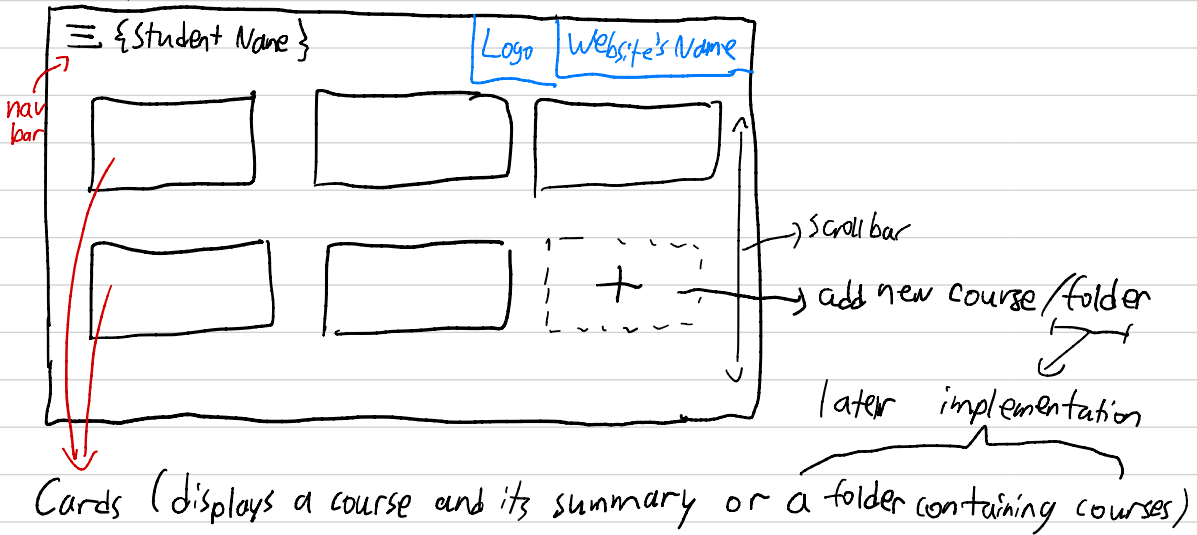







Course Manager Design

Homepage (web)



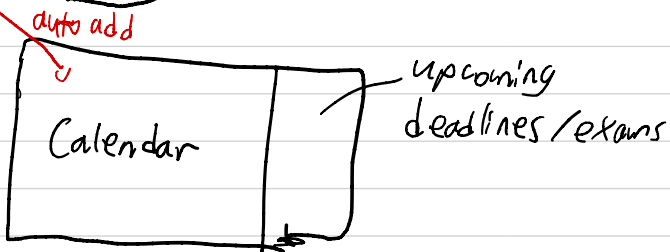
background image
per card will be subject specific

When a card is clicked, go to the course page.

CSC 148	{Lecture Time}			delete course
Intro to CS				
Assignment 1	14 Oct	12/15%		edit 'what if' scores
Midterm	23 Oct	20/25%		
Assignment 2	10 Nov	15%		
		32/40%		

Navbar at homepage

- Home
- Timetable ✓
- To-do list / Sticky Notes type of page
- Settings



- user input
 - To customize grade settings (GPA Scale, CR/NCR)
 - customize layout of homepage and course page

OR HOMEPAGE #2 (No Navbar Version)

(Settings)	(Username)	(Website Name)	To-do list
<input type="text"/>	<input type="text"/>	<input type="text"/>	
<input type="text"/>	<input type="text"/>	<input type="text"/>	Sticky Notes
<input type="text"/>	<input type="text"/>	<input type="text"/>	Calendar

scroll bar