

Stock Market Report

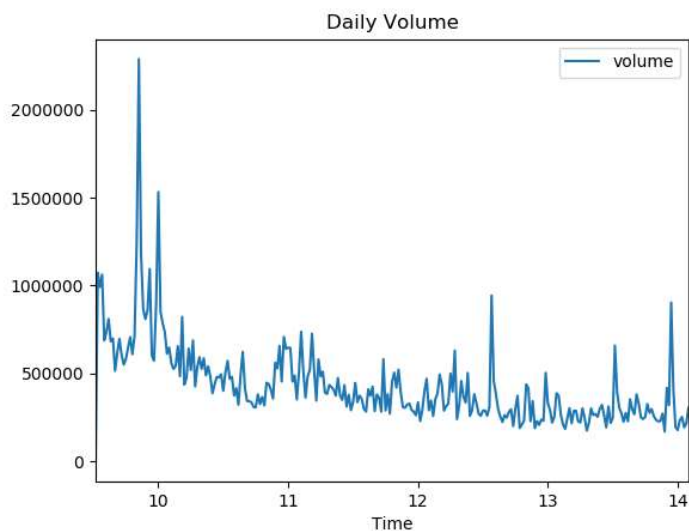
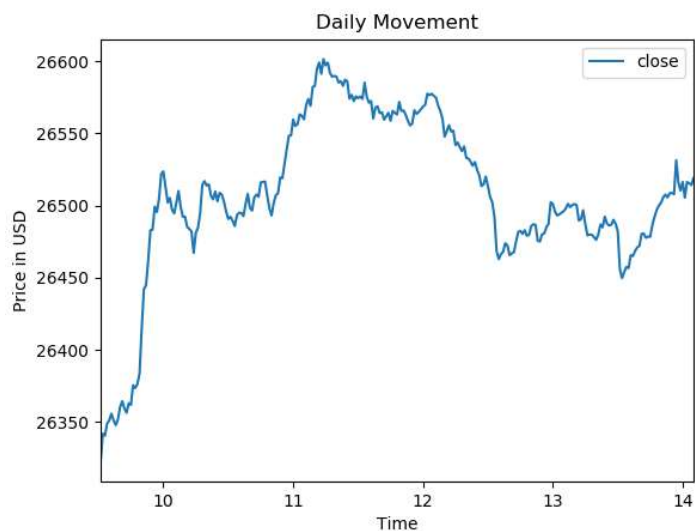
10-10-19

Table of Contents

^DJI.....	2
^GSPC.....	3
AAPL.....	4
MSFT.....	5

^DJI

The daily price movement and volume of ^DJI are shown below. ^DJI opened the day at 26,317.30 and closed the day at 26,526.23 for a gain of 0.794%.



Previous Close **26,346.00**

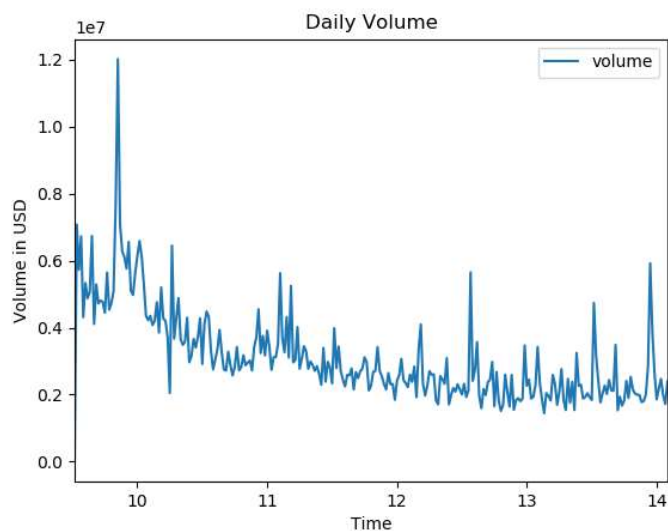
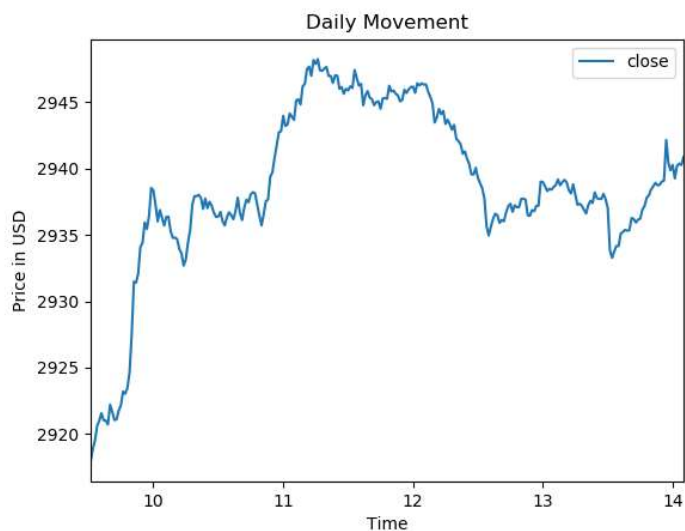
Volume **123,965,820**

Open **26,317.30**

Day's Range **26,314.51 - 26,603.31**

^GSPC

The daily price movement and volume of ^GSPC are shown below. ^GSPC opened the day at 2,918.55 and closed the day at 2,941.64 for a gain of 0.791%.



Previous Close **2,919.40**

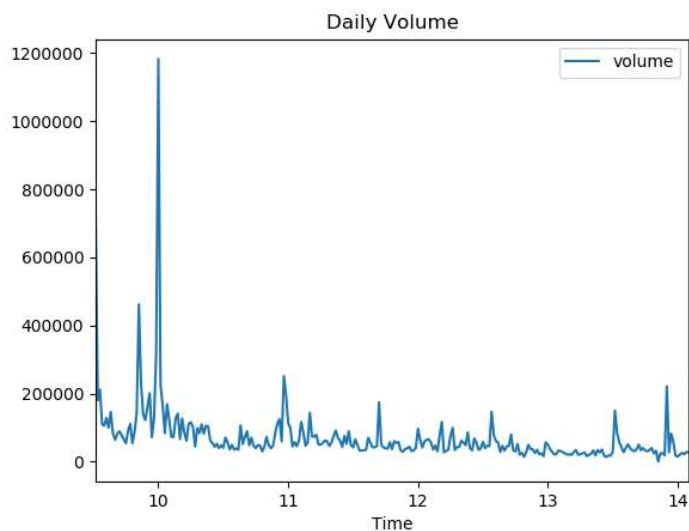
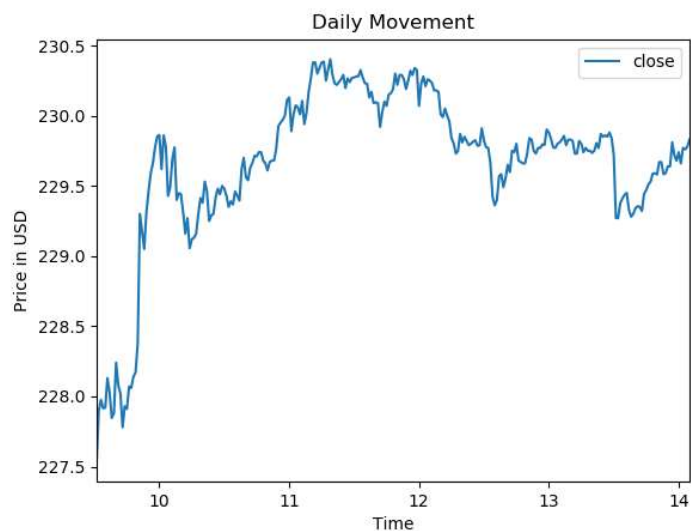
Volume **889,611,539**

Open **2,918.55**

Day's Range **2,917.12 - 2,948.46**

AAPL

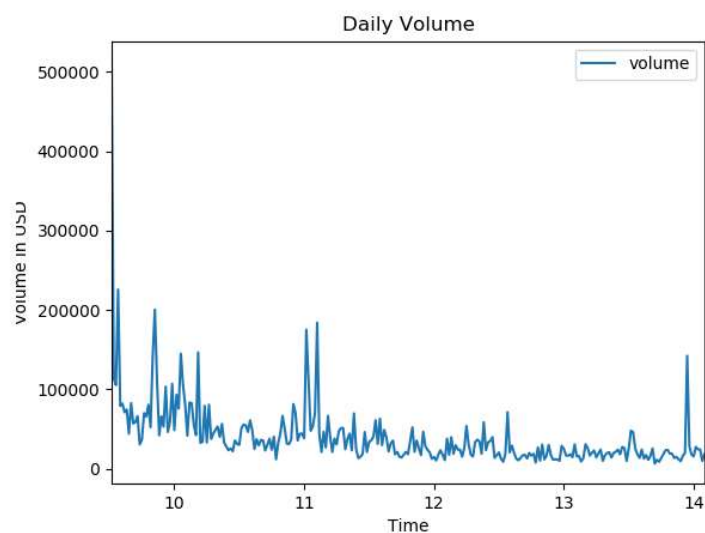
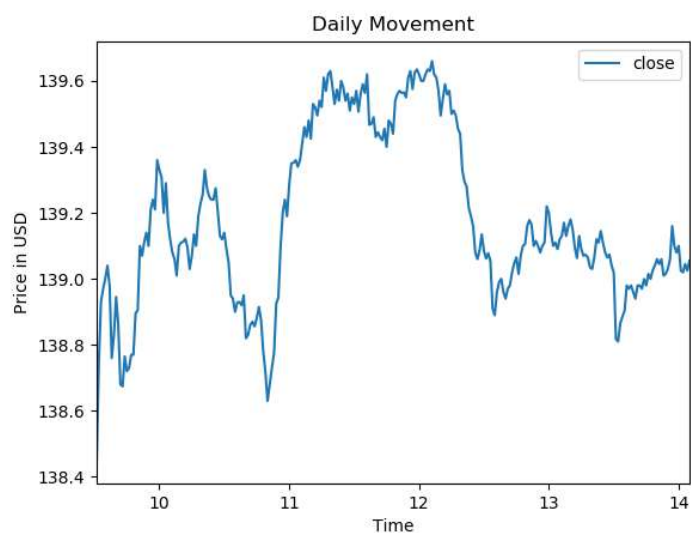
The daily price movement and volume of AAPL are shown below. AAPL opened the day at 227.93 and closed the day at 229.91 for a gain of 0.869%.



Previous Close	227.03	Open	227.93
Bid	229.64 x 1100	Ask	229.67 x 800
Ask	229.67 x 800	Day's Range	227.30 - 230.43
Day's Range	227.30 - 230.43	52 Week Range	142.00 - 230.43
52 Week Range	142.00 - 230.43	Volume	19,219,307
Volume	19,219,307	Avg. Volume	27,517,484
Avg. Volume	27,517,484	Market Cap	1.039T

MSFT

The daily price movement and volume of MSFT are shown below. MSFT opened the day at 138.49 and closed the day at 139.09 for a gain of 0.433%.



Previous Close	138.24	Open	138.49
Bid	139.03 x 800	Ask	139.04 x 1000
Ask	139.04 x 1000	Day's Range	138.25 - 139.66
Day's Range	138.25 - 139.66	52 Week Range	93.96 - 142.37
52 Week Range	93.96 - 142.37	Volume	11,034,761
Volume	11,034,761	Avg. Volume	24,528,849
Avg. Volume	24,528,849	Market Cap	1.082T