

Credit Card Transaction Report

Revenue	Amount	Total Interest	Count
55M	45M	7.84M	656K

Card_Category	Sum of Revenue	Sum of Total_Trans_Amt	Sum of Interest_Earned
Blue	46139398	36957875	64,95,887.74
Gold	2454072	2024078	3,73,784.16
Platinum	1135608	953314	1,61,629.05
Silver	5586332	4586746	8,12,081.28
Total	55315410	44522013	78,43,382.23

Q4	Q3	Q2	Q1
----	----	----	----

Silver	Blue	Gold	Platinum
--------	------	------	----------

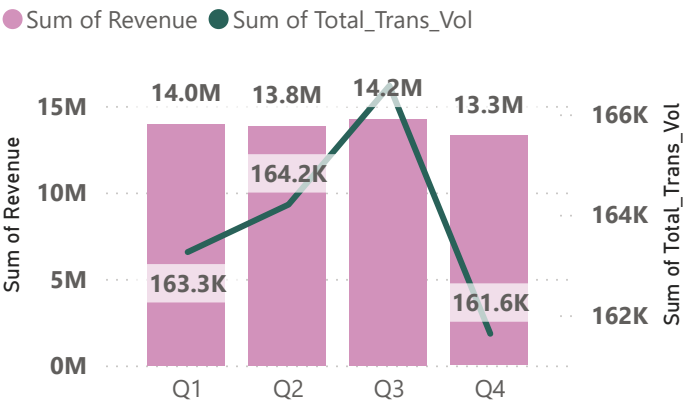
Low	Medium	High
-----	--------	------

Week_Start_Date

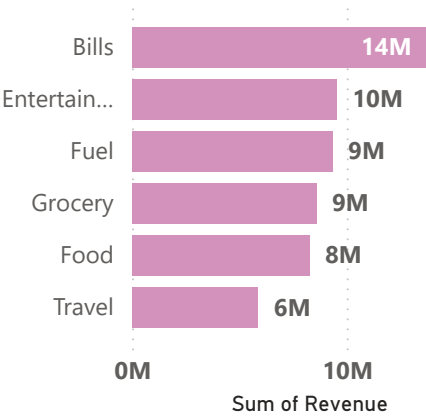
All

F	M
---	---

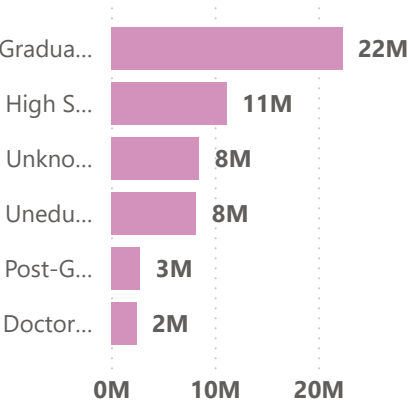
QTR Revenue and total trans count



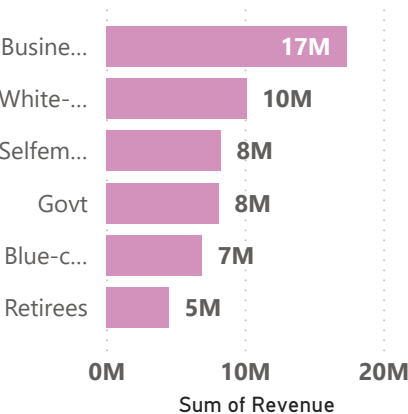
Revenue by expenditure Type



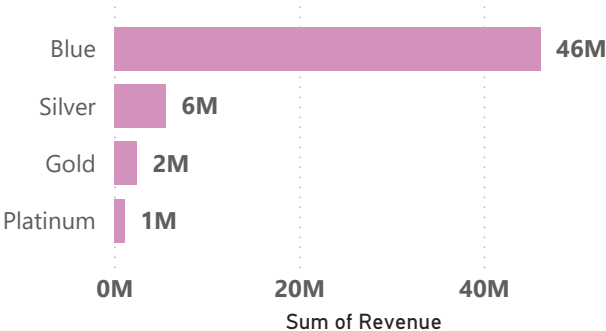
Revenue by Education Level



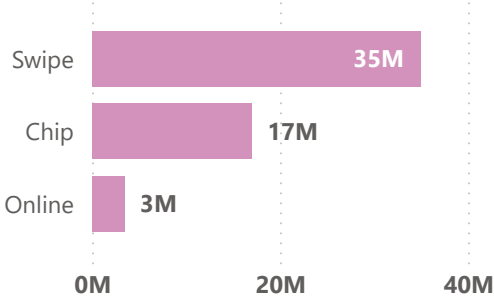
Revenue by Customer Job



Revenue by Card Category



Revenue by Chip



Credit Card Customer Report

Q4

Q3

Q2

Q1

Week_Start_Date

All

Silver

Blue

Gold

Platinum

F

M

M

F

Revenue

55M

Amount

576M

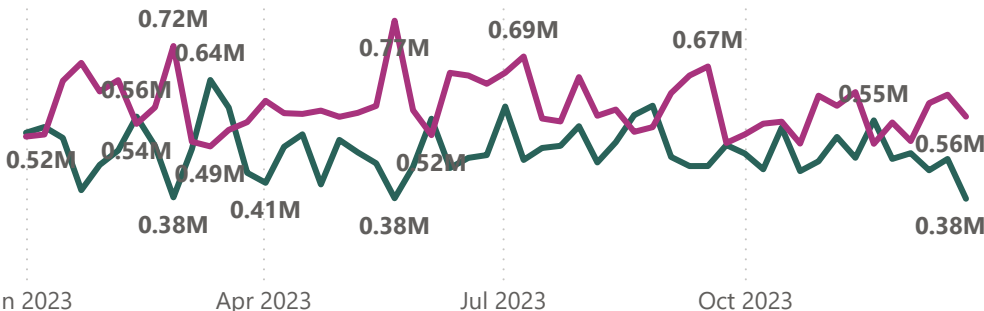
Total Interest

7.84M

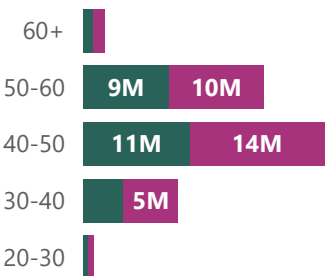
Count

3.19

Sum of Revenue by Year, Month, Day and Gender



Revenue by Age Group



Customer_Job

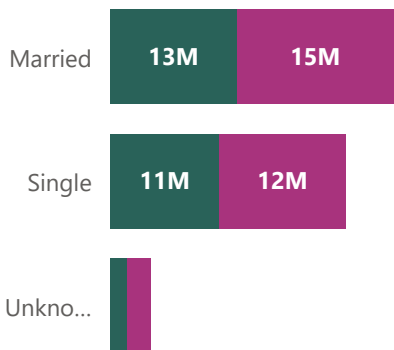
Sum of Income

Sum of Revenue

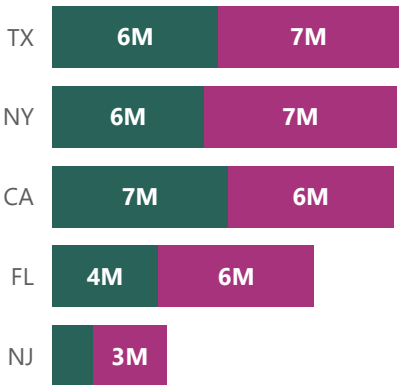
Sum of Interest_Earned

Blue-collar	72262158	6904279	9,52,800.57
Businessman	186959919	17387832	25,39,390.31
Govt	88773989	8111701	11,60,016.37
Retirees	48675030	4535184	6,30,359.24
Selfemployed	75313288	8261758	11,19,741.81
White-collar	103930055	10114656	14,41,073.93
Total	575914439	55315410	78,43,382.23

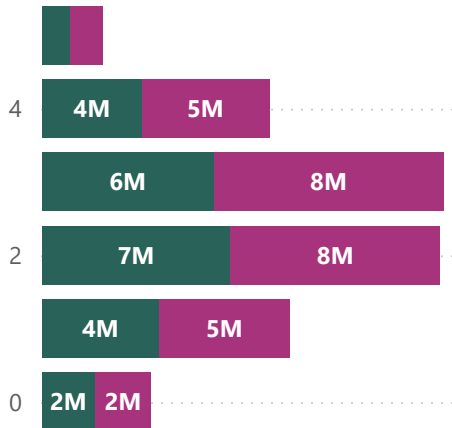
Revenue by Marital Status



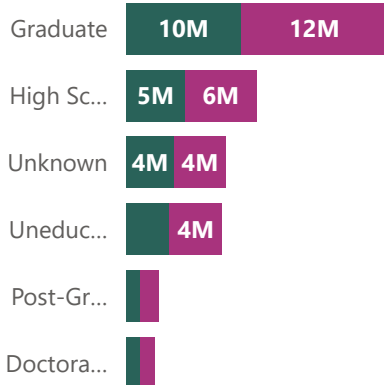
Top 5 States



Revenue by Dependant count



Revenue by Education Level



Revenue by Income Type

