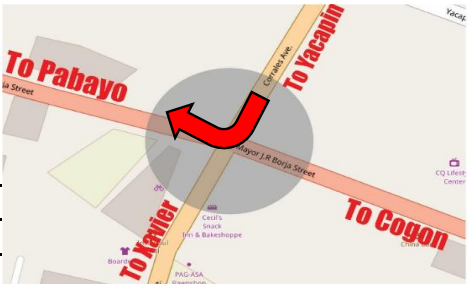






Republic of the Philippines
CITY OF CAGAYAN DE ORO
ROADS AND TRAFFIC ADMINISTRATION
Traffic Engineering



TRAFFIC VOLUME SURVEY (VOLUME COUNT _____ HOURS)											
Location ID/No.: 19			Date of Survey: April 20, 2017 (Thursday)								
Location Name: Corrales / JR Borja St.			Movements No.: T1								
Time	Yacapin to Pabayo										Total Hourly Volume (VpH)
	Vehicle Type										
	Cars / SUV	Motorcycles / Scooters	Taxi	Buses	Small Trucks	Large Trucks	Bicycle / Tricycle	Jeepney	Motorela	Others	
5:00am - 6:00am	2	4	2				1				9
6:00am - 7:00am	2	7	5				3				17
7:00am - 8:00am	15	16	6								37
8:00am - 9:00am	26	26	6		1						59
9:00am - 10:00am	16	16	5					1			38
10:00am - 11:00am	16	9	6		4						35
11:00am - 12:00nn	13	10	6		1						30
12:00nn - 1:00pm	25	21	6		1						53
1:00pm - 2:00pm	43	24	13		3						83
2:00pm - 3:00pm	39	33	8		1		1	1			83
3:00pm - 4:00pm	19	27	7		2	1	3	3			62
4:00pm - 5:00pm	50	47	11		5						113
5:00pm - 6:00pm	33	50	13		1		6	4			107
6:00pm - 7:00pm	60	43	6				8	2			119
7:00pm - 8:00pm	34	33	13		1		6				87
Total	393	366	113		20	1	28	11			932