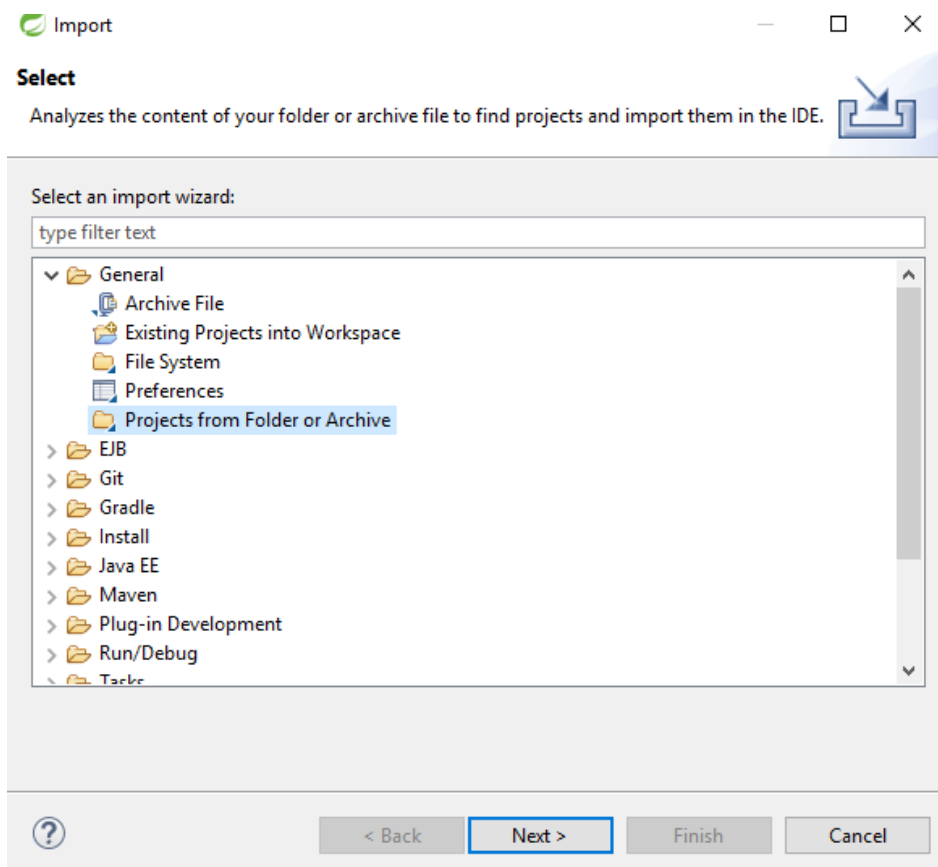
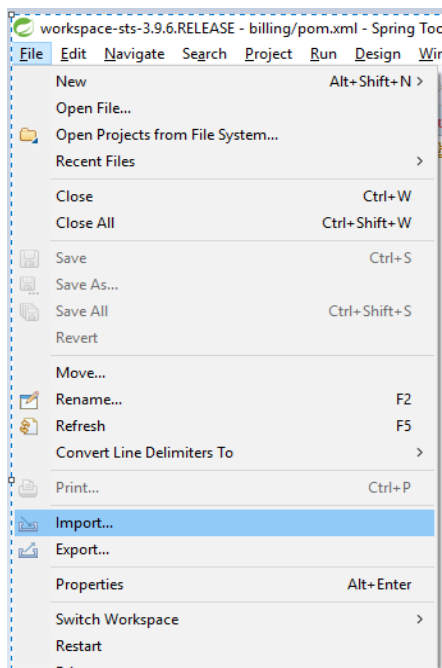


## Contents

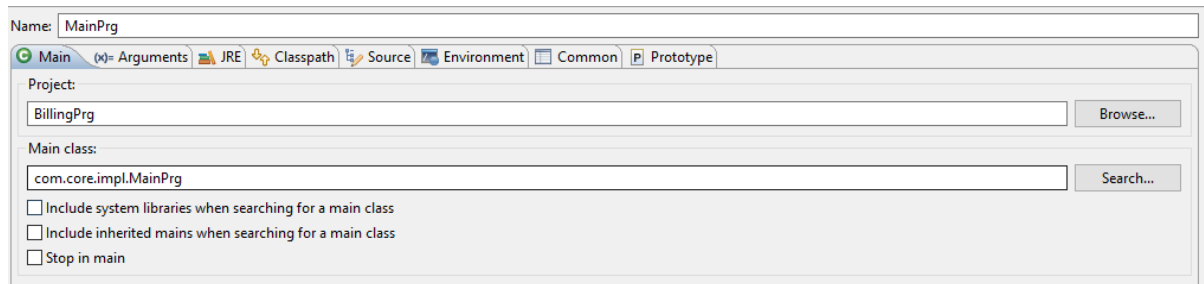
Importing Java project .....	2
Building the project.....	3
Execution of Java Class file.....	5
Program execution.....	5

## Importing Java project

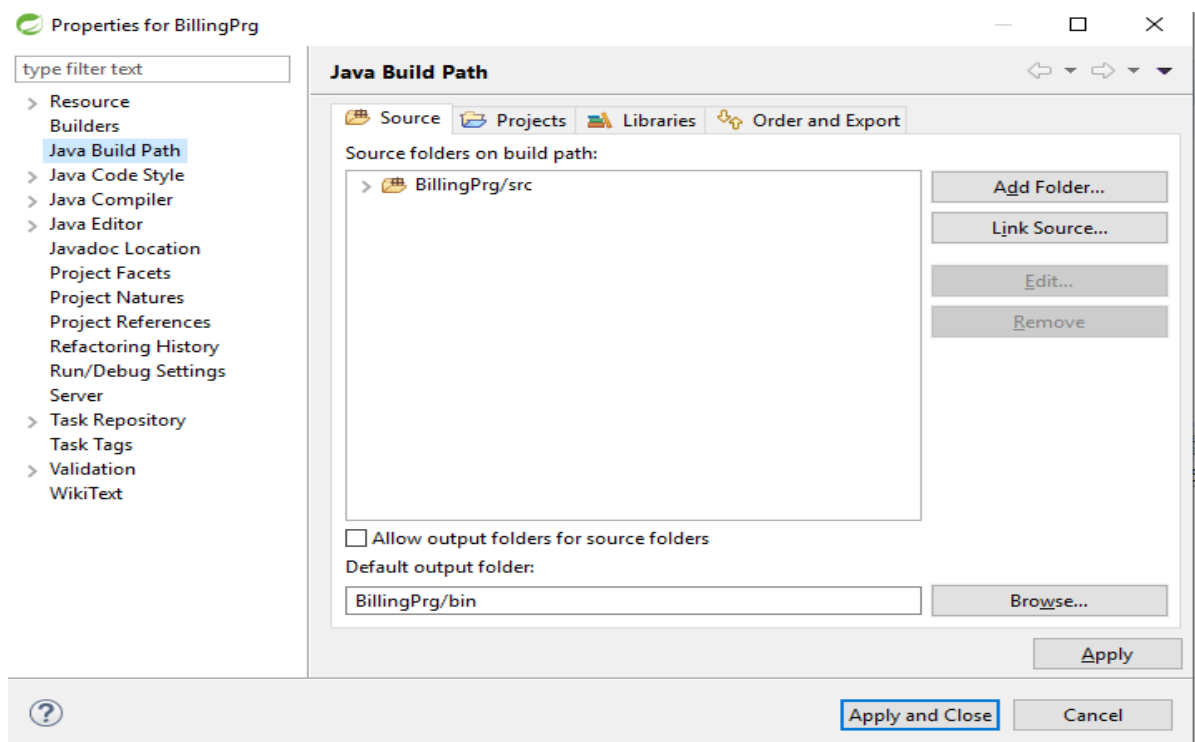


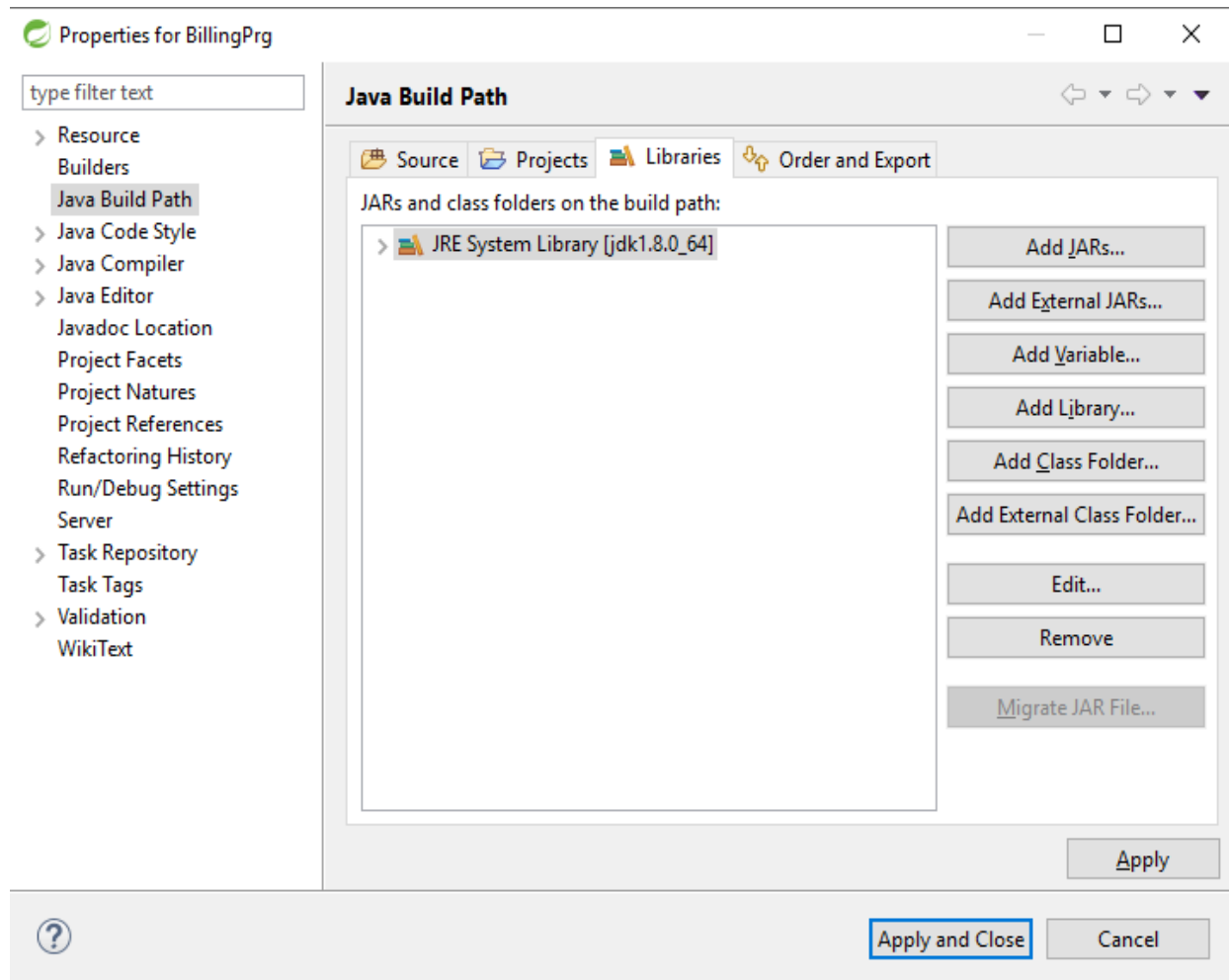
## Building the project

Right click project → Run as → Run Configurations



Right Click project → properties → Java Build Path





## Execution of Java Class file

Go to the folder where the bin path is placed, execute the command

C:\Users\gopalakrishnanc\Documents\workspace-sts-3.9.6.RELEASE\BillingPrg\bin>**java com.core.impl.MainPrg**

## Program execution

- Provide from date
- Provide to date
- Type in merchant name
- It displays the count and average based on input, in case of no records it show no records found.
- For continue press y (case incentive)

```

C:\Windows\System32\cmd.exe
Microsoft Windows [Version 10.0.17763.805]
(c) 2018 Microsoft Corporation. All rights reserved.

C:\Users\gopalakrishnanc\Documents\workspace-sts-3.9.6.RELEASE\BillingPrg\bin>java com.core.impl.MainPrg

From Date:
20/08/2018 12:45:33

To Date:
20/08/2018 13:14:11

Merchant:
Kwik-E-Mart
Number of transactions = 3
Average Transaction Value = 25.31

Continue: press y, otherwise press anykey
y

C:\Users\gopalakrishnanc\Documents\workspace-sts-3.9.6.RELEASE\BillingPrg\bin>

Continue: press y, otherwise press anykey
y

From Date:
20/08/2018 12:45:33

To Date:
20/08/2018 12:45:33

Merchant:
Kwik-E-Mart
Number of transactions = 1
Average Transaction Value = 59.99

Continue: press y, otherwise press anykey
y

C:\Users\gopalakrishnanc\Documents\workspace-sts-3.9.6.RELEASE\billing>

```