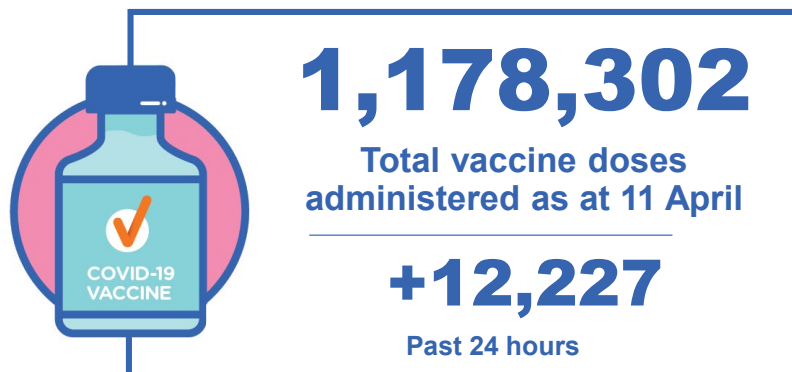


COVID-19 Vaccine Roll-out

12 April 2021

Data as at:
11 Apr 2021

Total vaccine doses



Commonwealth vaccine doses

616,568

(+9,061 last 24 hours)



Commonwealth vaccine doses
in primary care

473,578

(+8,138 last 24 hours)



Commonwealth vaccine doses in
aged and disability facilities

142,990

(+923 last 24 hours)



561,734

(+3,166 last 24 hours)

Total vaccine doses administered in
State and Territory clinics as at 11 April

NSW
151,535
(+0** last
24 hours)

VIC
144,320
(+903 last
24 hours)

QLD
109,314
(+593 last
24 hours)

WA
67,146
(+281 last
24 hours)

TAS
23,727
(+155 last
24 hours)

SA
37,656
(+740 last
24 hours)

ACT
17,458
(+479 last
24 hours)

NT
10,578
(+15 last
24 hours)

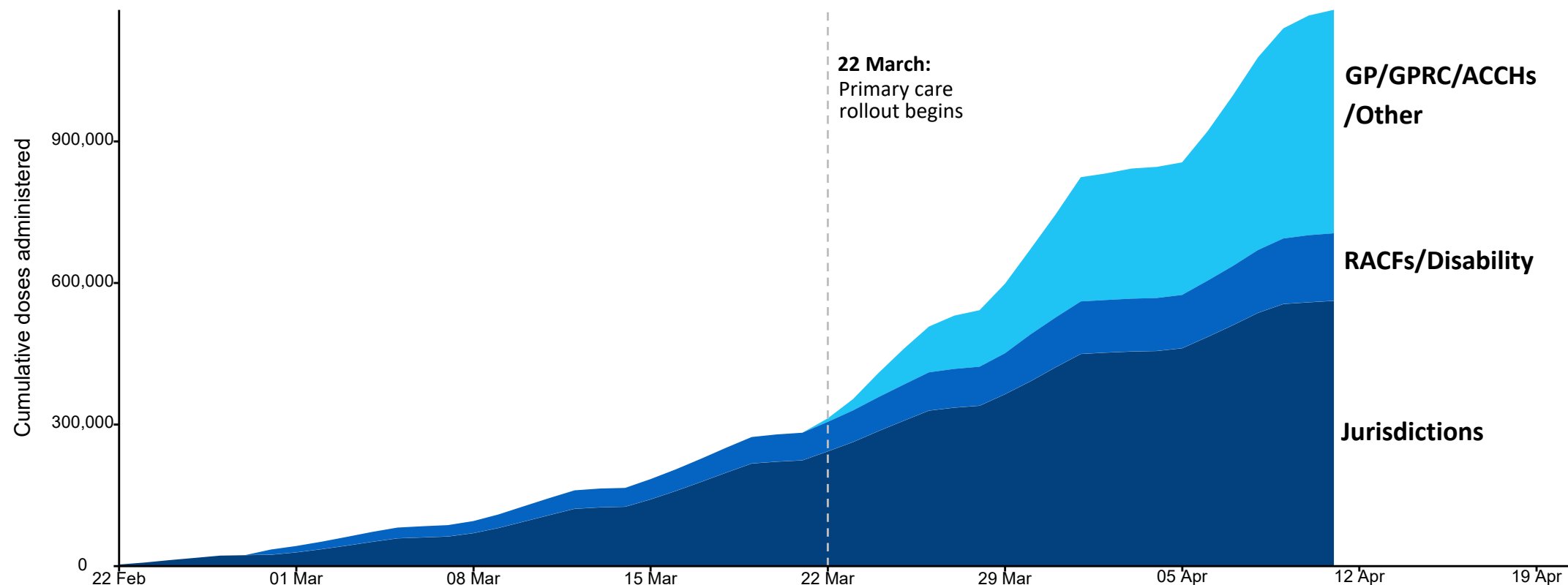
* Source: Australian Immunisation Register and self reported data

** NSW reported no vaccinations.

Cumulative doses administered by channel

Data as at:
11 Apr 2021

Cumulative doses administered (11 Apr): 1,178,302



Source: Department of Health
Data as at 11 Apr

International comparisons at equivalent stages of rollout

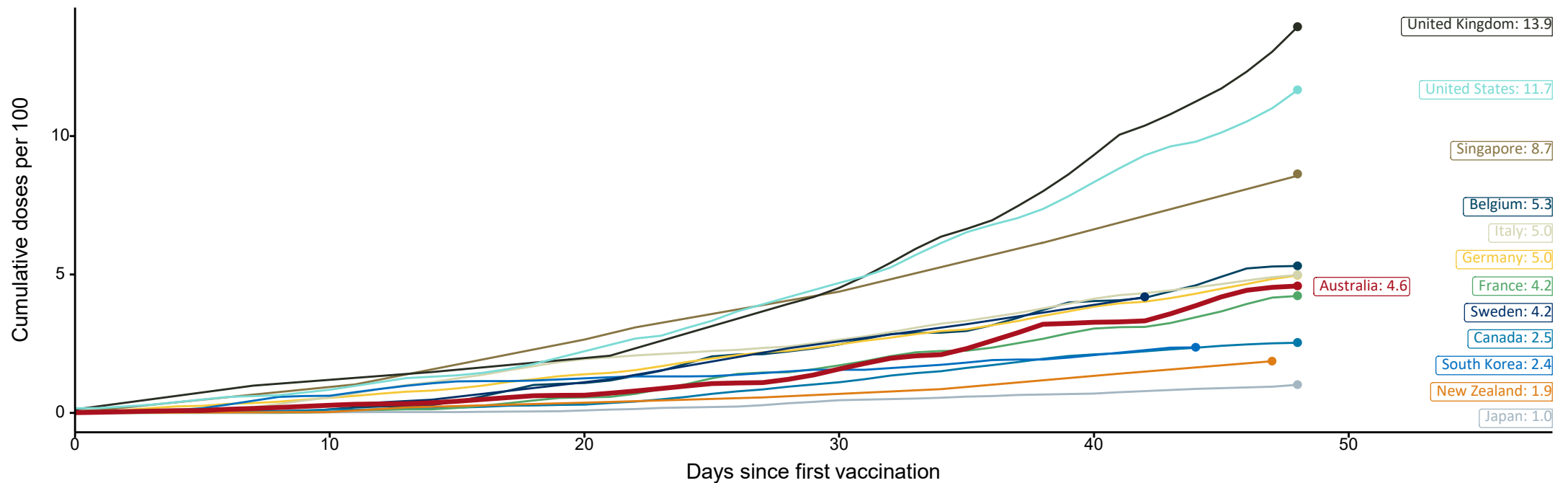
Data as at:
11 Apr 2021

Australia's COVID-19
Vaccine Roadmap

Cumulative doses administered (11 Apr): **1,178,302**

The x-axis is truncated at the length of Australia's vaccination program. Some countries started later and some countries do not have daily data points so the closest day to AUS's we have data for is used.

Israel excluded as it is beyond scale of the graph



Source: Department of Health (Australia), Our World in Data (international)
Latest data: 11 April

Data as at:
11 Apr 2021

Commonwealth aged care doses administered



Aged care and residential
disability doses administered

95,770

First doses

47,220

Second doses

Residential aged care
facilities

1,121

Sites visited for first doses

533

Sites visited for second doses



142,990

(+923 last 24 hours)

Total vaccine doses administered in aged
care and disability facilities as at 11 April

Number of doses administered as part of the Commonwealth aged and disability care rollout

NSW
39,787

(+507 last
24 hours)

VIC
28,050

(+0 last
24 hours)

QLD
34,856

(+416 last
24 hours)

WA
15,839

(+0 last
24 hours)

TAS
5,520

(+0 last
24 hours)

SA
12,449

(+0 last
24 hours)

ACT
5,186

(+0 last
24 hours)

NT
1,303

(+0 last
24 hours)

Data as at:
11 Apr 2021

Commonwealth primary care doses administered



Primary Care vaccine administration sites*

4,039

GP sites

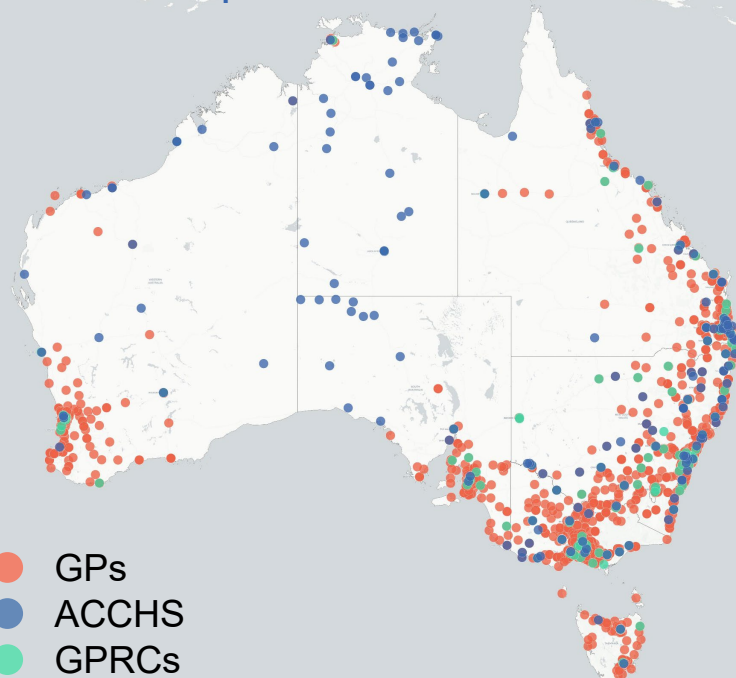
132

GPRC sites

134

ACCHS

Primary Care vaccine administration sites
as at week of 12 April*



- GPs
- ACCHS
- GPRCs



473,578

(+8,138 last 24 hours)

Total Commonwealth vaccine doses administered in
primary care settings as at 11 April

Number of doses administered as part of the Commonwealth primary care rollout

NSW

152,996

(+1,496 last
24 hours)

VIC

112,872

(+2,625 last
24 hours)

QLD

99,084

(+1,743 last
24 hours)

WA

39,787

(+773 last
24 hours)

TAS

16,308

(+514 last
24 hours)

SA

39,657

(+433 last
24 hours)

ACT

9,729

(+543 last
24 hours)

NT

3,145

(+11 last
24 hours)

Administration and Utilisation

Doses as at Week 7

| | Distributed (including coming weeks) | Available (delivered weeks 1-6, until 4 April) | Administered (weeks 1-7, until 11 April) | Available minus Administered | Estimated Dose Utilisation % (See note) |
|---------------------------------------|---|---|---|------------------------------|---|
| NSW | 267,740 | 225,710 | 151,535 | 74,175 | 77% |
| VIC | 267,490 | 225,010 | 144,320 | 80,690 | 74% |
| QLD | 205,880 | 170,610 | 109,314 | 61,296 | 74% |
| WA | 106,100 | 93,400 | 67,146 | 26,254 | 82% |
| SA | 95,080 | 79,990 | 37,656 | 42,334 | 57% |
| TAS | 32,730 | 23,550 | 23,727 | - | Fully utilised* |
| NT | 20,310 | 15,800 | 10,578 | 5,222 | 77% |
| ACT | 24,410 | 18,800 | 17,458 | - | Fully utilised* |
| Jurisdiction delivered total | 1,019,740 | 852,870 | 561,734 | 291,136 | 76% |
| Commonwealth Aged Care and Disability | 159,744 | 125,784 | 142,990 | - | Fully utilised* |
| Commonwealth Primary Care | 1,255,240 | 926,640 | 473,578 | 453,062 | 61% |
| Total | 2,434,724 | 1,905,294 | 1,178,302 | 726,992 | 72% |

Note:

- Allocated - Allocations based on approved 12 week dose allocation.
- Distributed - Total doses delivered per Logistics Provider data.
- Available – Total doses available is stock on hand at sites and is based on Weeks 1-6 deliveries (i.e. does not include those deliveries made in Week 7, which would not have been available for administration).
- Administered - Doses administered as at 11 April 21.
- The dose utilisation is calculated based on the total doses administered and a small % wastage in line with international standards in relation to total available doses.
- For Aged Care & Disability, the doses available for administration is for the full period (Weeks 1-6).
- Fully utilised: TAS, ACT and Aged Care and Disability have administered all their available doses.