

How to apply for Ghazi Samrt Univerisity/Eduroam Account




[Download](#)

Step 1: Open <https://helpdesk.gudgk.edu.pk/>

Step 2: Select **Submit a request for IT Support**

Welcome! You can raise a request for IT Support Desk using the options provided.

What can we help you with?

-  [Online form for departmental IT focal persons](#)
-  [Web change](#)
-  [Submit a request for IT Support](#)

Step 3 Enter the **Summary** of your request

Step 4: Select **Status** and fill in personal details

local person.

Status *

Select your status in university

Student



Person making request

Regd. No *

Phone

Name *

Program *

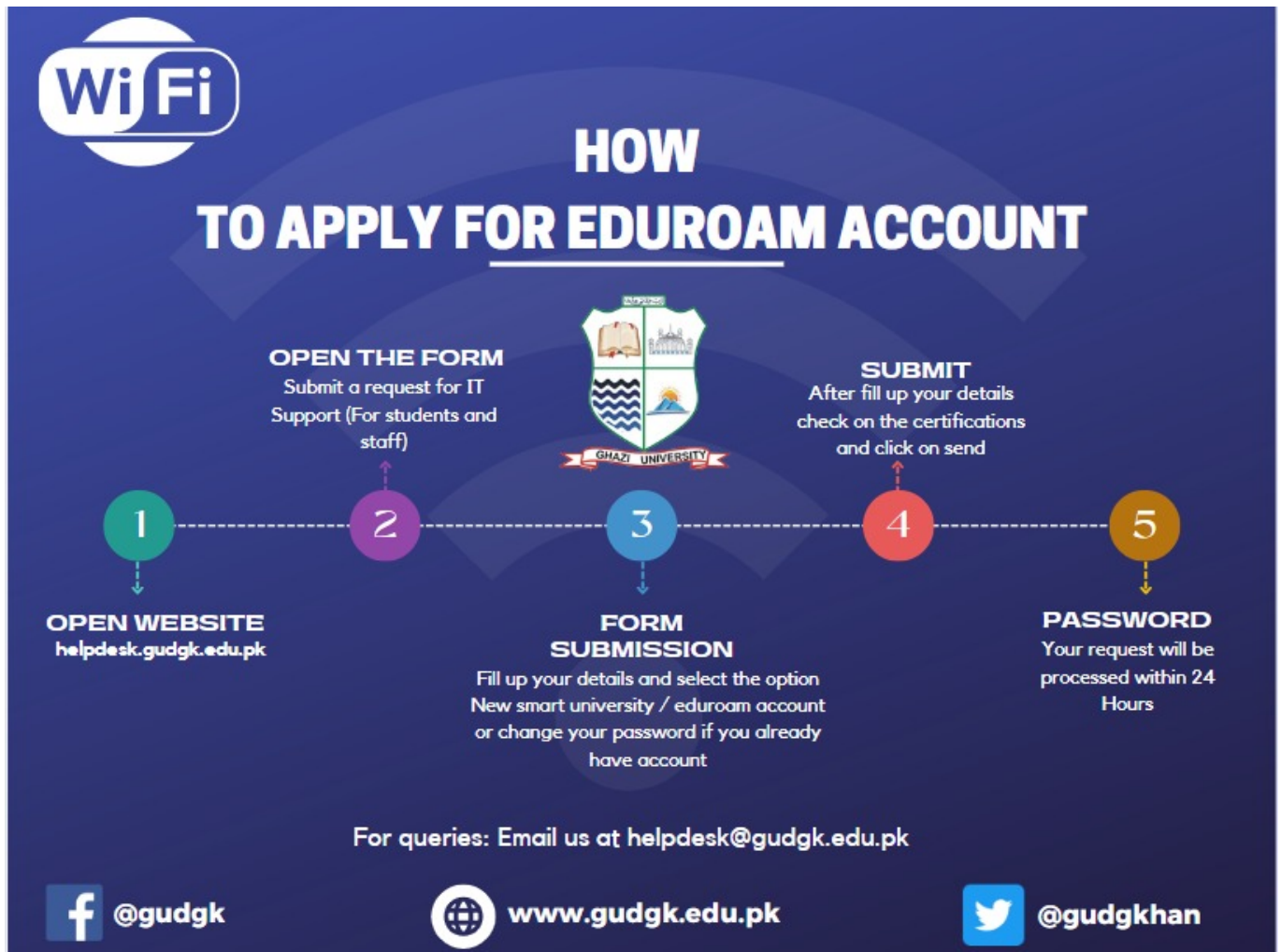
Department *

Step 5: Select the **New Smart University/ Eduroam account**

Request service

- ☐ New Smart University/ Eduroam account
- ☐ New Office 365/ Ms Team account
- ☒ Change password (Office 365/ Ms Team)
- ☐ Change password (Smart University/Eduroam)
- ☐ Students team
- ☐ other

Step 6: Click **Send** button



Note: Please use university email address to access the above mentioned online form