

ELECTRIC VEHICLE DATA ANALYSIS

Total Vehicles
150,422

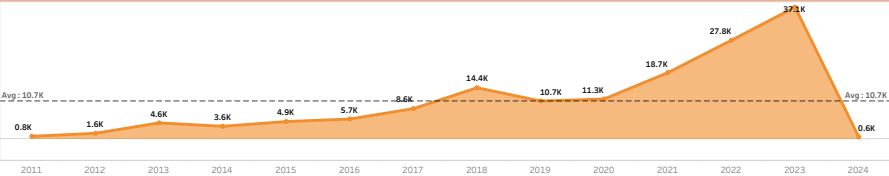
Avg Electric Range
67.83Miles

Total BEV Vehicles
116,750
% of Total : 77.6%


Total PHEV Vehicles
33,672
% of Total : 22.4%



Total Vehicles by Model Year




Total Vehicles by State



© 2024 Mapbox © OpenStreetMap

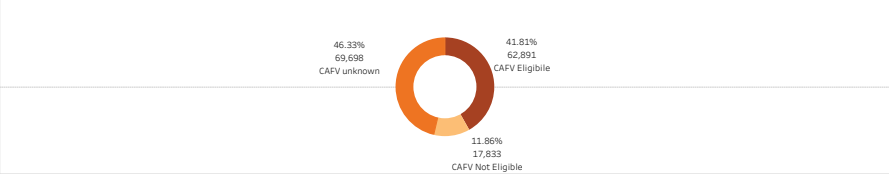


Top 10 Total Vehicles by Make



(CAFV) Eligibility
All

Total Vehicles by CAFV Eligibility



EV Type
All

Model
All

Total Vehicles by Model

Model	Make	EV Type	Total Vehicles	% of Total
MODEL Y	TESLA	BEV	28,502	18.95%
MODEL 3	TESLA	BEV	27,709	18.42%
LEAF	NISSAN	BEV	13,187	8.77%
MODEL S	TESLA	BEV	7,611	5.06%
BOLT EV	CHEVROLET	BEV	5,733	3.81%
MODEL X	TESLA	BEV	5,114	3.40%
VOLT	CHEVROLET	PHEV	4,890	3.25%
ID.4	VOLKSWAGEN	BEV	2,999	1.99%
NIRO	KIA	BEV	1,854	1.23%
		PHEV	1,022	0.68%
PACIFICA	CHRYSLER	PHEV	2,642	1.76%

Top N
10