

4

3

2

1

F

F

E

E

D

D

C

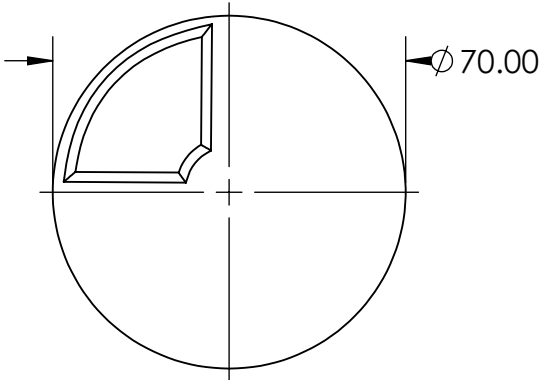
C

B

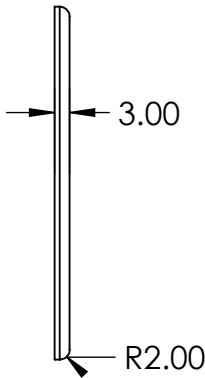
B

A

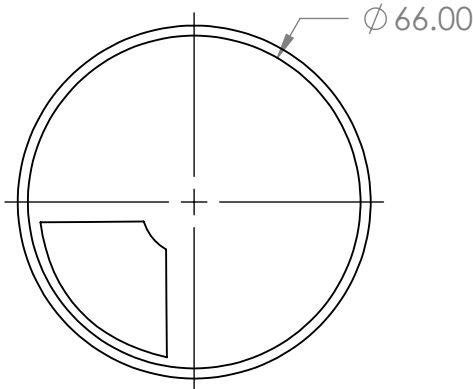
A



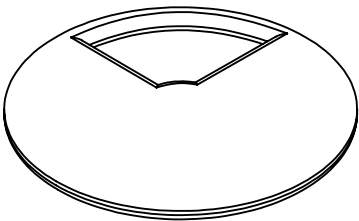
TOP



SIDE



BOTTOM



ISOMETRIC

UNLESS OTHERWISE SPECIFIED: DIMENSIONS ARE IN MILLIMETERS SURFACE FINISH: TOLERANCES: LINEAR: ANGULAR:				FINISH:			DEBURR AND BREAK SHARP EDGES			DO NOT SCALE DRAWING		REVISION																																																																							
<table><tr><td></td><td>NAME</td><td>SIGNATURE</td><td>DATE</td><td></td><td></td><td></td></tr><tr><td>DRAWN</td><td></td><td></td><td></td><td></td><td></td><td></td></tr><tr><td>CHK'D</td><td></td><td></td><td></td><td></td><td></td><td></td></tr><tr><td>APPV'D</td><td></td><td></td><td></td><td></td><td></td><td></td></tr><tr><td>MFG</td><td></td><td></td><td></td><td></td><td></td><td></td></tr><tr><td>Q.A</td><td></td><td></td><td></td><td></td><td></td><td></td></tr><tr><td></td><td></td><td></td><td></td><td></td><td></td><td></td></tr><tr><td></td><td></td><td></td><td></td><td></td><td></td><td></td></tr><tr><td></td><td></td><td></td><td></td><td></td><td></td><td></td></tr></table>												NAME	SIGNATURE	DATE				DRAWN							CHK'D							APPV'D							MFG							Q.A																												TITLE:				DWG NO.				A4	
												NAME	SIGNATURE	DATE																																																																					
											DRAWN																																																																								
											CHK'D																																																																								
											APPV'D																																																																								
MFG																																																																																			
Q.A																																																																																			
WEIGHT:							SCALE:1:2				SHEET 1 OF 1																																																																								

Part1