

# Relatório Executivo de Vendas e Lucratividade - Global Superstore

Distribuição Global de Vendas

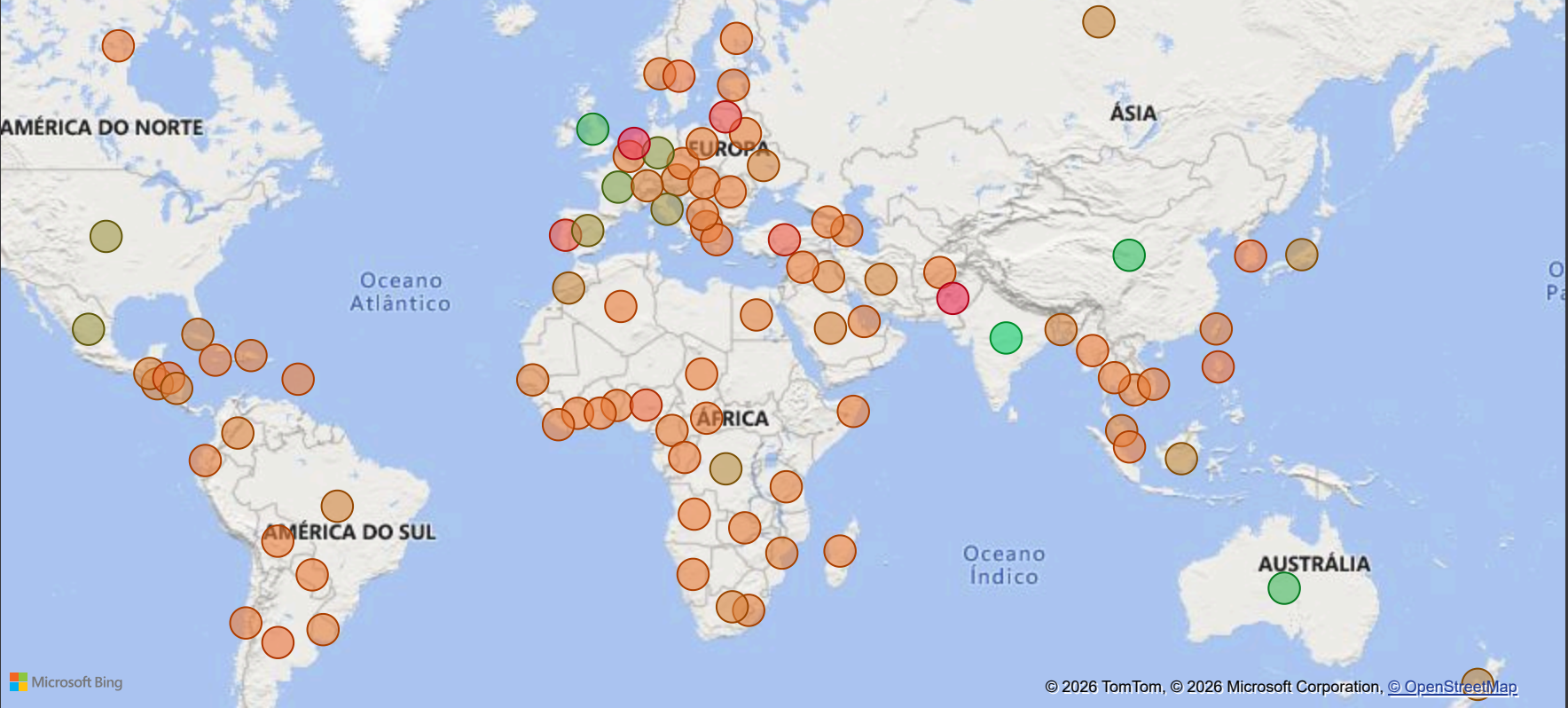
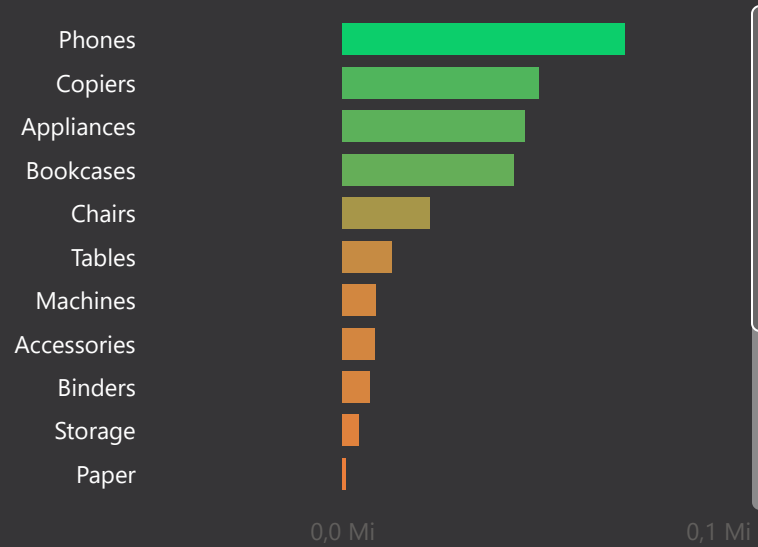
1,71 Mi

Faturamento

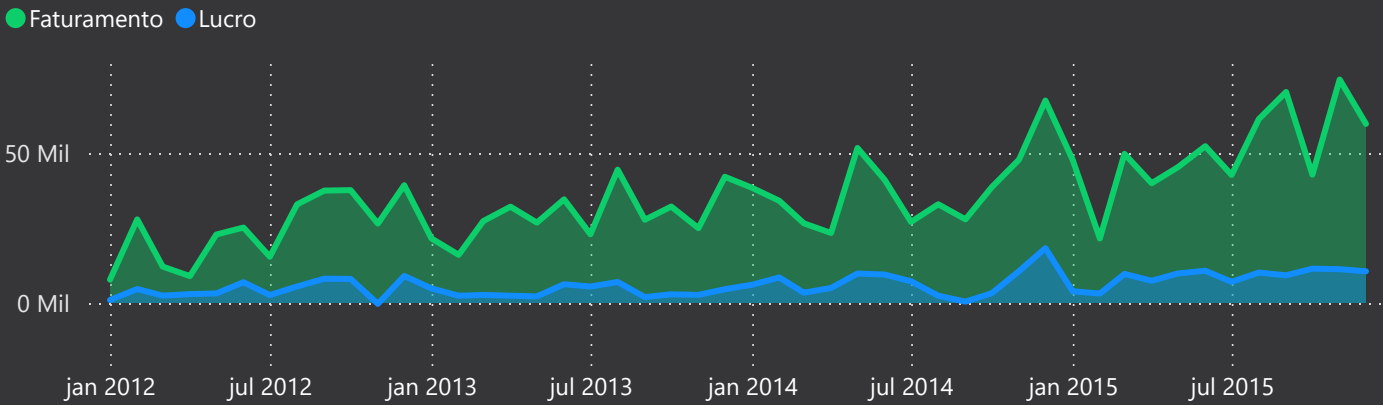
288,92 Mil

Lucro Total

Ranking de Lucratividade por Produto



Evolução Mensal: Vendas vs. Lucro



Sub-Category	Faturamento	Lucro	Desc. Médio
Accessories	36.572,17	8.641,96	6,76%
Appliances	289.711,30	48.518,99	8,79%
Art	904,55	191,87	8,89%
Binders	19.751,19	7.435,09	34,47%
Bookcases	240.688,73	45.483,14	5,23%
Chairs	179.648,44	23.245,88	11,61%
Copiers	231.104,67	52.315,19	4,10%
Envelopes	114,06	42,02	0,00%
Fasteners	513,44	246,47	0,00%
Furnishings	1.862,26	408,24	12,86%
Total	1.710.971,47	288.920,44	9,28%

