

Casos de COVID-19 no mundo

(fev/2020 até jul/2022)



557 Mi

Total de Casos



12.16 Bi

Total de Vacinações

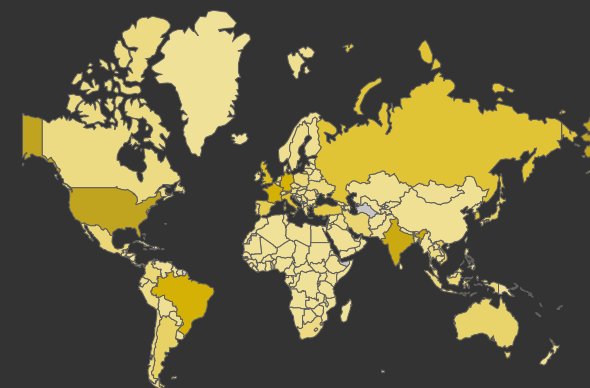


7.9 Bi

População

20.55 Mil


Densidade populacional




Pessoas Vacinadas



Total de Casos



Total de Óbitos



Taxa Positiva

96.33%!
Meta: 5.00%

Novos casos por Data e Localização

País ● United States ● India ● Brazil ● France ● Germany ● United Kingdom ● Italy ● South Korea ● Russia ● Turkey

1 Mi

0 Mi

Jul 2020

Jan 2021

Jul 2021

Jan 2022

Jul 2022

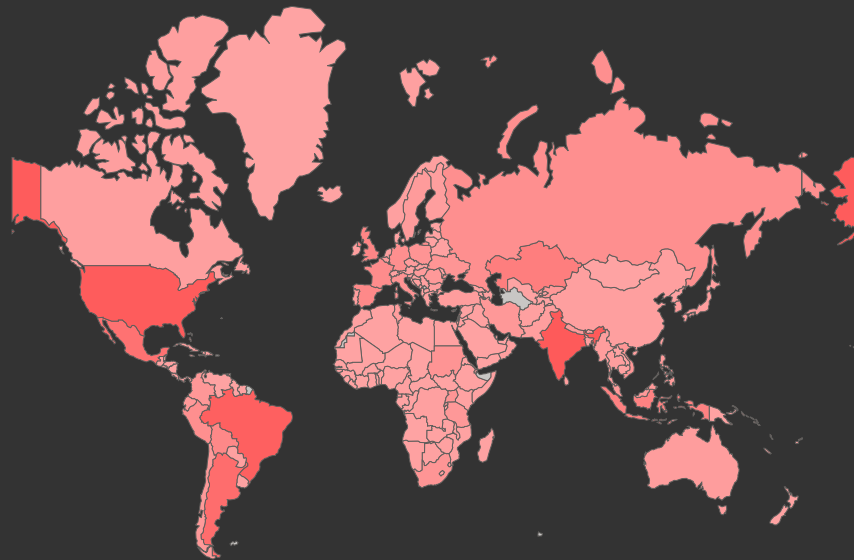
Fonte: ourworldindata.org

Óbitos de COVID-19 no mundo

(fev/2020 até jul/2022)



6.4 Mi
Total de Óbitos

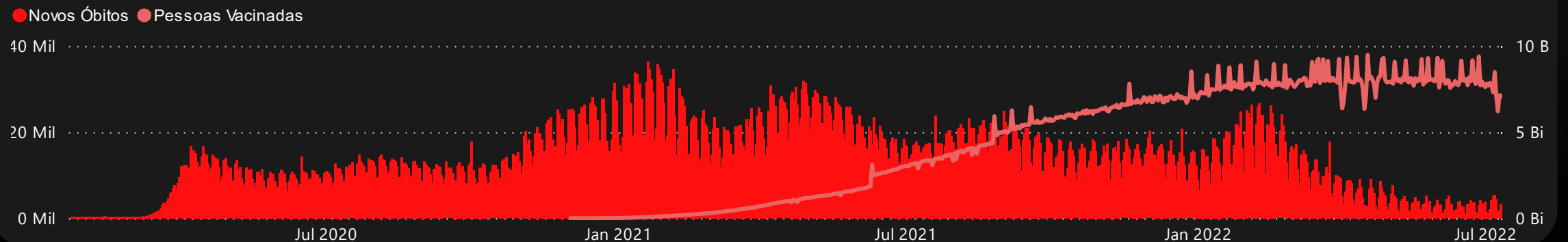


Óbitos por país



9.2 Bi
Total de Testes

Novos Óbitos e Vacinações



Fonte: ourworldindata.org

Vacinações contra COVID-19 no mundo

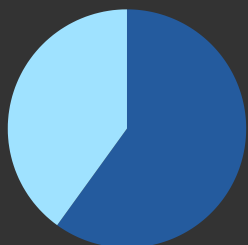
(dez/2020 até jul/2022)



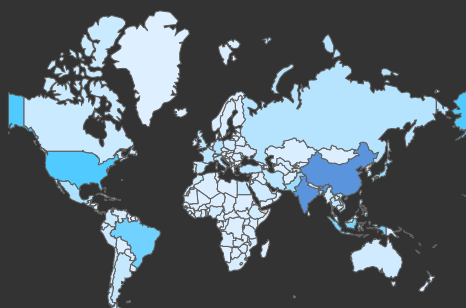
5.3 Bi

Pessoas Vacinadas

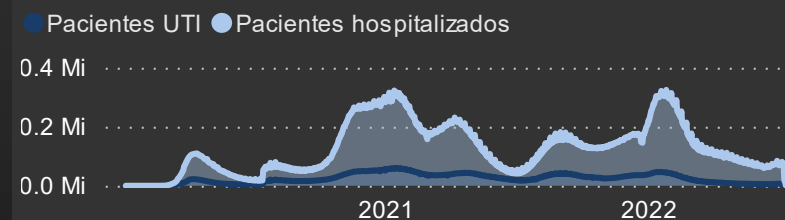
População e Vacinadas



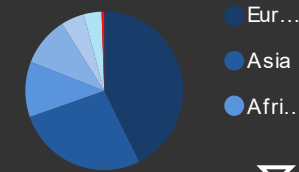
● Popul...
● Vacina...



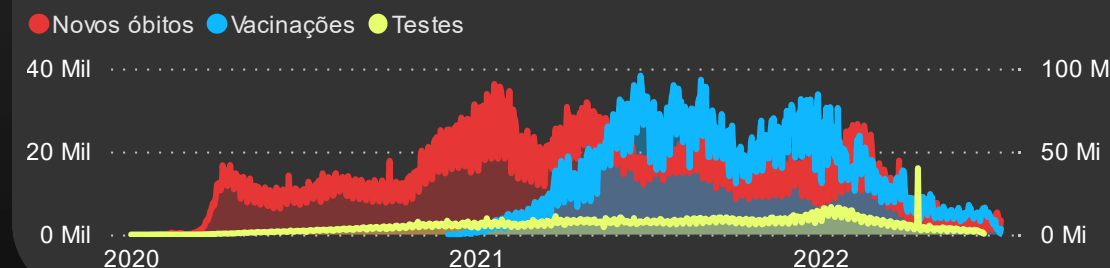
Pacientes UTI e hospitalizados



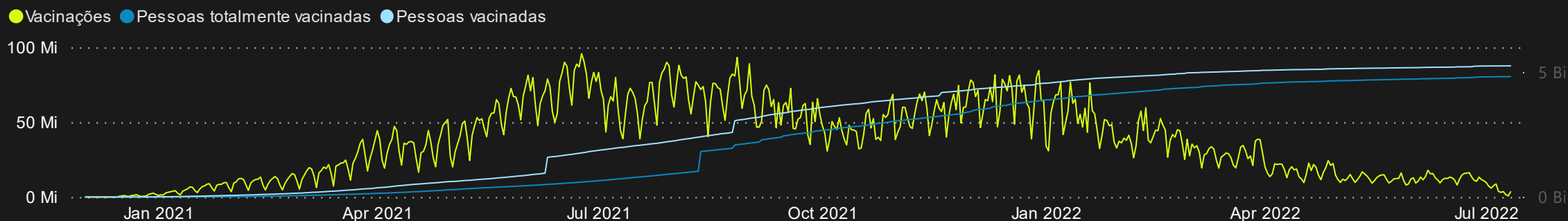
Leitos hospitalares



Novos óbitos, novas vacinções e novos testes



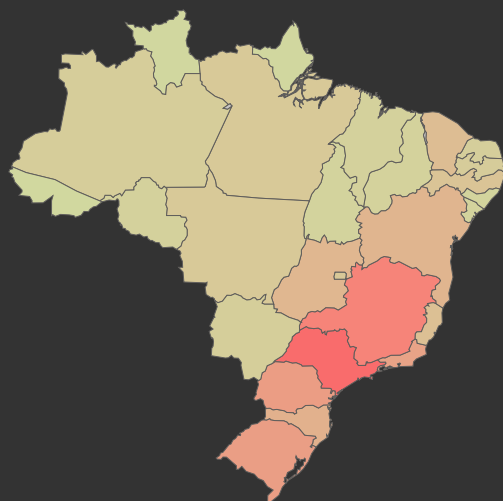
Novas vacinações, pessoas vacinadas e pessoas totalmente vacinadas



COVID-19 no Brasil

(fev/2020 até jul/2022)

Todos



31 Mi

Recuperados

210 Mi

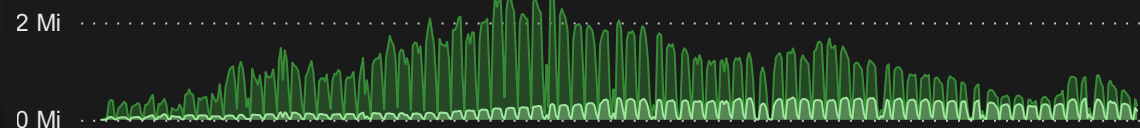
População TCU 2019

472 Mi

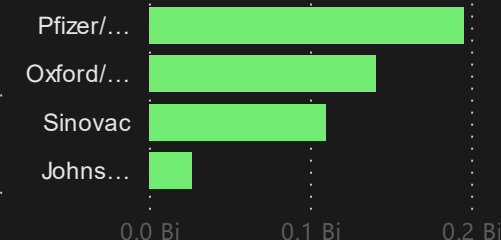
Total de Vacinações

Vacinações

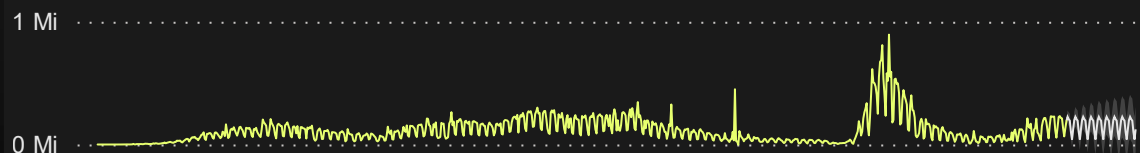
Vacinações Segunda Doses



Contagem de Vacinas



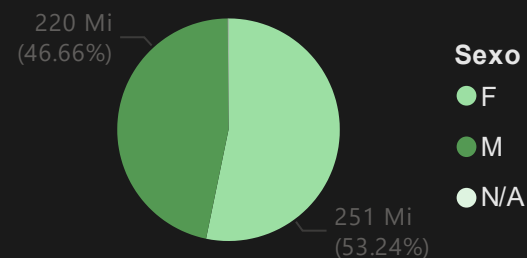
Novos casos



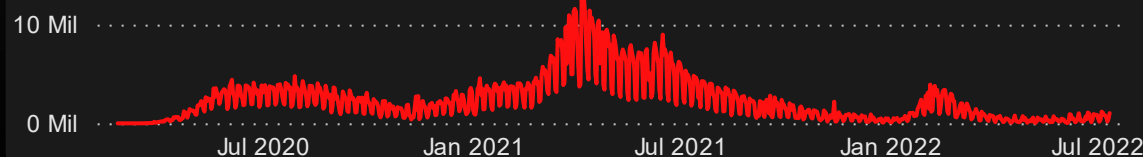
33 Mi

Total de Casos

Vacinações por Sexo



Óbitos durante o tempo



674 Mil

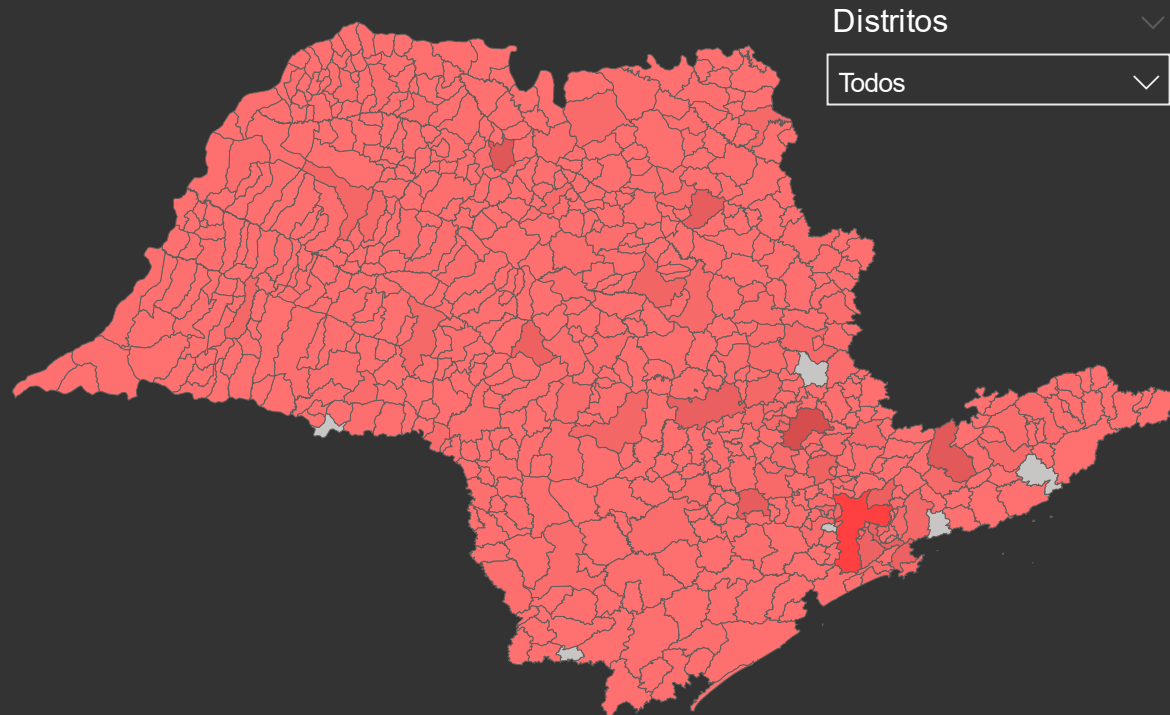
Total de Óbitos

Fonte: covid.saude.gov

COVID-19 no Estado de São Paulo

Casos e Óbitos nos municípios

Visualizar Vacinações



Total Casos e Óbitos

Total Casos SP Total Óbitos ...



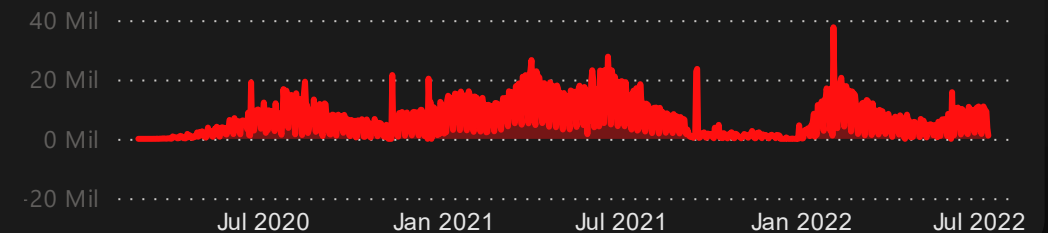
5.80 Mi

Total de Casos

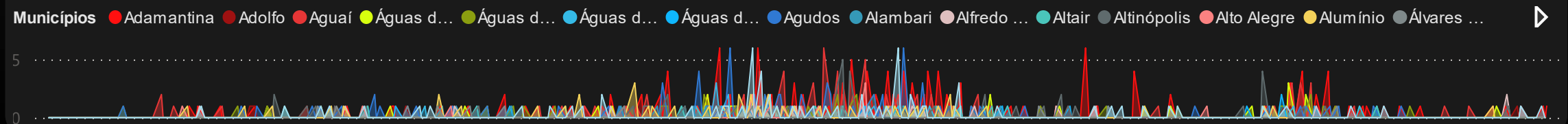
172 Mil

Total de Óbitos

Casos novos por Ano, Mês e Dia



Óbitos novos por Ano, Mês e Dia



Fonte: [seade.gov](https://seade.gov.br)