

Sales Dashboard

\$340

Total Profit In Dollars

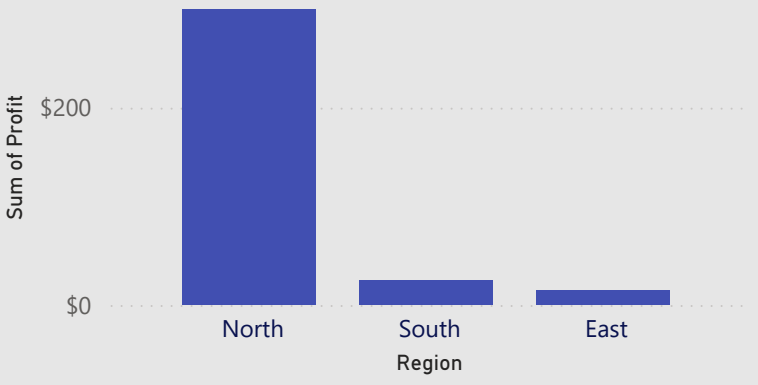
Total Sales by Region

Region	Sum of Sales
East	\$80
North	\$1,200
South	\$125
Total	\$1,405

Product

- ☐ Keyboard
- ☐ Laptop
- ☐ Mouse

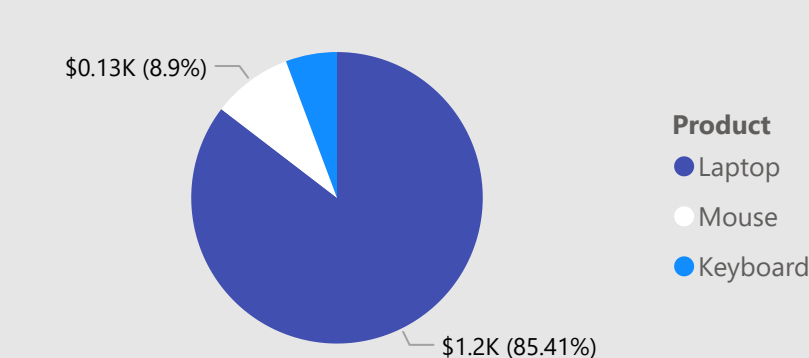
Sum of Profit by Region



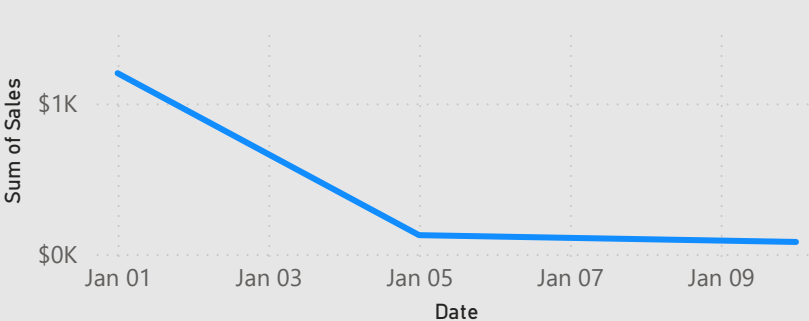
Sum of Profit by Product

Count of OrderID	Product	Sum of Profit
1	Keyboard	\$15
1	Laptop	\$300
1	Mouse	\$25
3		\$340

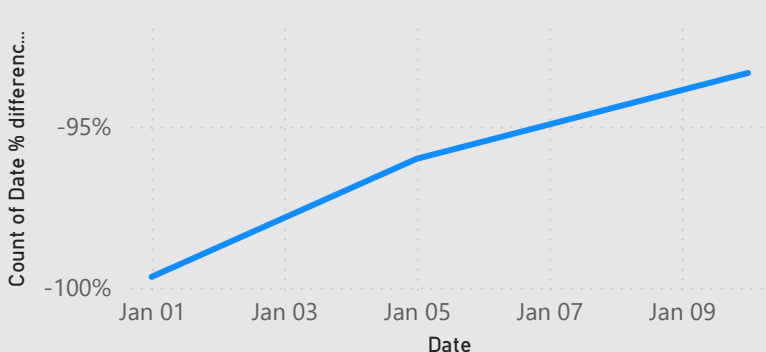
Average of Sales by Product



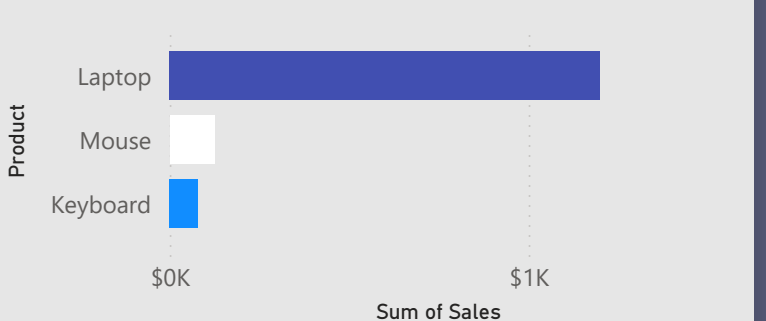
Sales over Date



Count of Date % difference from Sum of Profit by Date



Sales by Product





North

First Region

OrderID	Region	Product	Date	Profit
2001	North	Laptop	Sunday, January 01, 2023	\$300