

HR ANALYTICS DASHBOARD

Department

Human...

Research &...

Sales

Attrition_Count by Gender

Male

Female

90

43

Count of Employee

961

Average of Employee

37

Avg.Income of Emp.

6.3K

Avg.yrs at Comp.

6.9

Attrition_Count

133

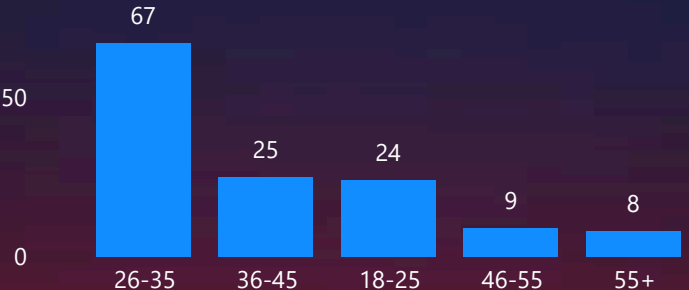
Attrition by EducationField

Technical Degree
15%

Life Sciences
44%

Medical 35%

Attrition by AgeGroup



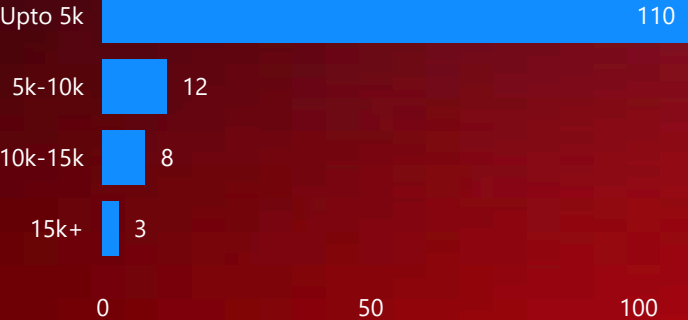
JobRole

1 2 3 4 Total

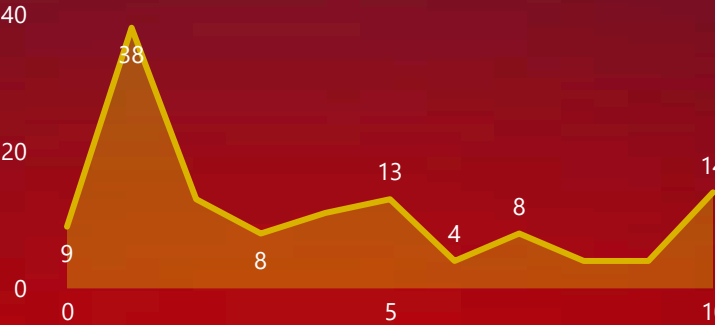
Healthcare Representative
Laboratory Technician
Manager
Manufacturing Director
Research Director
Research Scientist
Total

2 2 1 4 9
20 8 21 13 62
1 1 1 3
2 2 4 2 10
1 1 2
13 10 15 9 47
38 24 43 28 133

Attrition by SalarySlab



Attrition by AgeGroup



Attrition by SalarySlab

