

Super Store Sales Dashboard

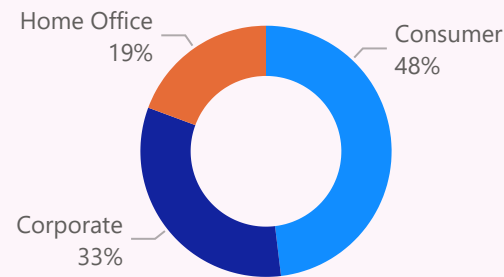
Central

East

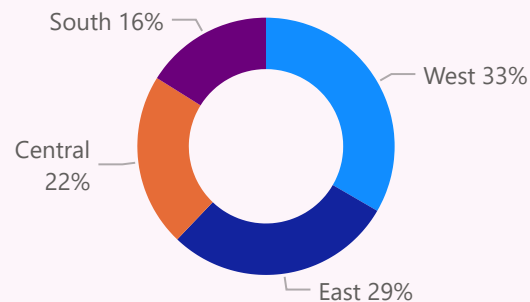
South

West

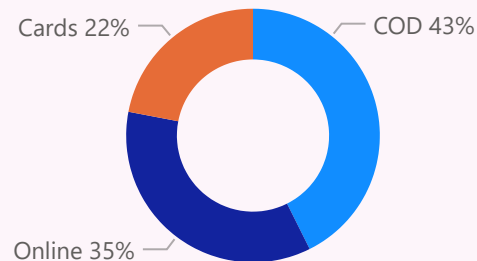
Sales by Segment



Sales by Region



Sales by Payment Mode



Sales

1.6M

Profit

175K

Orders

22K

Ship Days

4

Monthly Sales by YoY

Year ● 2019 ● 2020

0.2M

0.0M

January February March April May June July August September October November December

Sales by Category

Office S...

Technol...

Furniture

0.0M

0.5M

Monthly Profit by YoY

Year ● 2019 ● 2020

20K

0K

January February March April May June July August September October November December

Sales by Ship Mode

Standar...

Second ...

First Class

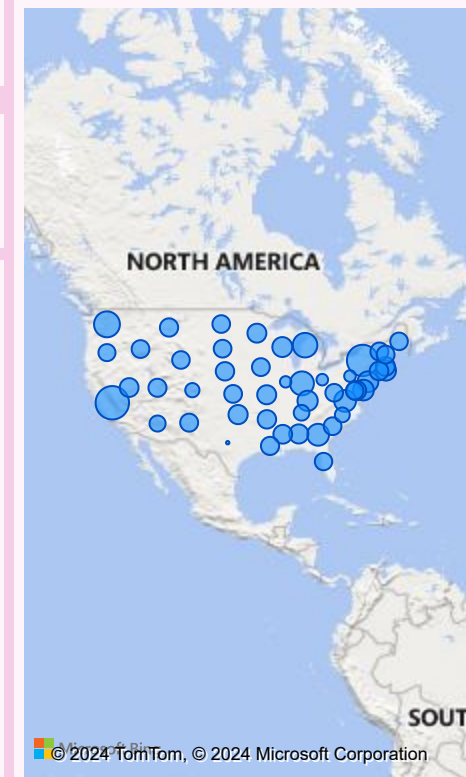
Same Day

0.0M

0.5M

1.0M

Profit and Sales by State



Sales by Sub-Category

Phones

Chairs

Binders

Storage

Access...

Tables

Paper

Furnis...

Machi...

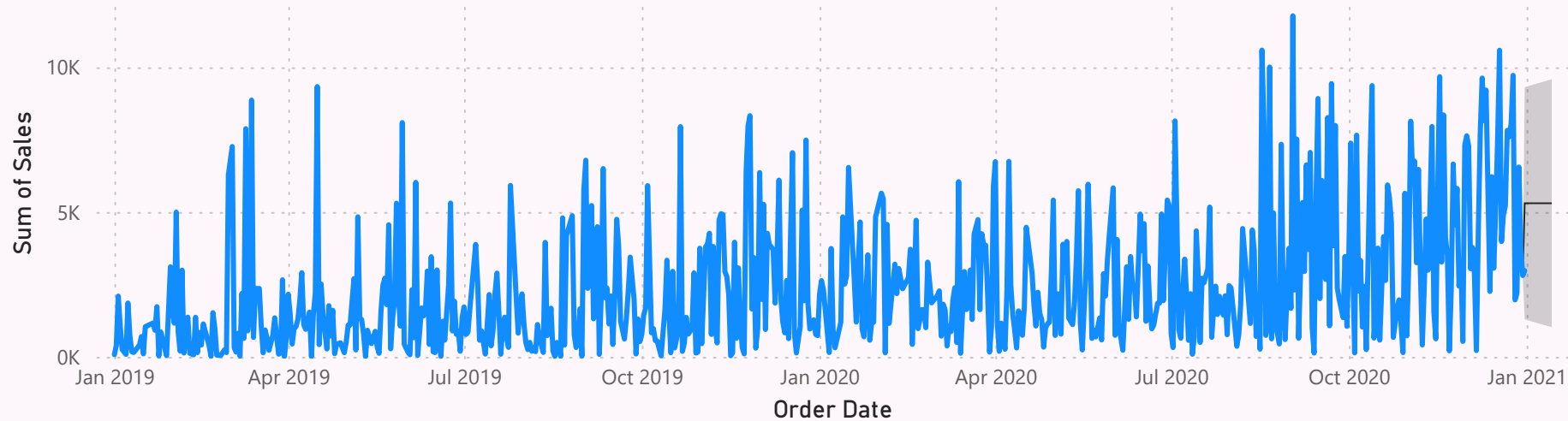
0.0M

0.1M

0.2M

Super Store Sales Forecast - 15 Days Forecast

Sales forecast



Sales forecast - 15 days



Sales by State

