

Credit Card Transaction Report

Revenue

13M

Total Trans Amount

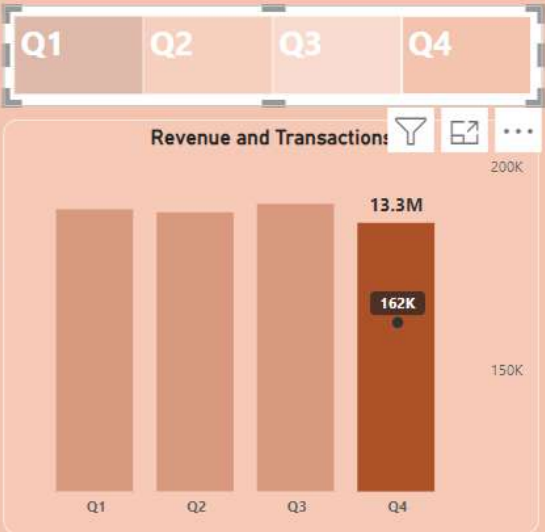
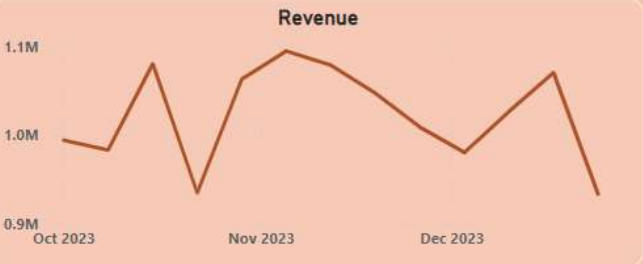
11M

Interest Earned

1.9M

Transactions

162K



Week Start Date

All

M

F

Low

Med

High

Revenue by Use Chip

Swipe

9M

Chip

4M

Online

1M

Revenue by Card_Category

Blue

11M

Silver

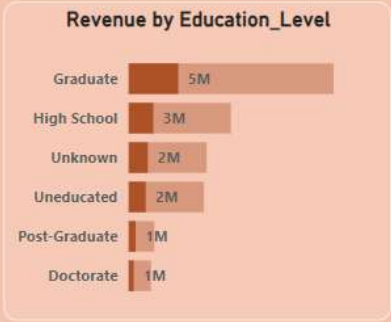
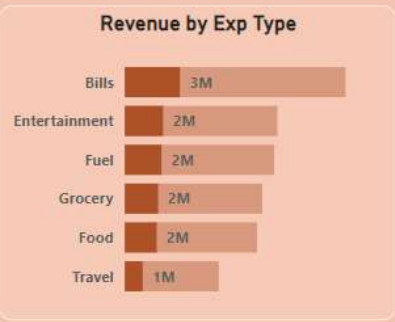
1M

Gold

1M

Platinum

0M



Credit Card Transaction Report

Revenue

14M

Total Trans Amount

11M

Interest Earned

1.9M

Transactions

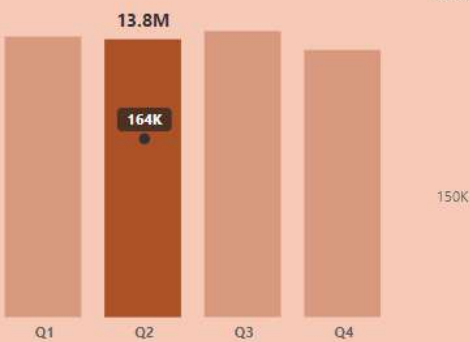
164K

Revenue



Q1 Q2 Q3 Q4

Revenue and Transactions




Week Start Date

All

M F

Low Med High

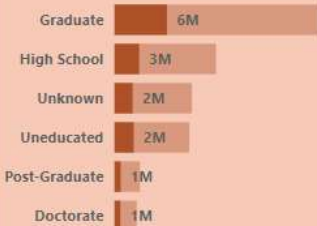
Revenue by Use Chip



Revenue by Exp Type




Revenue by Education_Level



Revenue by Customer_Job



Revenue by Card_Category



Credit Card Customer Report

Q2

Week Start Date

Sunday, May 21, 2023

☐ Sunday, April 16, 2023

☐ Sunday, April 23, 2023

☐ Sunday, April 30, 2023

☐ Sunday, May 07, 2023

☐ Sunday, May 14, 2023

☒ Sunday, May 21, 2023

☐ Sunday, May 28, 2023

Revenue

1M

Income

12M

Interest Earned

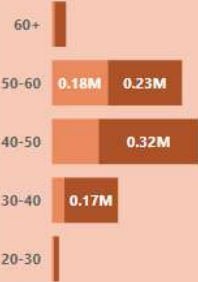
159....

CSS

2.19



Revenue by Age Group



M

772K

F

376K

Customer_Job	Sum of Revenue	Sum of Revenue	Sum of Revenue
Businessman	357963		
White-collar	277005	2841613	31,009
Blue-collar	154655	1608855	21,740
Selfemployeed	147782	1410699	20,609
Govt	126041	1334066	19,565
Retirees	84423	968137	12,621

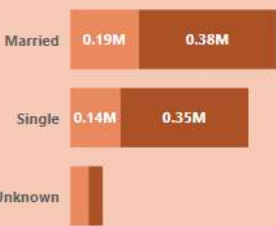
Revenue by State



Revenue by Dependent



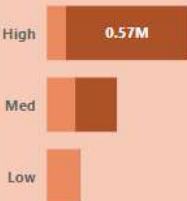
Revenue by Martial Status



Revenue by Education_Level

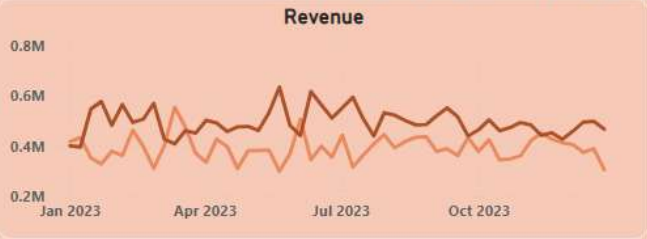


Revenue by Income Group



Credit Card Customer Report

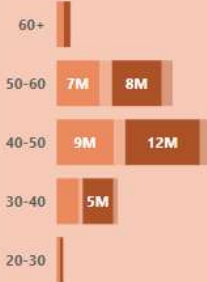
Revenue 46M Income 479M Interest Earned 6.5M CSS 3.19



Q1 Q2 Q3 Q4

Week Start Date
All

Revenue by Age Group

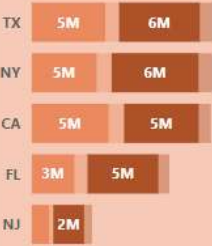


M 26M F 20M

Blue Gold Plati... Silver

Customer_Job	Sum of Revenue	Sum of Income	Sum of Interest_Earne
Businessman	11532852	122263419	1,672,015
White-collar	8612559	89814630	1,222,384
Govt	7448613	81720809	1,057,422
Selfemployeed	7801397	71304986	1,056,306
Blue-collar	6401617	67142033	882,560
Retirees	4342360	46571534	605,201

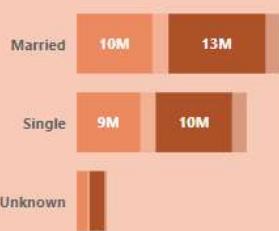
Revenue by State



Revenue by Dependent



Revenue by Martial Status



Revenue by Education_Level



Revenue by Income Group



Credit Card Transaction Report

Q2

Revenue1M

Total Trans Amount900K

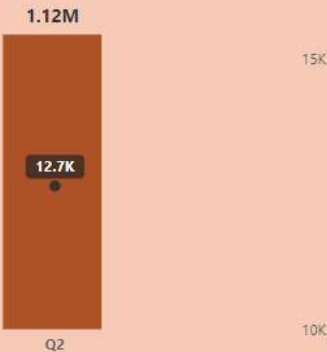
Interest Earned159....

Transactions13K

Revenue



Revenue and Transactions

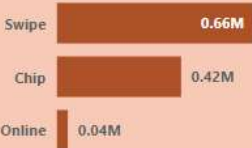


Week Start Date

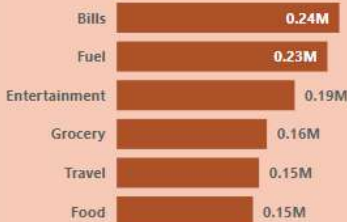
Sunday, June 18, 2023

- ☐ Sunday, May 21, 2023
- ☐ Sunday, May 28, 2023
- ☐ Sunday, June 04, 2023
- ☐ Sunday, June 11, 2023
- ☒ Sunday, June 18, 2023
- ☐ Sunday, June 25, 2023
- ☐ Sunday, July 02, 2023

Revenue by Use Chip



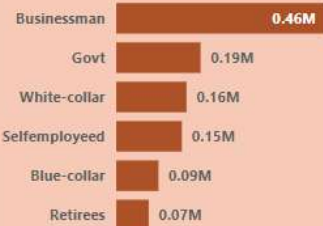
Revenue by Exp Type



Revenue by Education_Level



Revenue by Customer_Job



Revenue by Card_Category



Credit Card Customer Report

Q1

Q2

Q3

Q4

Week Start Date

All

Revenue

55M

Income

576M

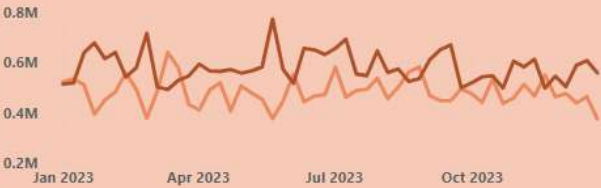
Interest Earned

7.8M

CSS

3.19

Revenue



Revenue by Age Group



M

30M

F

25M

Blue

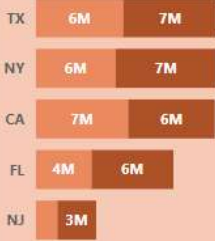
Gold

Plati...

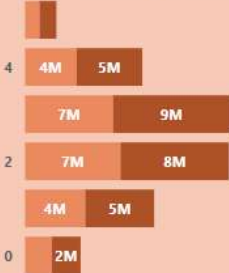
Silver

Customer_Job	Sum of Revenue	Sum of Income	Sum of Interest_Earne
Businessman	17387832	186959919	2,539,390
White-collar	10114656	103930055	1,441,074
Govt	8111701	88773989	1,160,016
Selfemployeed	8261758	75313288	1,119,742
Blue-collar	6904279	72262158	952,801
Retirees	4535184	48675030	630,359

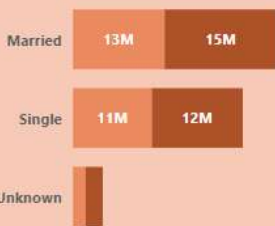
Revenue by State



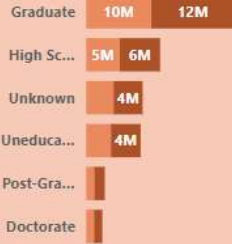
Revenue by Dependent



Revenue by Martial Status



Revenue by Education_Level



Revenue by Income Group



Credit Card Transaction Report

Revenue

16M

Total Trans Amount

13M

Interest Earned

2.2M

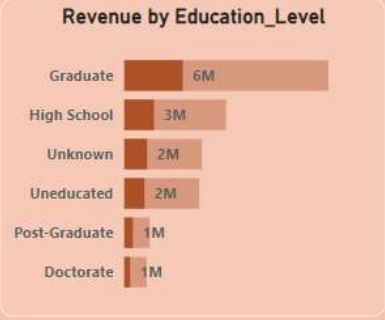
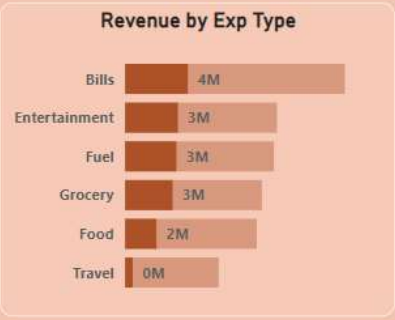
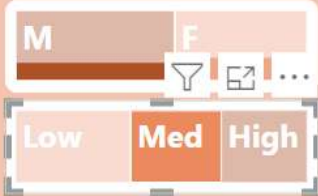
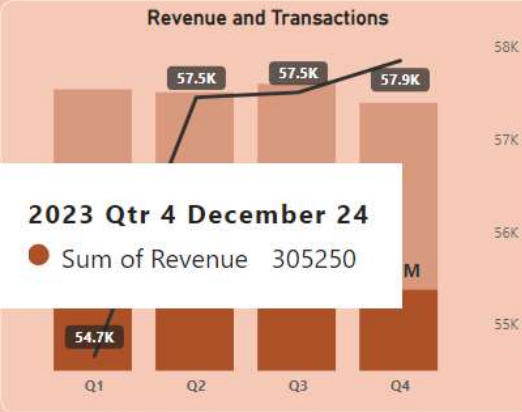
Transactions

227K

Q1Q2Q3Q4

Week Start Date

All



Credit Card Transaction Report

Revenue

14M

Total Trans Amount

11M

Interest Earned

2.0M

Transactions

167K

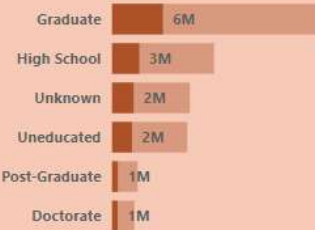
Revenue



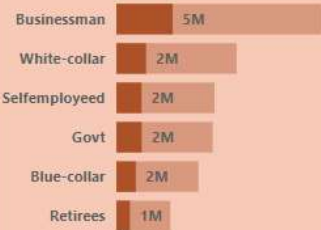
Revenue by Exp Type



Revenue by Education_Level



Revenue by Customer_Job



Week Start Date

All

M


F

Low

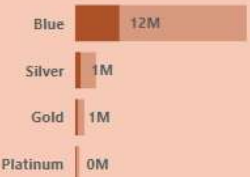
Med

High

Revenue by Use Chip

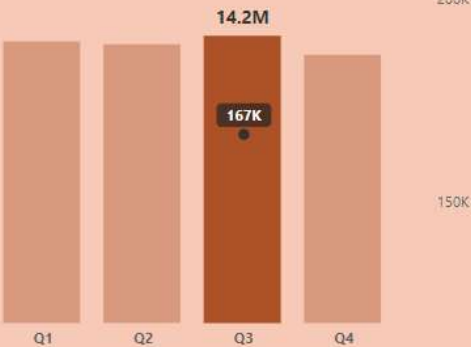


Revenue by Card_Category



Q1 Q2 Q3 Q4

Revenue and Transactions



Credit Card Transaction Report

Revenue

14M

Total Trans Amount

11M

Interest Earned

2.0M

Transactions

163K

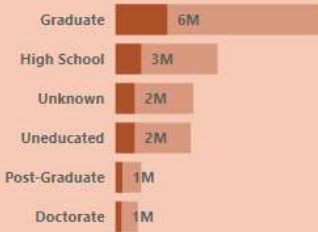
Revenue



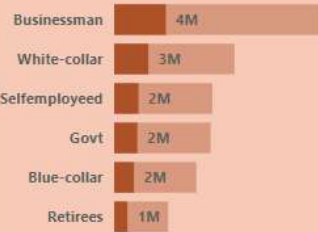
Revenue by Exp Type



Revenue by Education_Level



Revenue by Customer_Job



Week Start Date

All

M


F

Low


Med

High

Revenue by Use Chip



Revenue by Card_Category



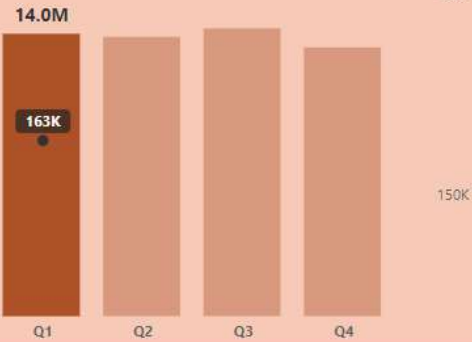
Q1

Q2

Q3

Q4

Revenue and Transactions



Credit Card Transaction Report

Revenue

55M

Total Trans Amount

45M

Interest Earned

7.8M

Transactions

656K

Q1

Q2

Q3

Q4

Week Start Date

All

M

F

Low

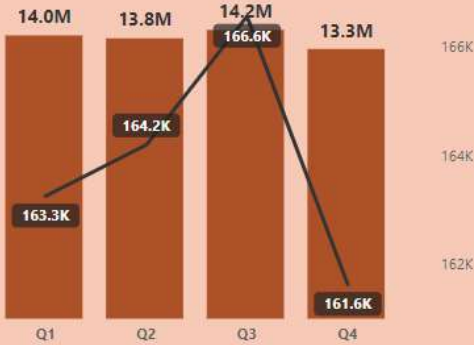
Med

High

Revenue



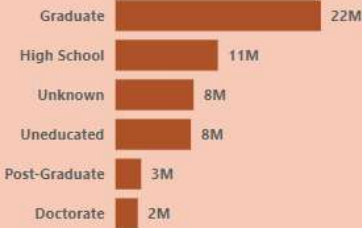
Revenue and Transactions



Revenue by Exp Type



Revenue by Education_Level



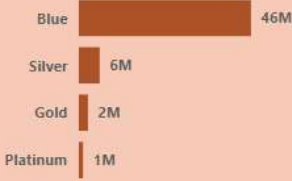
Revenue by Customer_Job



Revenue by Use Chip



Revenue by Card_Category



Credit Card Customer Report

Revenue

14M

Income

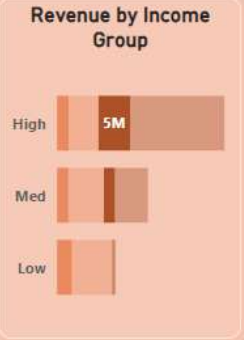
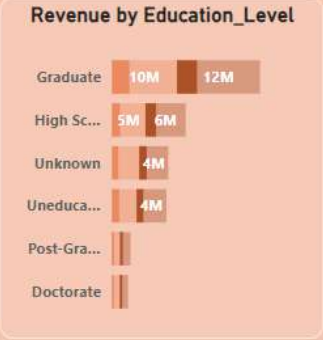
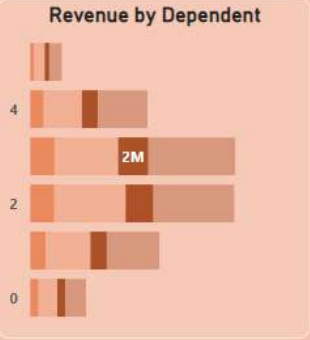
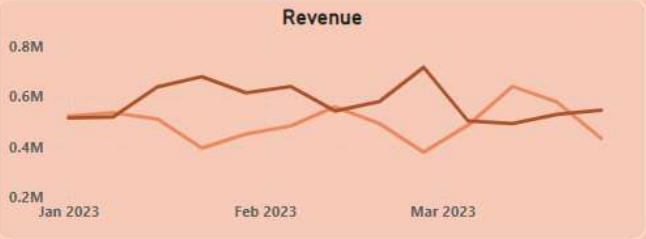
145M

Interest Earned

2.0M

CSS

2.13



Q1

Q2

Q3

Q4

Week Start Date

All

Revenue by Age Group

M

F

8M

6M

Blue

Gold

Plati...

Silver

Customer_Job	Sum of Revenue	Sum of Income	Sum of Interest_Earne
Businessman	4342778	46710017	634,347
White-collar	2870990	29038818	408,816
Govt	1946249	21244175	269,290
Selfemployeed	2036440	18491781	271,788
Blue-collar	1658851	17152819	225,925
Retirees	1109056	11906774	153,860