

# BANK LOAN REPORT | SUMMARY



Summary

Overview

Details

## STATE

All

## GRADE

All

## PURPOSE

All

Total Loan Application

38.6K

MTD

4.3K

MoM

6.9%

Total Funded Amount

\$435.8M

MTD

\$54.0M

MoM

13%

Total Amount Received

\$473.1M

MTD

\$58.1M

MoM

15.8%

Avg Interest Rate

12.0%

MTD

12.4%

MoM

3.5%

Avg DTI

13.3%

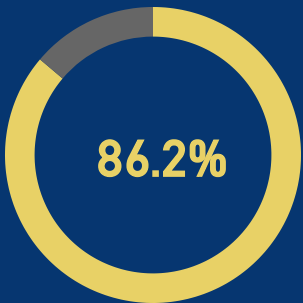
MTD

13.7%

MoM

2.7%

## GOOD LOAN ISSUED



Good Loan Application

33K

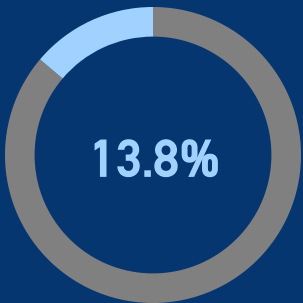
Good Loan Funded Amount

\$370.2M

Good Loan Received Amount

\$435.8M

## BAD LOAN ISSUED



Bad Loan Application

5K

Bad Loan Funded Amount

\$65.5M

Bad Loan Received Amount

\$37.3M

## LOAN STATUS

loan_status	Toal Loan Application	Total Amount Received	Total Funded Amount	MTD Funded Amount	MTD Total Amount Received	Avg DTI	Avg interest Rate
Current	1098	\$24,199,914	\$18,866,500	\$3,946,625	\$4,934,318	14.72%	15.10%
Charged Off	5333	\$37,284,763	\$65,532,225	\$8,732,775	\$5,324,211	14.00%	13.88%
Fully Paid	32145	\$411,586,256	\$351,358,350	\$41,302,025	\$47,815,851	13.17%	11.64%
Total	38576	\$473,070,933	\$435,757,075	\$53,981,425	\$58,074,380	13.33%	12.05%

# BANK LOAN REPORT | SUMMARY



Summary

Overview

Details

Select Measure

Toal Loan Application

STATE

All

GRADE

All

GOOD VS BAD LOAN

All

Total Loan Application

38.6K

MTD

4.3K

MoM

6.9%

Total Funded Amount

\$435.8M

MTD

\$54.0M

MoM

13%

Total Amount Received

\$473.1M

MTD

\$58.1M

MoM

15.8%

Avg Interest Rate

12.0%

MTD

12.4%

MoM

3.5%

Avg DTI

13.3%

MTD

13.7%

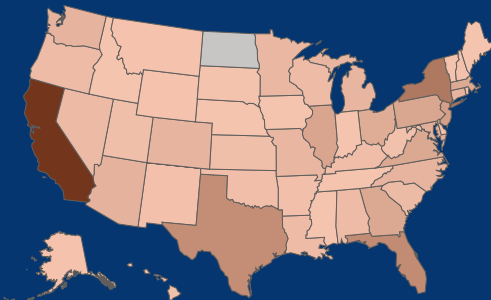
MoM

2.7%

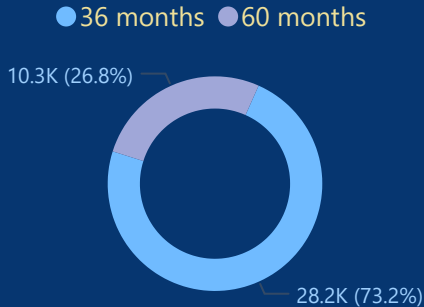
Toal Loan Application by Month



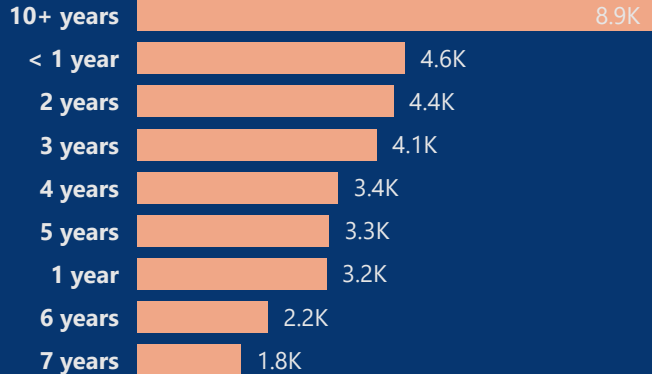
Toal Loan Application by State



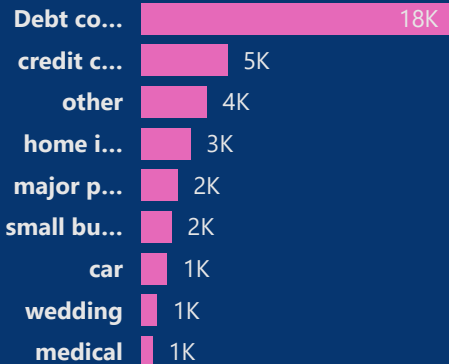
Toal Loan Application by Term



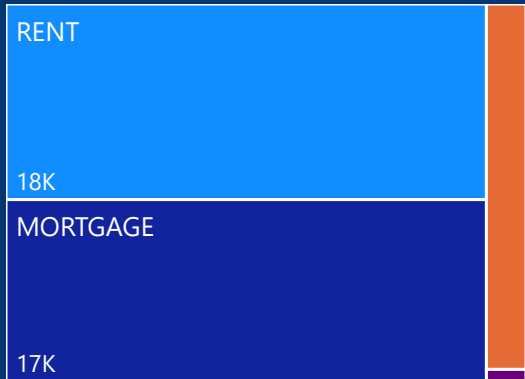
Toal Loan Application by Employee Length



Toal Loan Application by Purpose



Toal Loan Application by Home Ownership



# BANK LOAN REPORT | SUMMARY



- Summary
- Overview
- Details

## STATE

All

## GRADE

All

## GOOD VS BAD LOAN

All

Total Loan Application

38.6K

MTD

4.3K

MoM

6.9%

Total Funded Amount

\$435.8M

MTD

\$54.0M

MoM

13%

Total Amount Received

\$473.1M

MTD

\$58.1M

MoM

15.8%

Avg Interest Rate

12.0%

MTD

12.4%

MoM

3.5%

Avg DTI

13.3%

MTD

13.7%

MoM

2.7%

ID	Purpose	Home Ownership	Grade	Sub Grade	Issue Date	Funded Amount	Int Rate	Installment	Amount Received
61390	credit card	MORTGAGE	A	A5	10 February 2021	\$4,000	0.08	125.13	\$4,452
67503	Debt consolidation	MORTGAGE	A	A4	09 October 2021	\$10,000	0.09	316.11	\$11,280
68163	small business	MORTGAGE	A	A3	10 February 2021	\$3,000	0.07	92.82	\$3,342
68381	Debt consolidation	RENT	A	A5	08 March 2021	\$6,625	0.09	209.54	\$7,542
69001	credit card	MORTGAGE	A	A5	09 September 2021	\$15,000	0.09	476.58	\$17,136
69251	other	MORTGAGE	A	A3	08 May 2021	\$6,000	0.08	188.02	\$6,784
69828	other	OWN	A	A5	08 March 2021	\$15,000	0.09	474.42	\$17,208
69990	credit card	RENT	A	A5	10 February 2021	\$15,500	0.08	484.85	\$17,438
84918	other	MORTGAGE	A	A2	07 September 2021	\$5,000	0.07	155.38	\$5,200
88854	house	RENT	A	A2	07 August 2021	\$5,000	0.07	155.38	\$5,174
90376	other	MORTGAGE	A	A2	07 July 2021	\$5,000	0.07	155.38	\$5,174
90395	Debt consolidation	MORTGAGE	A	A4	07 July 2021	\$5,000	0.08	156.84	\$5,272
90966	home improvement	MORTGAGE	A	A2	07 July 2021	\$5,000	0.07	155.38	\$5,174
92187	home improvement	MORTGAGE	A	A4	07 July 2021	\$2,500	0.08	78.42	\$2,823
92440	vacation	MORTGAGE	A	A2	07 July 2021	\$5,000	0.07	155.38	\$5,594
92507	credit card	OWN	A	A2	07 July 2021	\$5,000	0.07	155.38	\$5,594
92676	home improvement	MORTGAGE	A	A4	07 July 2021	\$5,000	0.08	156.84	\$5,646
93061	Debt consolidation	MORTGAGE	A	A2	07 July 2021	\$5,000	0.07	155.38	\$5,594
96844	credit card	MORTGAGE	A	A5	07 July 2021	\$5,300	0.08	167.02	\$6,013