





Swap 

 ETH ▾

0.0

Balance: 0.9775 ETH (Max)



 USDC ▾

0.0

Balance: 0 USDC

Please select a pair and enter amount

Swap



 ETH ▾

0.10

Balance: 0.9775 ETH (Max)



 USDC ▾

430.23

Balance: 0 USDC

Show Swap Fees

Charts

0.10

↓

430.23

Show Swap Fees

00:00 04:00 08:00 12:00 16:00 21:00

this month

\$90

\$100

	Jan	Feb	Mar	Apr	May	Jun	Jul	Aug	Sep	Oct
--	-----	-----	-----	-----	-----	-----	-----	-----	-----	-----



















1

\$130

1	Feb	Mar	Apr	May	Jun	Jul	Aug	Sep	Oct	Nov	Dec
---	-----	-----	-----	-----	-----	-----	-----	-----	-----	-----	-----



















1

Options  

#	Pool	TVL ↓
1	  USDC/ETH 0.3%	\$341.32m 
2	  WBTC/ETH 0.3%	\$328.85m 
3	  USDC/ETH 0.05%	\$171.91m 
4	  ETH/USDT 0.3%	\$162.14m 
5	  WBTC/ETH 0.05%	\$141.36m 
6	  DAI/USDC 0.05%	\$137.94m 

2020

Please select a pair (for 1 ETH worth of swap)

#	Pool	TVL ↓
1	  USDC/ETH 0.3%	\$341.32m 
2	  WBTC/ETH 0.3%	\$328.85m 
3	  USDC/ETH 0.05%	\$171.91m 
4	  ETH/USDT 0.3%	\$162.14m 
5	  WBTC/ETH 0.05%	\$141.36m 
6	  DAI/USDC 0.05%	\$137.94m 

2020

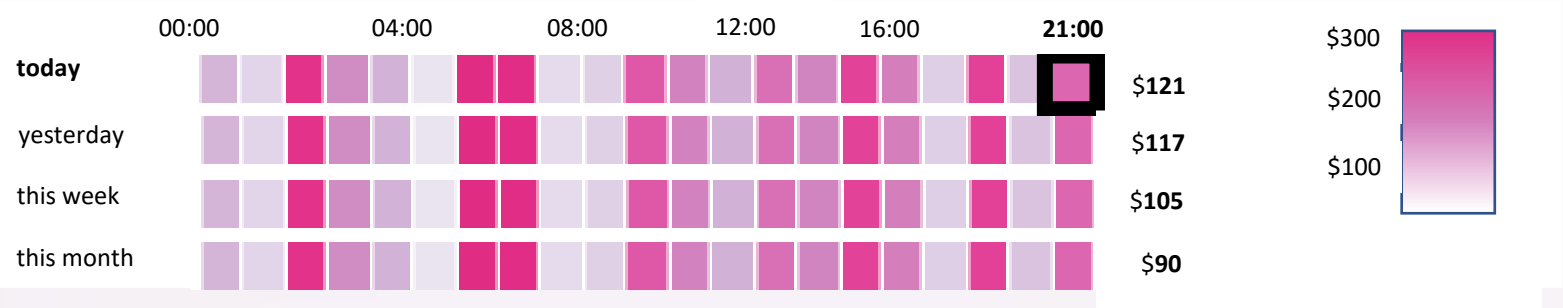
Show Swap Fees

#	Pool	TVL ↓
1	USDC/ETH 0.3%	\$341.32m
2	WBTC/ETH 0.3%	\$328.85m
3	USDC/ETH 0.05%	\$171.91m
4	ETH/USDT 0.3%	\$162.14m
5	WBTC/ETH 0.05%	\$141.36m
6	DAI/USDC 0.05%	\$137.94m

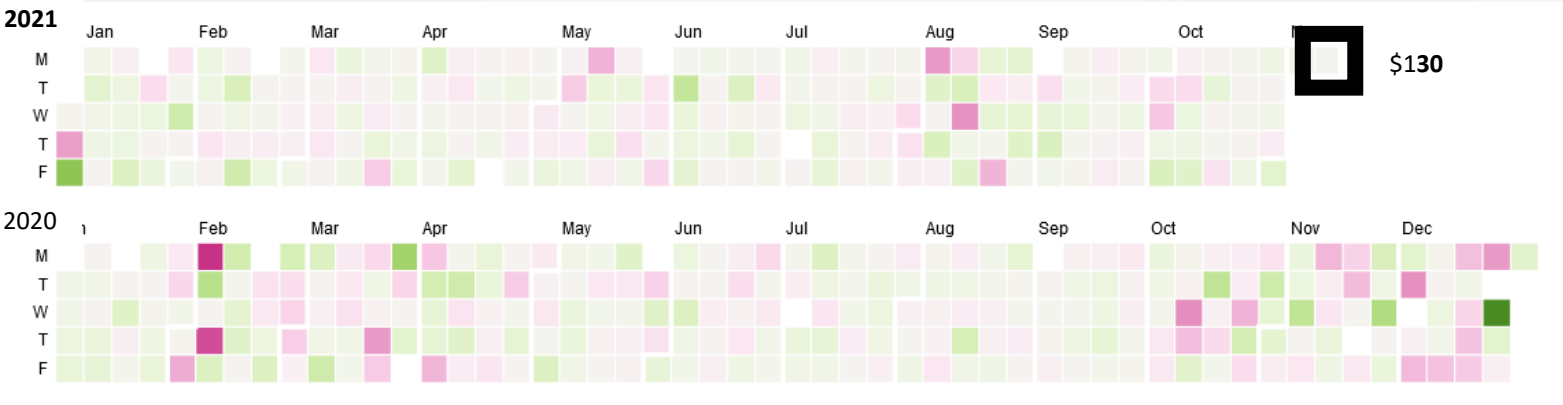
Show Swap Fees

Options ▼

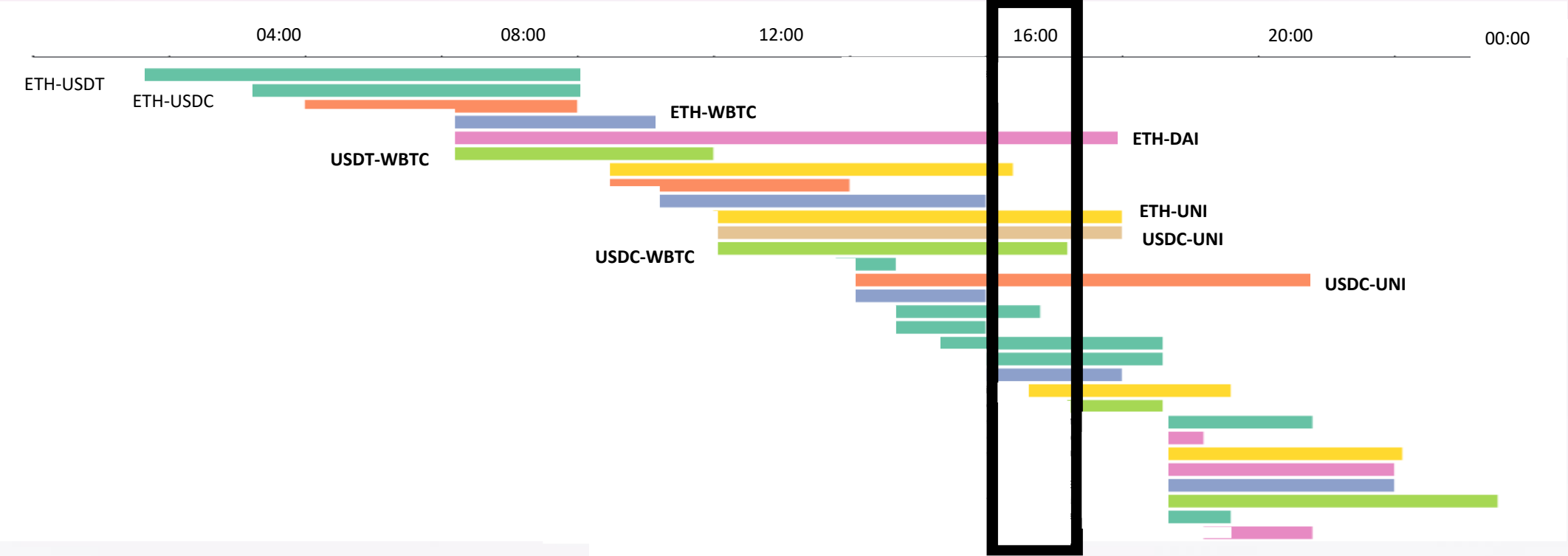
by Hour



by Day

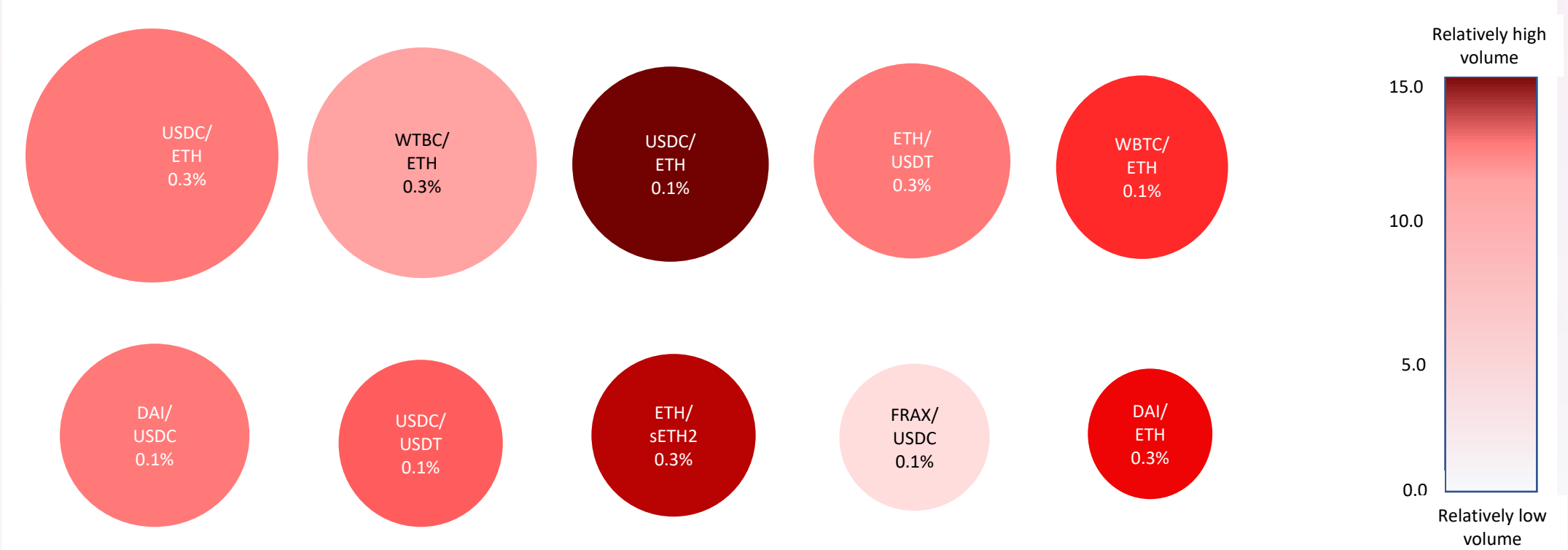


Lowest gas prices vs. Hours



Swap Fees Pools Favorites Charts

TVL - Total value locked (size); (Weekly Volume)/(TVL) ratio (color)



← Previous Chart

Next Chart →

Weekly Volume vs. Date

- USDC/ETH 0.3%

WTBC/ETH 0.3%

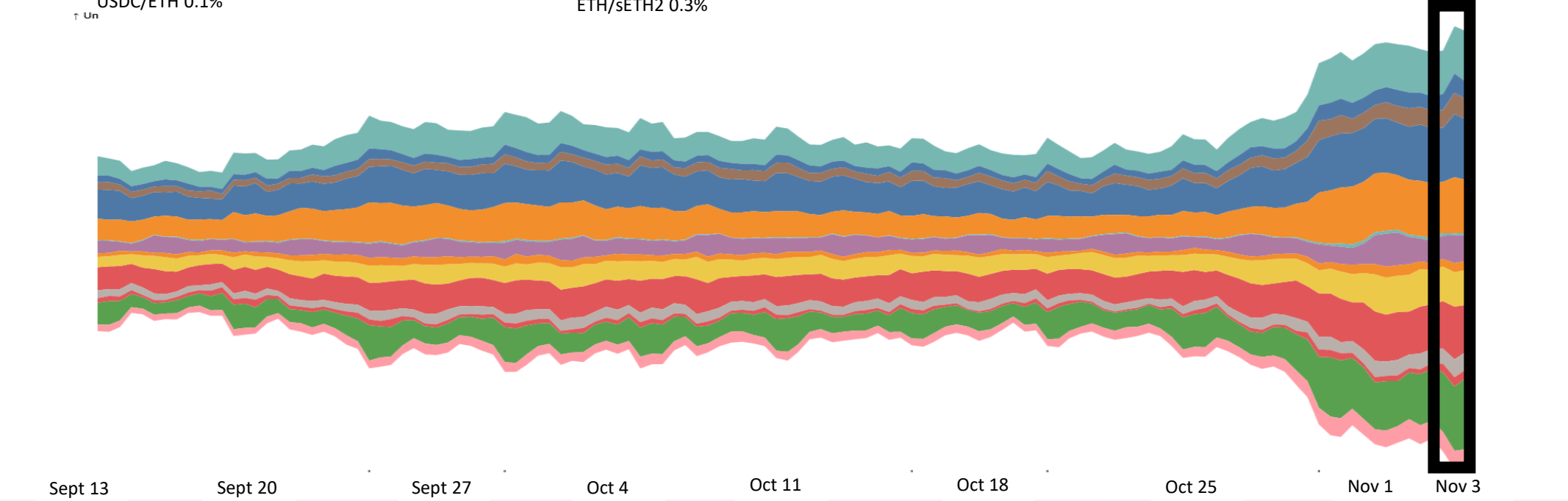
USDC/ETH 0.1%
- ETH/USDT 0.3%

WBTC/ETH 0.1%
- DAI/USDC 0.1%

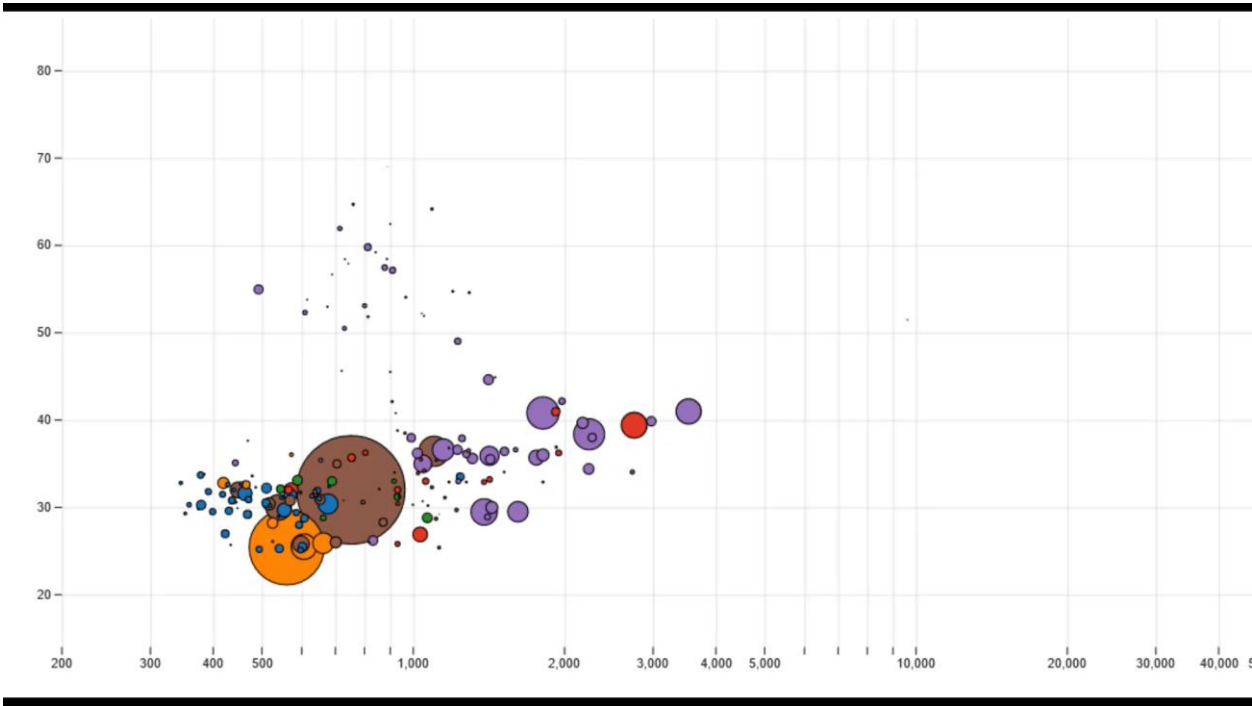
USDC/USDT 0.1%

ETH/sETH2 0.3%
- FRAX/USDC 0.1%

DAI/ETH 0.3%



TVL (x), Volume (y), (TVL/Volume) (size) vs. Time (animation)



■	USDC/ETH	0.3%
■	WBTC/ETH	0.3%
■	USDC/ETH	0.1%
■	ETH/USDT	0.3%
■	WBTC/ETH	0.1%
■	DAI/USDC	0.1%
■	USDC/USDT	0.1%
■	ETH/sETH2	0.3%
■	FRAX/USDC	0.1%
■	DAI/ETH	0.3%

Change in TVL – Total Value Locked (Weekly)

