



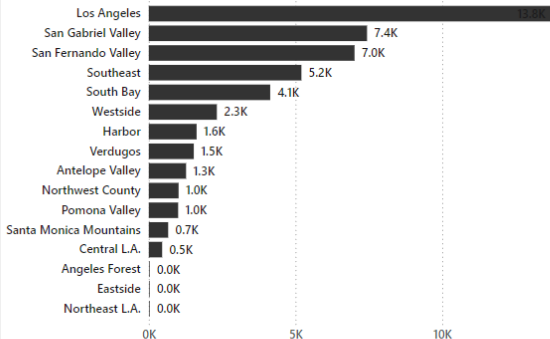
Inspector

All

01/07/2021

31/12/2023

Inspection Volume by County and Restaurant Name



47K

Total inspections

897K

Total Violation

Current Month Inspections

5,901

Goal: 6061 (-2.64%)

Average Sanitation Grade

92.21

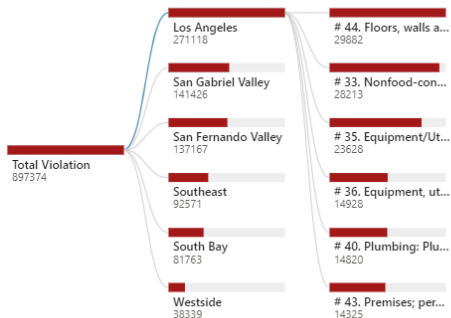
Goal: 92 (+0.33%)

Violations By Region And Type

facility_region

violation_descri...

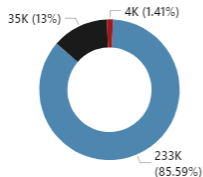
Los Angeles



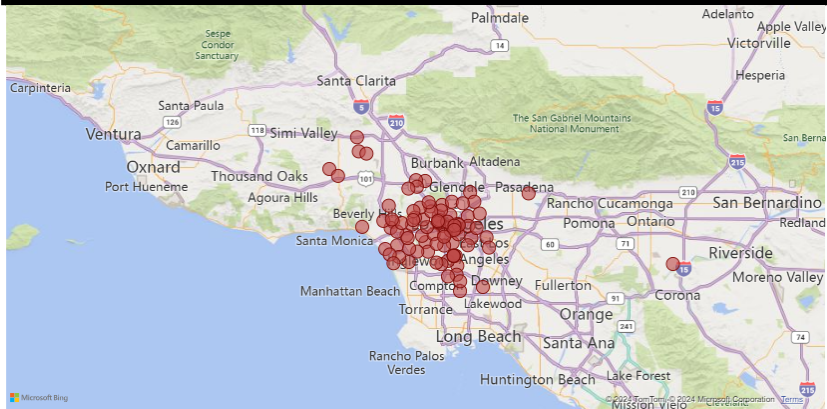
Facility Region

- ☐ Angeles Forest
- ☐ Antelope Valley
- ☐ Central L.A.
- ☐ Eastside
- ☐ Harbor
- ☒ Los Angeles
- ☐ Northeast L.A.
- ☐ Northwest County
- ☐ Pomona Valley
- ☐ San Fernando Valley
- ☐ San Gabriel Valley
- ☐ Santa Monica Mountains
- ☐ South Bay
- ☐ Southeast
- ☐ Verdugos

Sanitation Grade



Restaurant Zip Code



Trending Violations

