

# Credit Card Customer Report

Income Group

All

Card Category

All

Week Start Date

All

Revenue

57M

Income

588M

Interest

8M

CSS

3.19

Q4

Q2

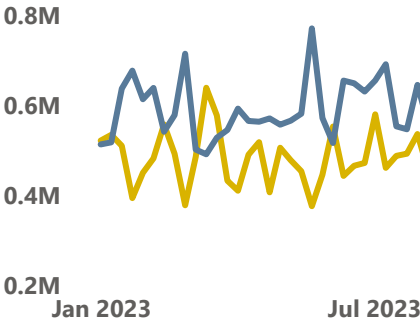
Q3

Q1

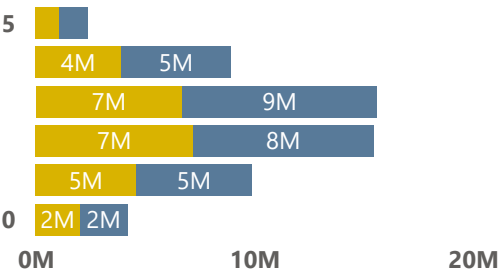
M

F

Revenue by Week



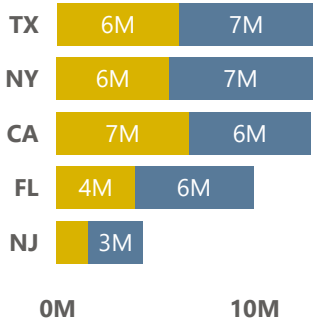
Revenue by Dependent Count



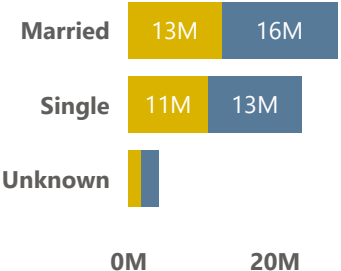
Customer\_Job Sum of Revenue Sum of Interest\_Earned Sum of Income

Businessman	17697472	2584604	190350431
White-collar	10283124	1464691	105618475
Selfemployed	8542826	1141510	77659931
Govt	8335534	1182231	90834727
Blue-collar	7040606	967751	73516911
Retirees	4617448	641692	49619308
Total	56517011	7982480	587599783

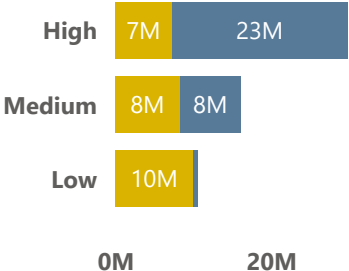
Revenue By State



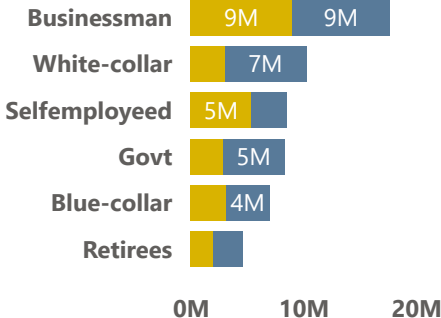
Revenue By Marital Status



Revenue By Income Group



Revenue By Customer Job



Revenue By Age Group

