

Presence Insights

Apr 22

May 22

Jun 22

1.53K

present days

94.05%

Presence percentage

9.08%

WFH %

0.43%

SL %

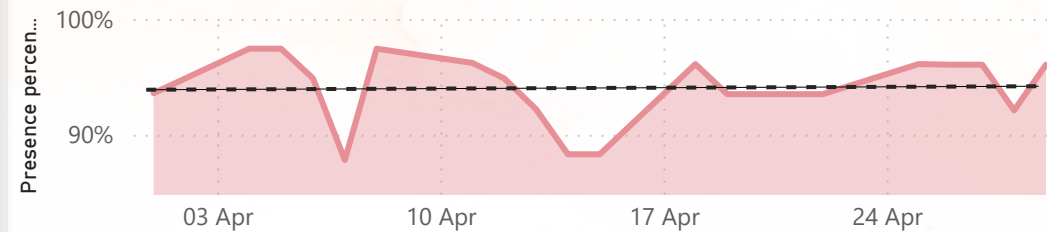
1622

Total working days

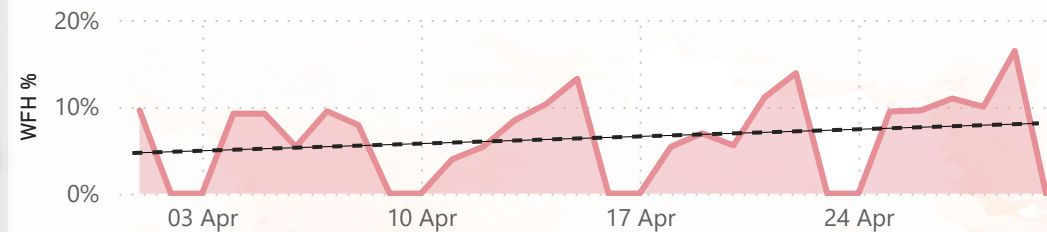
Employee Name	Presence percentage	SL %	WFH %
Xiomara Ruiz	95.24%	0.00%	0.00%
Will Mahoney	85.71%	0.00%	0.00%
Weston Horton	90.48%	0.00%	0.00%
Tucker Austin	95.24%	0.00%	0.00%
Trystan Ortega	80.95%	0.00%	0.00%
Tori Shannon	100.00%	0.00%	0.00%
Titus Andersen	100.00%	0.00%	0.00%
Thanos Thakur	100.00%	0.00%	0.00%
Sofia Solis	95.24%	0.00%	0.00%
Salvatore Hendrix	90.48%	4.76%	0.00%
Rylee Mullins	95.24%	0.00%	0.00%
Total	94.05%	0.43%	9.08%

Employee Name	01 April 2022	02 April 2022	03 April 2022
Adriel Pace	P	WO	WO
Adyson Moyer	P	WO	WO
Ana Little	P	WO	WO
Andrew Cummings	P	WO	WO
April Ayers	P	WO	WO
Ayanna Atkins	WFH	WO	WO
Bo Cordova	P	WO	WO
Boston Morse	P	WO	WO
Total	HML	WO	WO

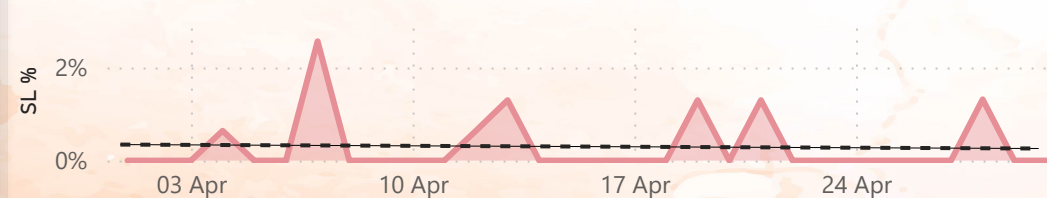
Presence percentage by Date



WFH % by Date



SL % by Date



day of week Presence percentage

day of week	Presence percentage
Mon	96.46%
Tue	95.47%
Wed	94.16%
Fri	93.78%
Thu	90.42%
Total	94.05%

day of week WFH %

day of week	WFH %
Fri	12.15%
Mon	7.00%
Sat	0.00%
Sun	0.00%
Thu	10.23%
Tue	7.80%
Total	9.08%

day of week SL %

day of week	SL %
Fri	0.00%
Mon	0.16%
Sat	0.00%
Sun	0.00%
Total	0.43%