

# STEPS TO CREATE AWS ACCOUNT

## PRE-REQUISITES

- CREDIT/DEBIT CARD (VISA/MASTER/AMERICAN EXPRESS)
- MAIL-ID
- MOBILE NUMBER
- PAN CARD (opt)
- ADDRESS

HERE WE HAVE 5 STEPS TO CREATE OUR AWS ACCOUNT

## STEP-1:

GO TO THIS LINK : <https://portal.aws.amazon.com/gp/aws/developer/registration/index.html?refid=09863622-0e2a-4080-9bba-12d378e294ba>



**Explore Free Tier products with a new AWS account.**

To learn more, visit [aws.amazon.com/free](https://aws.amazon.com/free).



## Sign up for AWS

Root user email address

Used for account recovery and some administrative functions

AWS account name

Choose a name for your account. You can change this name in your account settings after you sign up.

**Verify email address**

OR

**Sign in to an existing AWS account**

IN THIS STEP, WE HAVE TO PROVIDE OUR MAIL ID AND OUR NAME AND CLICK ON **VERIFY EMAIL ID** , THEN YOU WILL GET OTP TO YOUR MAIL ID



Explore Free Tier products with a new AWS account.

To learn more, visit [aws.amazon.com/free](https://aws.amazon.com/free).



## Sign up for AWS

### Confirm you are you

Making sure you are secure -- it's what we do.

We sent an email with a verification code to **mm1517403@gmail.com**. ([not you?](#))

Enter it below to confirm your email.

Verification code

Verify

Resend code

Didn't get the code?

- Codes can take up to 5 minutes to arrive.
- Check your spam folder.



ENTER YOUR OTP HERE AND CLICK ON **VERIFY EMAIL ADDRESS**



Explore Free Tier products with a new AWS account.

To learn more, visit [aws.amazon.com/free](https://aws.amazon.com/free).



## Sign up for AWS

### Create your password

✔

It's you! Your email address has been successfully verified.

✕

Your password provides you with sign in access to AWS, so it's important we get it right.

Root user password

A password is required.

Confirm root user password

Continue (step 1 of 5)

OR

Sign in to an existing AWS account

SET PASSWORD TO YOUR AWS ACCOUNT. (The password contains Upper, Lower cases, Numbers and some special characters)

STEP-2:

IN THIS STEP WE HAVE TO PROVIDE OUR CONTACT INFORMATION



Free Tier offers

All AWS accounts can explore 3 different types of free offers, depending on the product used.



Always free  
Never expires



12 months free  
Start from initial sign-up date



Trials  
Start from service activation date

Sign up for AWS

Contact Information

How do you plan to use AWS?

- ☐ Business - for your work, school, or organization
- ☐ Personal - for your own projects

Who should we contact about this account?

Full Name

Phone Number

+1 ▼

222-333-4444

Country or Region

United States ▼

WE CAN SELECT BUSSINESS OR PERSONAL, I CHOOSE PERSONAL AND WE HAVE TO ENTER OUR FULL NAME

PHONE NUMBER: +91 MOBILE NUMBER

COUNTRY: INDIA

Address

Apartment, suite, unit, building, floor, etc.

City

State, Province, or Region

Postal Code

Customers with an Indian contact address are served by Amazon Web Services India Private Limited, the local seller for AWS services in India.

☐ I have read and agree to the terms of the [AWS Customer Agreement](#).

Continue (step 2 of 5)

ADDRESS: OUR FULL ADDRESS

TICK ON I HAVE READ AND AGREE TERMS OF THE AWS CUSTOMER AGREEMENT

SELECT CONTINUE (STEP 2 OF 5)

STEP-3:

HERE WE HAVE TO PROVIDER OUR BILLING INFORMATION

Secure verification

We will not charge you for usage below AWS Free Tier limits. We may temporarily hold up to \$1 USD (or an equivalent amount in local currency) as a pending transaction for 3-5 days to verify your identity.

Sign up for AWS

Billing Information

Credit or Debit card number

VISA

AM EX

AWS accepts all major credit and debit cards. To learn more about payment options, review our [FAQ](#)

Expiration date

Month

Year



Cardholder's name

CVV

Billing address

☒ Use my contact address

2-8-2 MASJID STREET LABOUR COLONY  
VIJAYAWADA ANDHRA PRADESH 520012  
IN

☐ Use a new address

Do you have a PAN?

Permanent Account Number (PAN) is a ten-digit alphanumeric number issued by the Indian Income Tax Department. This 10-digit number is printed on the front of your PAN card.

☐ Yes

☐ No

You can go on the Tax Settings Page on Billing and

HERE WE HAVE TO PROVIDE OUR CREDIT/DEBIT CARD INFORMATION, MAKE SURE THAT CARD HAS INTERNATIONAL TRANSACTION ACCESS.

AND ENTER PAN CARD IF YOU HAVE, IF YOU DONT HAVE YOU CAN KEEP NO

AND CLICK ON CONTINUE (STEP 3 OF 5)

YOU WILL GET OTP TO YOUR MOBILE NUMBER, WE HAVE TO ENTER OUR OTP HERE

**VISA**

**AXIS BANK**

Merchant Details

Merchant Name	AMAZON
Date	Tue May 30 08:55:37 IST 2023
Card Number	4514 XXXX XXXX 2782
Amount	₹2.00

Purchase Authentication

One Time Password (OTP)

We have sent you a text message with an OTP code to your registered mobile number ending with XXXXXX0777. You are paying merchant AMAZON the amount of ₹2.00 on Tue May 30 08:55:37 IST 2023.

Enter OTP

Enter OTP Here

Resend OTP

CANCEL

CONFIRM

The page will automatically timeout after 180 seconds.

Powered by  
 Wibmo

ONCE WE ENTERED THE OTP, WE WILL GO TO NEXT STEP

**NOTE:** IF THE TRANSACTION WAS FAILED THAT MEANS, CARD DOESN'T HAVE INTERNATIONAL TRANSACTION ACCESS, MAKE SURE THAT WE HAVE TO ENABLE FOR OUR CARD.

**STEP-4:**

CONFIRM YOUR IDENTITY



# Sign up for AWS

## Confirm your identity

Before you can use your AWS account, you must verify your phone number. When you continue, the AWS automated system will contact you with a verification code.

How should we send you the verification code?

- ☒ Text message (SMS)
- ☐ Voice call

Country or region code

United States (+1) ▼

Mobile phone number

Security check



🔊

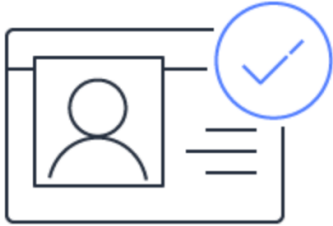
🔄

Type the characters as shown above

Send SMS (step 4 of 5)

HERE WE HAVE TO PROVIDER OUR MOBILE NUMBER AND ENTER SECURITY CHECK

IT WILL SEND A 4 DITIG OTP TO OUR MOBILE, WE HAVE TO PROVIDE IT HERE



## Sign up for AWS

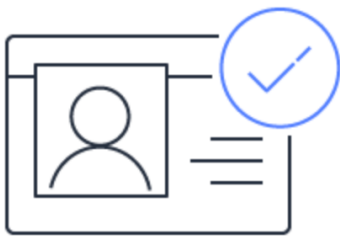
### Confirm your identity

Verify code

**Continue (step 4 of 5)**

Having trouble? Sometimes it takes up to 10 minutes to retrieve a verification code. If it's been longer than that, [return to the previous page](#) and try again.

AFTER ENTERING THE OTP, WE WILL GO NEXT PAGE



## Sign up for AWS

### Confirm your identity [Info](#)

#### Primary purpose of account registration

Choose one that best applies to you. If your account is tied to a business, select the one that applies to your business.

Select one ▼

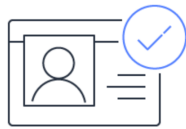
#### Ownership type

Select one ▼

**Continue (step 4 of 5)**

WE HAVE TO SELECT PURPOSE OF OUR ACCOUNT





## Sign up for AWS

### Confirm your identity [Info](#)

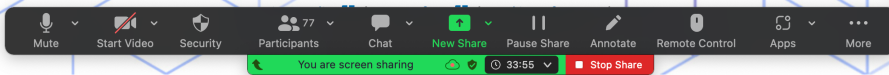
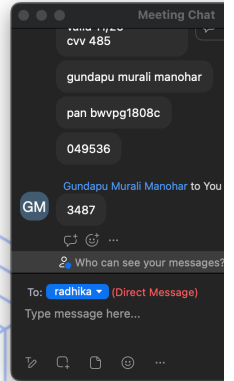
**Primary purpose of account registration**  
Choose one that best applies to you. If your account is tied to a business, select the one that applies to your business.

Personal use

**Ownership type**

Individual

**Continue (step 4 of 5)**



AFTER LETS MOVE TO THE LAST STEP

## STEP-5:

IN THIS STEP WE HAVE TO SELECT TYPE OF THE ACCOUNT

## Sign up for AWS

### Select a support plan

Choose a support plan for your business or personal account. [Compare plans and pricing examples](#). You can change your plan anytime in the AWS Management Console.

#### ☒ Basic support - Free

- Recommended for new users just getting started with AWS
- 24x7 self-service access to AWS resources
- For account and billing issues only
- Access to Personal Health Dashboard & Trusted Advisor



#### ☐ Developer support - From \$29/month

- Recommended for developers experimenting with AWS
- Email access to AWS Support during business hours
- 12 (business)-hour response times



#### ☐ Business support - From \$100/month

- Recommended for running production workloads on AWS
- 24x7 tech support via email, phone, and chat
- 1-hour response times
- Full set of Trusted Advisor best-practice recommendations



Need Enterprise level support?





need Enterprise level support:

From \$15,000 a month you will receive 15-minute response times and concierge-style experience with an assigned Technical Account Manager. [Learn more](#)

**Complete sign up**

HERE WE HAVE TO SELECT BASIC-SUPPORT FREE ACCOUNT. AFTER THAT WE WILL GET A DASHBOARD LIKE THIS



## Congratulations

Thank you for signing up for AWS.

We are activating your account, which should only take a few minutes. You will receive an email when this is complete.

**Go to the AWS Management Console**

[Sign up for another account](#) or [contact sales](#).

CLICK ON **go to AWS Management Console**

## Personalize Your Experience

Fill in the blanks below to receive recommendations catered to your role and interests.

My role is: **Student** ▼

I am interested in: [DevOps](#) ▾

[AWS Services](#) (AWS) to share the latest news about AWS services and related offerings with me by email, post or telephone.

offers at any time by following the instructions in the communications received. AWS handles your information as described in the [AWS Privacy Notice](#).

Submit

WE HAVE TO PROVIDE ROLE AND INTEREST.

NOTE: AFTER CREATING OUR ACCOUNT SUCCESSFULLY, WE HAVE TO WAIT UP TO 24 HRS TO FULLY ACTIVATE OUR AWS ACCOUNT. ONCE OUR ACCOUNT IS ACTIVATED WE WILL GET MAIL.

ONCE YOUR ACCOUNT IS ACTIVATED, YOU CAN LOGIN TO YOUR ACCOUNT

LINK: [https://signin.aws.amazon.com/signin?redirect\\_uri=https%3A%2F%2Faws.amazon.com%2Fmarketplace%2Fmanagement%2Fsignin%3Fstate%3DhashArgs%2523%26isauthcode%3Dtrue&client\\_id=arn%3Aaws%3Aiam%3A%3A015428540659%3Auser%2Faws-mp-seller-management-portal&forceMobileApp=0&code\\_challenge=4rwaX38qvzyCVAWBfIVZE727WpGNxit3rL5z2JNQ7qU&code\\_challenge\\_method=SHA-256](https://signin.aws.amazon.com/signin?redirect_uri=https%3A%2F%2Faws.amazon.com%2Fmarketplace%2Fmanagement%2Fsignin%3Fstate%3DhashArgs%2523%26isauthcode%3Dtrue&client_id=arn%3Aaws%3Aiam%3A%3A015428540659%3Auser%2Faws-mp-seller-management-portal&forceMobileApp=0&code_challenge=4rwaX38qvzyCVAWBfIVZE727WpGNxit3rL5z2JNQ7qU&code_challenge_method=SHA-256)



## Sign in

☒ **Root user**

Account owner that performs tasks requiring unrestricted access. [Learn more](#)

☐ **IAM user**

User within an account that performs daily tasks. [Learn more](#)

**Root user email address**

username@example.com

Next

By continuing, you agree to the [AWS Customer Agreement](#) or other agreement for AWS services, and the [Privacy Notice](#). This site uses essential cookies. See our [Cookie Notice](#) for more information.

— New to AWS? —

Create a new AWS account

SELECT ROOT USER AND ENTER YOUR MAIL-ID AND PASSWORD

# Root user sign in ⓘ

**Email:** mbujji147@gmail.com

**Password**

[Forgot password?](#)

**Sign in**

[Sign in to a different account](#)

[Create a new AWS account](#)

AND CLICK ON SIGN IN THEN YOU WILL LOGIN INTO YOUR ACCOUNT