

COMANDOS SYMFONY

0.1- instalación

composer create-project symfony/website-skeleton SymfonyEntidadPrueba1

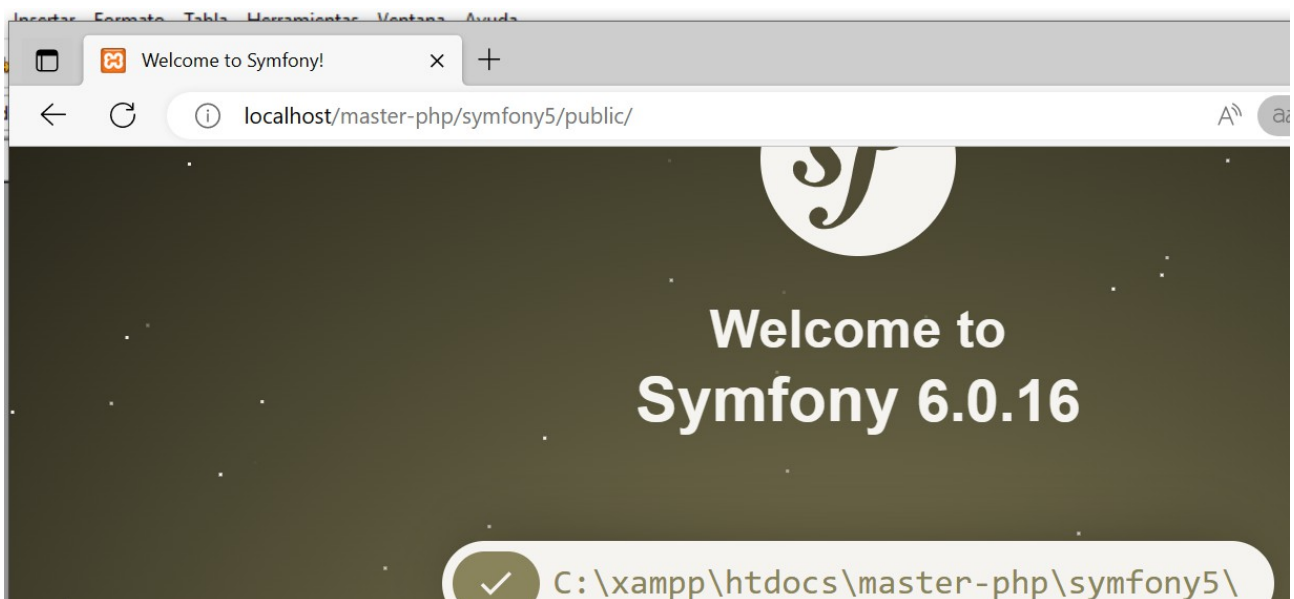
<https://flotadigital.com/club/tutoriales/windows/instalar-symfony-en-windows-10/>

0.2.-instala paquete apache

composer require symfony/apache-pack

```
C:\xampp\htdocs\master-php>composer require symfony/apache-pack
Using version ^1.0 for symfony/apache-pack
./composer.json has been created
Running composer update symfony/apache-pack
Loading composer repositories with package information
Updating dependencies
Lock file operations: 1 install, 0 updates, 0 removals
  - Locking symfony/apache-pack (v1.0.1)
Writing lock file
Installing dependencies from lock file (including require-dev)
Package operations: 1 install, 0 updates, 0 removals
  - Installing symfony/apache-pack (v1.0.1): Extracting archive
Generating autoload files
No security vulnerability advisories found
```

0.3.- Ruta y verificación:



1.- Saber la versión:

```
php bin/console --version
```

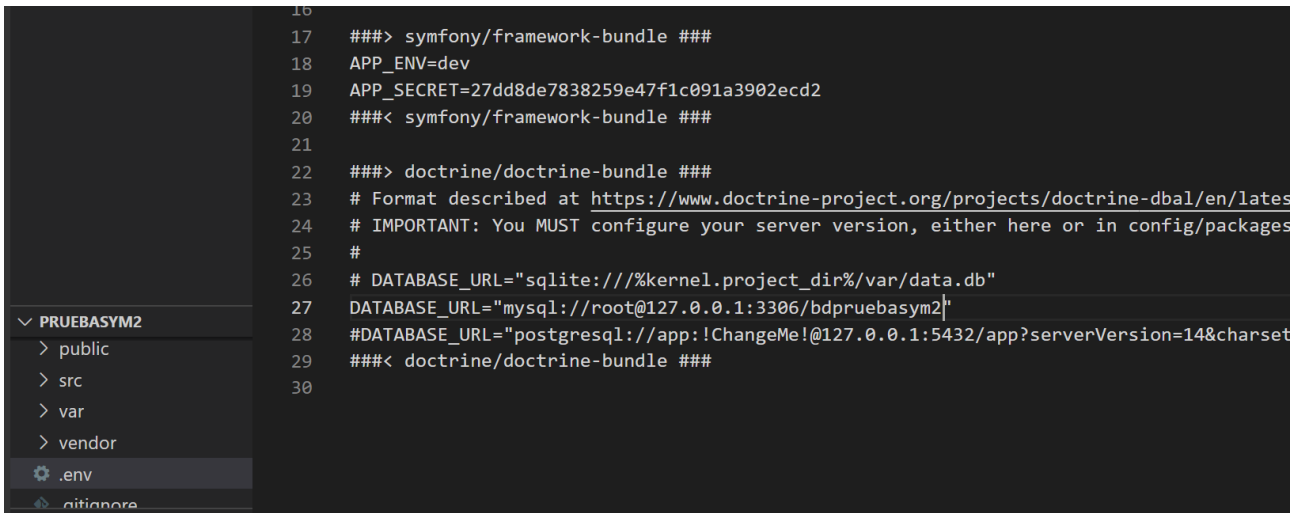
2.-CREACIÓN DE UN PROYECTO EN SYMFONY

ESTO HACE ALGO, E INSTALA UNA SERIE DE DEPENDENCIAS

```
composer create-project symfony/skeleton prueba3
```

2.1-Crea archivos para BD : composer require orm

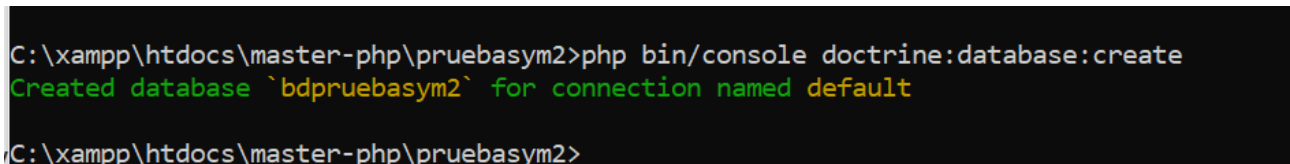
2.2.- modifica el archivo .env:



```
16
17 ###> symfony/framework-bundle ###
18 APP_ENV=dev
19 APP_SECRET=27dd8de7838259e47f1c091a3902ecd2
20 ###< symfony/framework-bundle ###
21
22 ###> doctrine/doctrine-bundle ###
23 # Format described at https://www.doctrine-project.org/projects/doctrine-dbal/en/latest
24 # IMPORTANT: You MUST configure your server version, either here or in config/packages
25 #
26 # DATABASE_URL="sqlite:///kernel.project_dir%/var/data.db"
27 DATABASE_URL="mysql://root@127.0.0.1:3306/bdpruebasym2"
28 #DATABASE_URL="postgresql://app:!ChangeMe!@127.0.0.1:5432/app?serverVersion=14&charset
29 ###< doctrine/doctrine-bundle ###
30
```

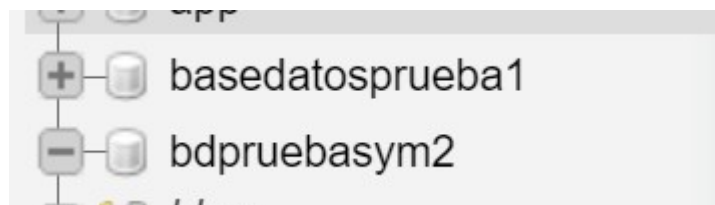
2.3.-crea la base de datos:

```
php bin/console doctrine:database:create
```



```
C:\xampp\htdocs\master-php\pruebasym2>php bin/console doctrine:database:create
Created database `bdpruebasym2` for connection named default
C:\xampp\htdocs\master-php\pruebasym2>
```

2.4. Verifico:



2.5.-Instanciar el maker-bundle --dev

```
composer require symfony/maker-bundle --dev
```

2.6- Verificación:

```
C:\xampp\htdocs\master-php\pruebasym2>composer require symfony/maker-bundle --dev
Using version ^1.48 for symfony/maker-bundle
./composer.json has been updated
Running composer update symfony/maker-bundle
Loading composer repositories with package information
```

Se configuran las propiedades

3.- CREAR UNA ENTIDAD:

php bin/console make:entity

verificación:

```
Entity generated! Now let's add some fields!
You can always add more fields later manually or by re-running this command.

New property name (press <return> to stop adding fields):
> Titulo

Field type (enter ? to see all types) [string]:
>

Field length [255]:
>

Can this field be null in the database (nullable) (yes/no) [no]:
>
```

PREVIO A CREAR UNA ENTIDAD:

4.-composer require symfony/maker-bundle --dev

5.-C:\Users\rmart\prueba>composer require orm

6.-

```
No security vulnerability advisories found

C:\Users\rmart\prueba3>php bin/console make:entity

Class name of the entity to create or update (e.g. GentleKangaroo):
>
```

7.-no:

php bin/console doctrine:create

8.-

```
php bin/console doctrine:database:create
```

9.- Realizar migración:

```
php bin/console make:migration
```

10.- Run the migration with:

```
php bin/console doctrine:migrations:migrate
```

'''

11.-symfony console make:controller MainController

X.- ARRANCAR EL SERVER SYMFONY. Ahora hay que arrancar el servicio con la IP proporcionada: symfony server:start

Importantísimo:

configurar el driver: Introducir el root y el pswd

```
###> doctrine/doctrine-bundle ###
# Format described at https://www.doctrine-project.org/projects/doctrine-dbal/en/latest/referencing-databases.html
# IMPORTANT: You MUST configure your server version, either here or in config/packages/doctrine.yaml
#
# DATABASE_URL="sqlite:///kernel.project_dir%/var/data.db"
# DATABASE_URL="mysql://root:@127.0.0.1:3306/pruebaEntidad?serverVersion=8&charset=utf8mb4"
# DATABASE_URL="postgresql://app:!ChangeMe!@127.0.0.1:5432/app?serverVersion=14&charset=utf8"
###< doctrine/doctrine-bundle ###
```

Y la salida es la siguiente:

```
C:\Users\rmart\prueba3>php bin/console doctrine:database:create
Created database `pruebaEntidad` for connection named default
```

```
C:\Users\rmart\prueba3>
```

PHP desde cero. bases de datos. SQL. MySQL. POO. MVC. Laravel 9.

Se crean las entidades:

```
updated: src/Entity/Articulo.php

Add another property? Enter the property name (or press <return> to stop adding fields):
> Description

Field type (enter ? to see all types) [string]:
>

Field length [255]:
>

Can this field be null in the database (nullable) (yes/no) [no]:
>

updated: src/Entity/Articulo.php

Add another property? Enter the property name (or press <return> to stop adding fields):
>
```

Ahora menciona que ha de hacerse la migración en los siguientes términos:

Success!

Next: When you're ready, create a migration with `php bin/console make:migration`

```
: \xampp\htdocs\master-php\pruebasym2>
```

Aun no se ha creado la tabla. Se prueba a crear una migración:

A la primera introducción del comando no se crea. A la segunda sí (sin que haga nada particular):

```
C:\xampp\htdocs\master-php\pruebasym2>php bin/console make:migration
```

```
[WARNING] You have 1 available migrations to execute.
```

```
Are you sure you wish to continue? (yes/no) [yes]:
>
```

El resultado es exitoso:

```
Are you sure you wish to continue? (yes/no) [yes]:
> yes

Success!

Next: Review the new migration "migrations/Version20221213151535.php"
Then: Run the migration with php bin/console doctrine:migrations:migrate
See https://symfony.com/doc/current/bundles/DoctrineMigrationsBundle/index.html
```

Todavía no existe la tabla. Ya el sistema recomienda arrancar la migración:

```
C:\xampp\htdocs\master-php\pruebasym2>php bin/console doctrine:migrations:migrate

WARNING! You are about to execute a migration in database "bdpruebasym2" that co
ss. Are you sure you wish to continue? (yes/no) [yes]:
>
```

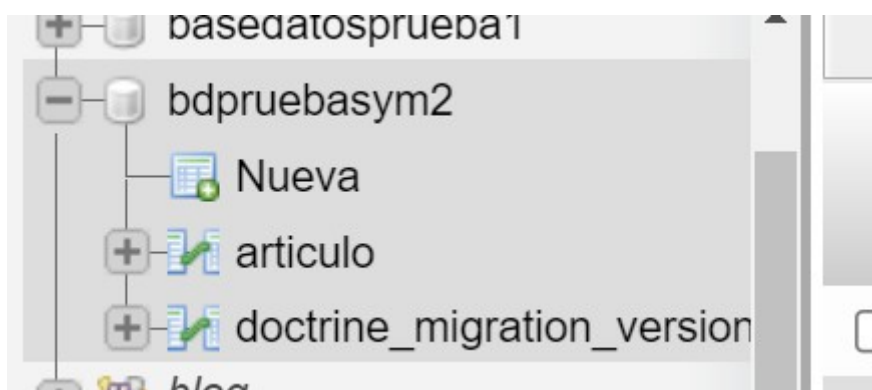
Me salta el siguiente mensaje:

```
Are you sure you wish to continue? (yes/no) [yes]:
> yes

[notice] Migrating up to DoctrineMigrations\Version20221213151535
[error] Migration DoctrineMigrations\Version20221213151535 failed during Execution. Error: "An exception occurred while
executing a query: SQLSTATE[42S01]: Base table or view already exists: 1050 Table 'articulo' already exists"
[critical] Error thrown while running command "doctrine:migrations:migrate". Message: "An exception occurred while execu
ting a query: SQLSTATE[42S01]: Base table or view already exists: 1050 Table 'articulo' already exists"

In ExceptionConverter.php line 45:
```

Cuando reviso mi tabla, ahí está la instancia :



Creo el controlador con el siguiente comando:
`php bin/console make:controller`

```
C:\xampp\htdocs\master-php\pruebasym2>php bin/console make:controller

Choose a name for your controller class (e.g. GentleKangarooController):
> mainController

created: src/Controller/MainController.php

Success!

Next: Open your new controller class and add some pages!
```

Instalo las plantillas de vista con el comando: `composer require twig`:

```
No security vulnerability advisories found

What's next?

Some files have been created and/or updated to configure your new packages.
Please review, edit and commit them: these files are yours.

No security vulnerability advisories found

C:\xampp\htdocs\master-php\pruebasym2>
```

Creo otro controlador, ya con a vistas creadas con el comando: `php bin/console make:controller`

```
Run composer recipes at any time to see the status of your Symfony recipes.

Executing script cache:clear [OK]
Executing script assets:install public [OK]

No security vulnerability advisories found

What's next?

Some files have been created and/or updated to configure your new packages.
Please review, edit and commit them: these files are yours.

No security vulnerability advisories found

C:\xampp\htdocs\master-php\pruebasym2>
```

FIN PRÁCTICA ENTIDADES.

Ignorar los siguiente.

Crea un controlador extra (que no hago). Y inicio el server:

He de realizar una ejecución previa:

```
Some files have been created and/or updated to configure your new packages.  
Please review, edit and commit them: these files are yours.  
  
No security vulnerability advisories found  
  
C:\xampp\htdocs\master-php\pruebasym2>php bin/console server:start  
[critical] Error thrown while running command ""server:start"". Message: "There are no commands defined in the "server" namespace."  
  
You may be looking for a command provided by the "Debug Bundle" which is currently not installed. Try to run the command "require symfony/debug-bundle --dev".
```

There are no commands defined in the "server" namespace.

You may be looking for a command provided by the "Debug Bundle" which is currently not installed. Try to run the command "require symfony/debug-bundle --dev".

Realizo la ejecución previa: `composer require symfony/debug-bundle --dev`

```
C:\xampp\htdocs\master-php\pruebasym2>composer require symfony/debug-bundle --dev  
curl error 60 while downloading https://raw.githubusercontent.com/symfony/recipes-contrib/flex/1.0.0/recipes-contrib.json: SSL certificate problem: unable to get local issuer certificate  
https://raw.githubusercontent.com/symfony/recipes-contrib/flex/main/index.json could not be found, package information was loaded from the local cache and may be out of date  
./composer.json has been updated  
curl error 60 while downloading https://raw.githubusercontent.com/symfony/recipes-contrib/flex/1.0.0/recipes-contrib.json: SSL certificate problem: unable to get local issuer certificate  
https://raw.githubusercontent.com/symfony/recipes-contrib/flex/main/index.json could not be found, package information was loaded from the local cache and may be out of date  
Running composer update symfony/debug-bundle  
Loading composer repositories with package information  
Updating dependencies  
Lock file operations: 1 install, 0 updates, 0 removals  
  - Locking symfony/debug-bundle (v6.0.11)  
Writing lock file  
Installing dependencies from lock file (including require-dev)  
Package operations: 1 install, 0 updates, 0 removals  
  - Installing symfony/debug-bundle (v6.0.11): Extracting archive  
Generating optimized autoload files  
49 packages you are using are looking for funding.  
Use the `composer fund` command to find out more!
```

Instalo el componente apache: `composer require symfony/apache-pack`


```

No security vulnerability advisories found
C:\xampp\htdocs\master-php\pruebasym2>composer require symfony/apache-pack
curl error 60 while downloading https://raw.githubusercontent.com/symfony/recipes-contrib/flex/main/index.json: SSL certificate problem: unable to get local issuer certificate
https://raw.githubusercontent.com/symfony/recipes-contrib/flex/main/index.json could not be fully loaded
, package information was loaded from the local cache and may be out of date
Using version ^1.0 for symfony/apache-pack
./composer.json has been updated
curl error 60 while downloading https://raw.githubusercontent.com/symfony/recipes-contrib/flex/main/index.json: SSL certificate problem: unable to get local issuer certificate
https://raw.githubusercontent.com/symfony/recipes-contrib/flex/main/index.json could not be fully loaded
, package information was loaded from the local cache and may be out of date
Running composer update symfony/apache-pack
Loading composer repositories with package information
Updating dependencies
Lock file operations: 1 install, 0 updates, 0 removals
- Locking symfony/apache-pack (v1.0.1)
Writing lock file
Installing dependencies from lock file (including require-dev)
Package operations: 1 install, 0 updates, 0 removals
- Downloading symfony/apache-pack (v1.0.1)
- Installing symfony/apache-pack (v1.0.1): Extracting archive
Generating optimized autoload files
49 packages you are using are looking for funding.
Use the `composer fund` command to find out more!
Failed to download recipe: curl error 60 while downloading https://raw.githubusercontent.com/symfony/recipes-contrib/flex/main/symfony.apache-pack.1.0.json: SSL certificate problem: unable to get local issuer certificate

```

Arranco el server:

```

No security vulnerability advisories found
C:\xampp\htdocs\master-php\pruebasym2>php bin/console server:start

Command "server:start" is not defined.

Do you want to run "server:dump" instead? (yes/no) [no]:
>

```

No ejecuta el comando pero me ofrece otro comando. El “dump”. Lo ejecuto:

```
C:\xampp\htdocs\master-php\pruebasym2>php bin/console server:start
```

```
Command "server:start" is not defined.
```

```
Do you want to run "server:dump" instead? (yes/no) [no]:
```

```
> yes
```

```
Symfony Var Dumper Server
```

```
=====
```

```
[OK] Server listening on tcp://127.0.0.1:9912
```

```
// Quit the server with CONTROL-C.
```

Esta manera de generar el CRUD no es la recomendable: `php bin/console make:crud`

```
^C
```

```
C:\xampp\htdocs\master-php\pruebasym2>php bin/console make:crud
```

```
[ERROR] Missing packages: to use the make:crud command, run:
```

```
composer require form validator  
security-csrf annotations
```

Introduzco un comando tope tocho de largo:

```

C:\xampp\htdocs\master-php\pruebasym2>composer require form validator security-csrf annotations
curl error 60 while downloading https://raw.githubusercontent.com/symfony/recipes/flex/main/index.json:
SSL certificate problem: unable to get local issuer certificate
https://raw.githubusercontent.com/symfony/recipes/flex/main/index.json could not be fully loaded, packa
e information was loaded from the local cache and may be out of date
Info from https://repo.packagist.org: #StandWithUkraine
Using version ^6.2 for sensio/framework-extra-bundle
./composer.json has been updated
curl error 60 while downloading https://raw.githubusercontent.com/symfony/recipes-contrib/flex/main/ind
x.json: SSL certificate problem: unable to get local issuer certificate
https://raw.githubusercontent.com/symfony/recipes-contrib/flex/main/index.json could not be fully load
e, package information was loaded from the local cache and may be out of date
Running composer update symfony/form symfony/validator symfony/security-csrf sensio/framework-extra-bun
dle
Loading composer repositories with package information
Restricting packages listed in "symfony/symfony" to "6.0.*"
Updating dependencies
Lock file operations: 10 installs, 0 updates, 0 removals
- Locking sensio/framework-extra-bundle (v6.2.9)
- Locking symfony/form (v6.0.16)
- Locking symfony/options-resolver (v6.0.3)

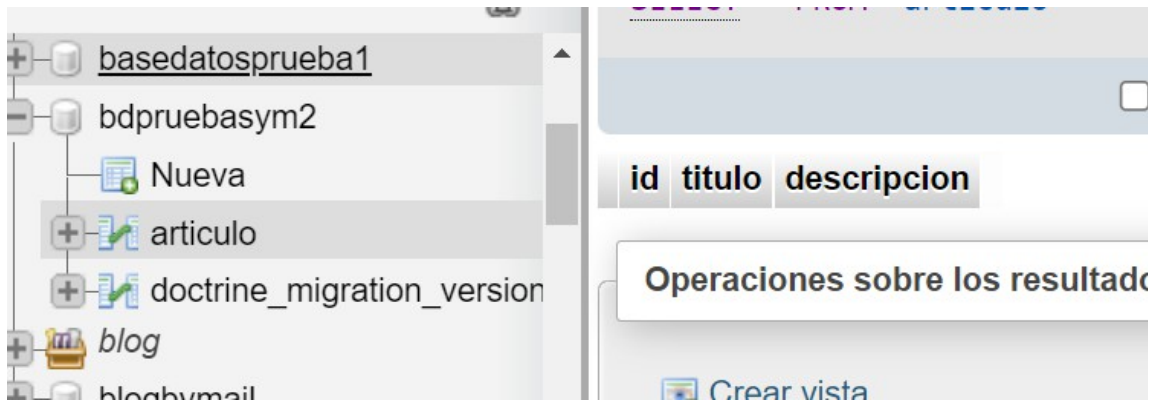
```

Luego, aprieto una vez la flecha hacia arriba: php bin/console make:crud

```
C:\xampp\htdocs\master-php\pruebasym2>php bin/console make:crud

The class name of the entity to create CRUD (e.g. FierceKangaroo):
>
```

Me voy a mi BD y selecciona la entidad creada:



Selecciono el nombre artículo:

```
C:\xampp\htdocs\master-php\pruebasym2>php bin/console make:crud

The class name of the entity to create CRUD (e.g. FierceKangaroo):
> Artículo

Choose a name for your controller class (e.g. ArtículoController) [ArtículoController]:
> ArtículoController

Do you want to generate tests for the controller?. [Experimental] (yes/no) [no]:
> no
```

Se crea una serie de dependencias:

```
> no
created: src/Controller/ArticuloController.php
created: src/Form/ArticuloType.php
created: templates/articulo/_delete_form.html.twig
created: templates/articulo/_form.html.twig
created: templates/articulo/edit.html.twig
created: templates/articulo/index.html.twig
created: templates/articulo/new.html.twig
created: templates/articulo/show.html.twig

Success!

Next: Check your new CRUD by going to /articulo/

C:\xampp\htdocs\master-php\pruebasym2>
```