

Década

1910

1920

1930

1940

1950

1960

1970

1980

1990

Ano

1916

1924

1927

1931

1933

1935

1939

1940

1942

Sub Gênero Principal

Action

Adventure

Animation

Biography

Comedy

Crime

Drama

Sub Gênero Secundário

Adventure

Animation

Comedy

Crime

Drama

Family

History


Total de Filmes

1,339

Média de Orcamento

\$44,938,993.35

Programa de Bolsas 2024



Orçamento / Bilheteria

+197%

Média de Bilheteria

\$133,598,756.81

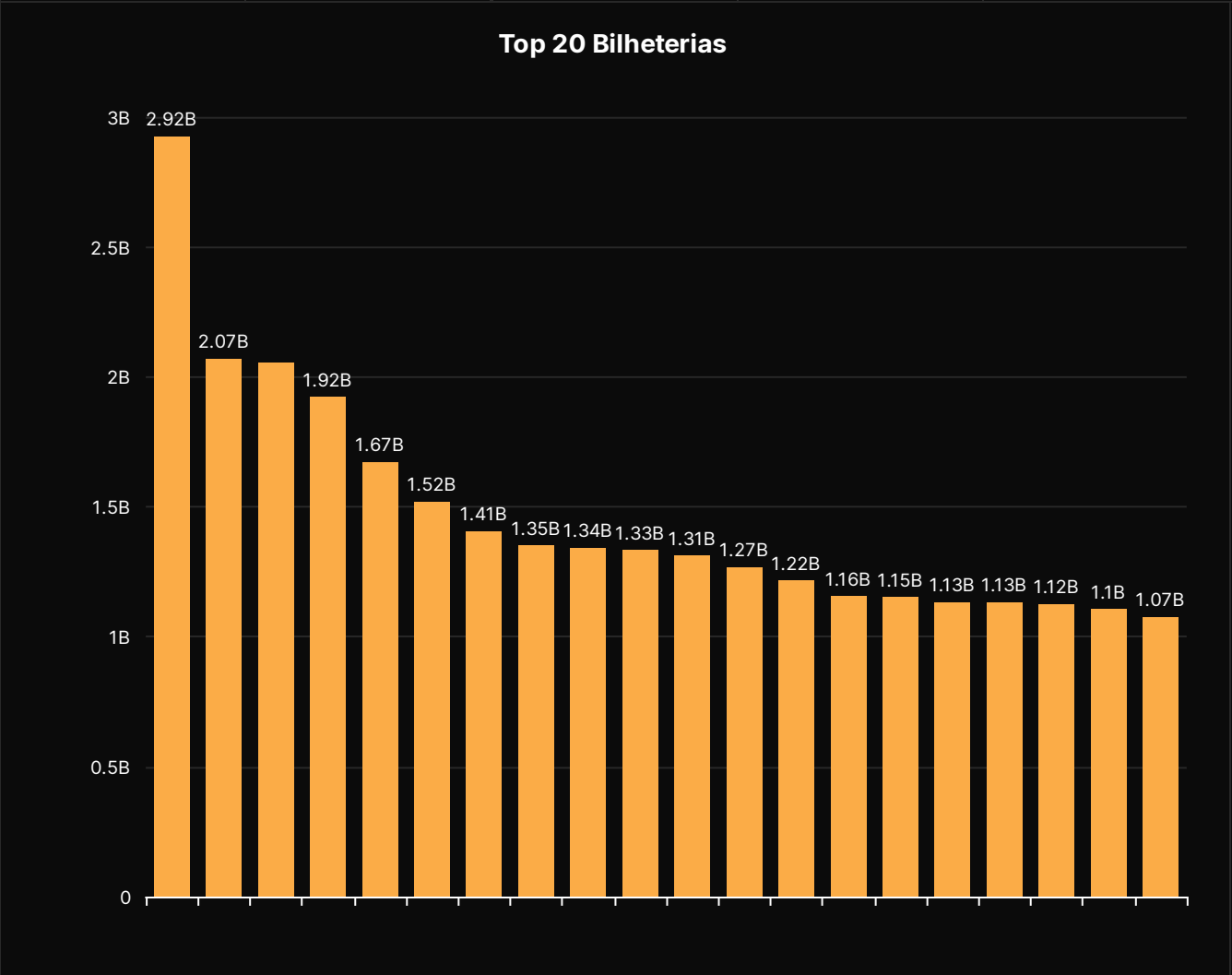
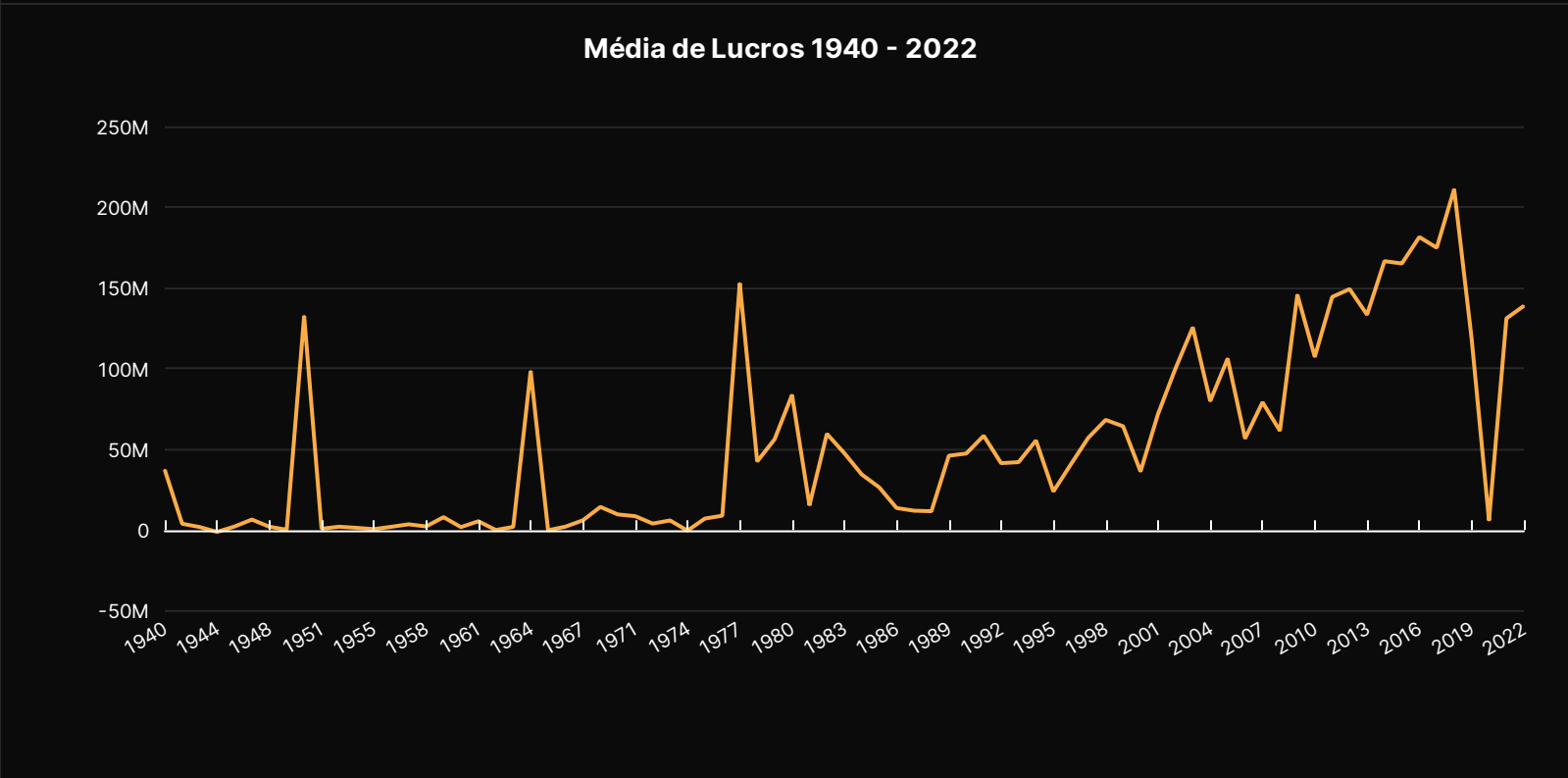
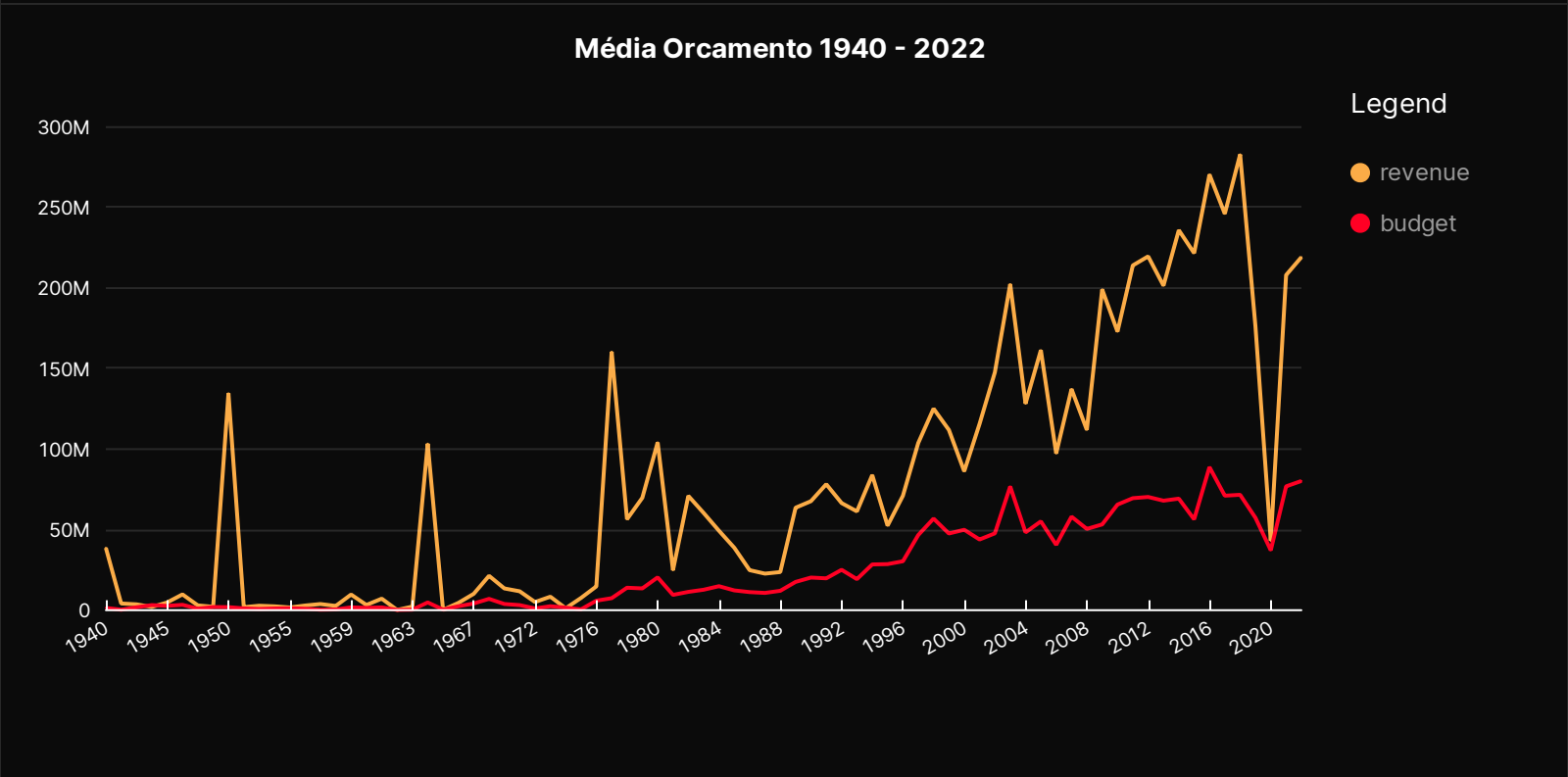
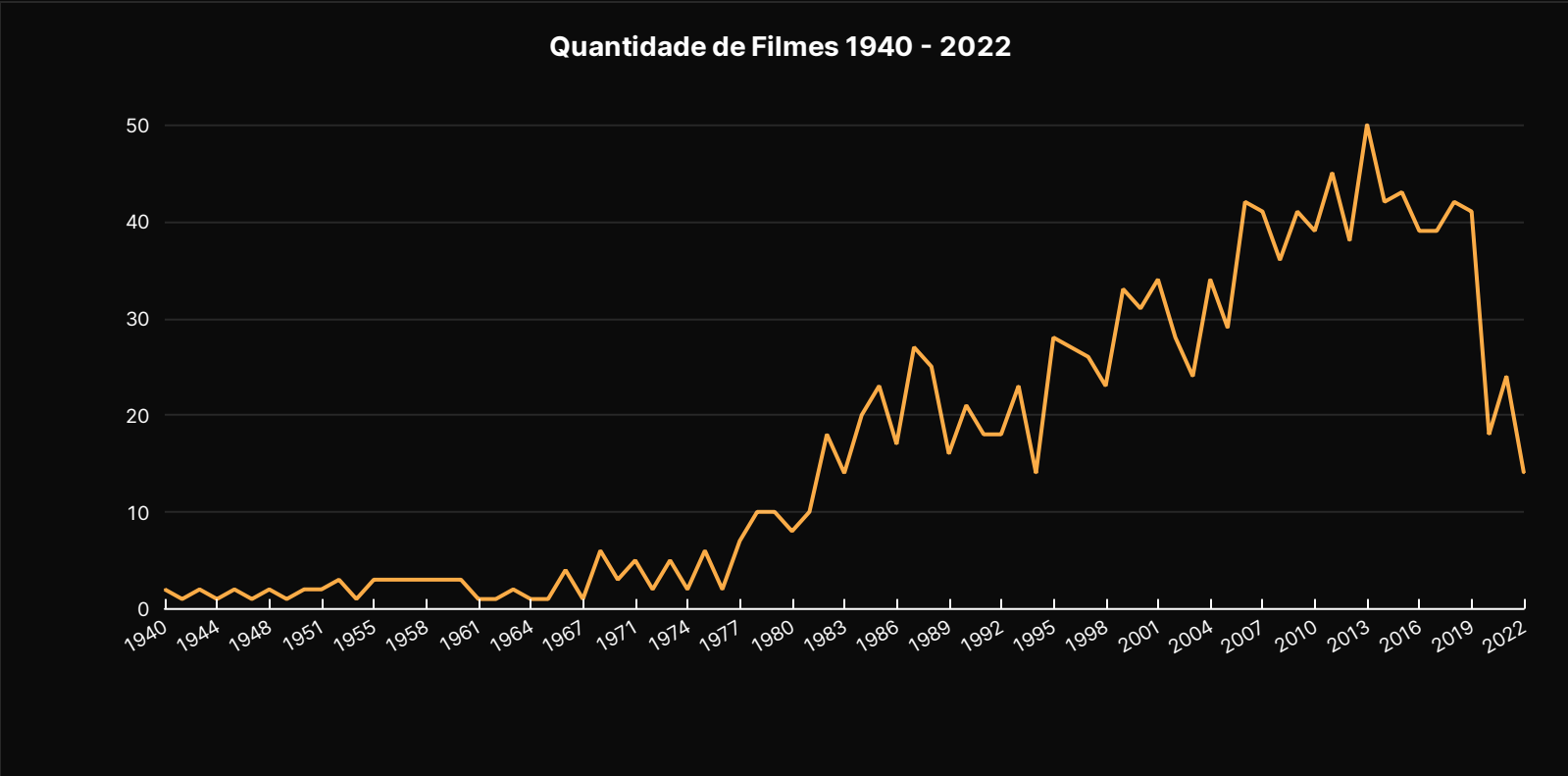
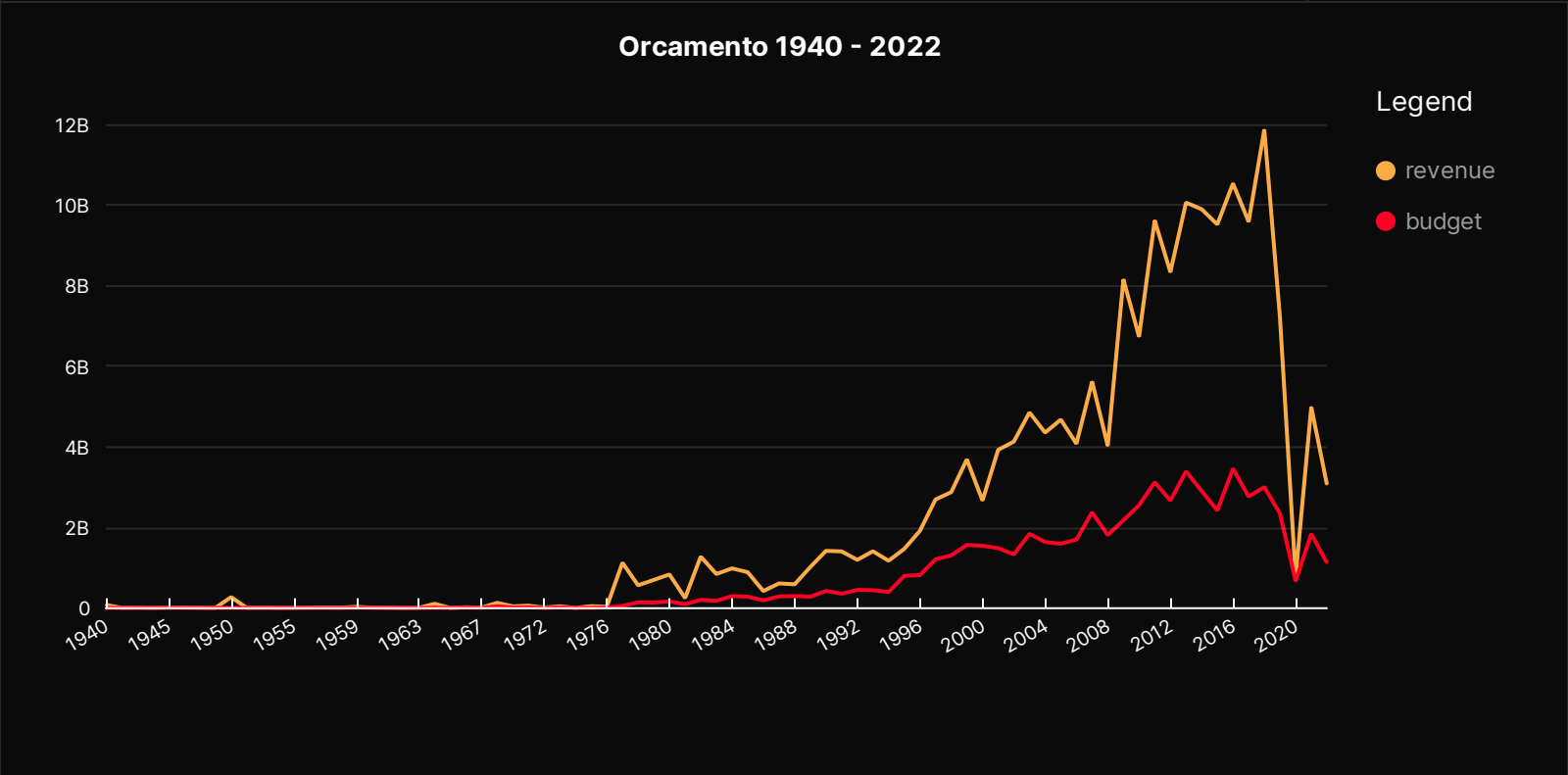


Tabela de Filmes

Título	Bilheteria	Orcamento	Popularidade	Duração	Nota	Ano
Avatar	2,923,706,026	237,000,000	154.26	162	7.58	2009
Star Wars: The Force Awakens	2,068,223,624	245,000,000	107.35	136	7.28	2015
Avengers: Infinity War	2,052,415,039	300,000,000	291.46	149	8.25	2018
Spider-Man: No Way Home	1,921,847,111	200,000,000	273.99	148	7.97	2021
Jurassic World	1,671,537,444	150,000,000	126.53	124	6.69	2015
The Avengers	1,518,815,515	220,000,000	194.52	143	7.71	2012
Avengers: Age of Ultron	1,405,403,694	365,000,000	112.38	141	7.27	2015
Black Panther	1,349,926,083	200,000,000	310.08	135	7.39	2018
Harry Potter and the Deathly Hallows: Part 2	1,341,511,219	125,000,000	138.59	130	8.1	2011
Star Wars: The Last Jedi	1,332,698,830	200,000,000	80.97	152	6.81	2017
Jurassic World: Fallen Kingdom	1,310,466,296	170,000,000	118.93	129	6.55	2018
Beauty and the Beast	1,266,115,964	160,000,000	103.92	129	6.97	2017
Iron Man 3	1,215,577,205	200,000,000	165.1	130	6.93	2013
Captain America: Civil War	1,155,046,416	250,000,000	126.94	147	7.44	2016
Aquaman	1,152,028,393	160,000,000	313.6	143	6.9	2018
Spider-Man: Far From Home	1,131,927,996	160,000,000	106.82	129	7.43	2019
Captain Marvel	1,131,416,446	152,000,000	354.63	124	6.83	2019
Transformers: Dark of the Moon	1,123,800,000	195,000,000	20.7	154	6.2	2011



<div>Diferença de Lucro</div> <div>138,803,946.57</div> <div>2022</div> <div>1940 37,261,178.5 ▲ 373%</div>	<div>Diferença de Orcamento</div> <div>79,970,714.29</div> <div>2022</div> <div>1940 1,274,531 ▲ 6,175%</div>	<div>Diferença de Bilheteria</div> <div>218,774,660.86</div> <div>2022</div> <div>1940 38,535,709.5 ▲ 468%</div>	<div>Diferença de Popularidade</div> <div>129.69</div> <div>2022</div> <div>1940 23.59 ▲ 450%</div>	<div>Diferença de Duração</div> <div>114.86</div> <div>2022</div> <div>1940 98 ▲ 17%</div>	<div>Diferença de Nota</div> <div>6.52</div> <div>1940</div> <div>2022 6.51 ▲ 0%</div>
---	---	--	---	--	--