

Banking Transaction Data Short Term Credit : Flagged Transactions

Wolfrank Guzman : @guzmanwolfrank/Github

*Click on the map or on table below to show Data for that particular State.
* Use drop down menu bar to the right to view data for a specific date.

TransactionDate

Avg Transaction Amount by State

	State	Amount ▾	FeePayable
1.	Pennsylvania	6,325.08	37.28
2.	New York	5,774.93	48.32
3.	Nebraska	5,657.32	28.42
4.	Ohio	5,617.91	24.82
5.	Louisiana	5,423.85	39.64
6.	Delaware	5,197.11	18.91
7.	Georgia	5,085.51	47.85
8.	Indiana	5,002.06	28.19
9.	Virginia	4,647.73	26.16
10.	Minnesota	4,504.42	14.14
11.	Wyoming	4,451.17	20.58
12.	Montana	4,186.74	39.98
13.	Arizona	3,933.1	28.12
14.	Hawaii	3,883.58	37.58
15.	Colorado	3,796.25	35.92
16.	New Hampshire	3,756.81	32
17.	Michigan	3,747.14	20.59

Amount of Transactions

100

Avg Transaction

Average Fee

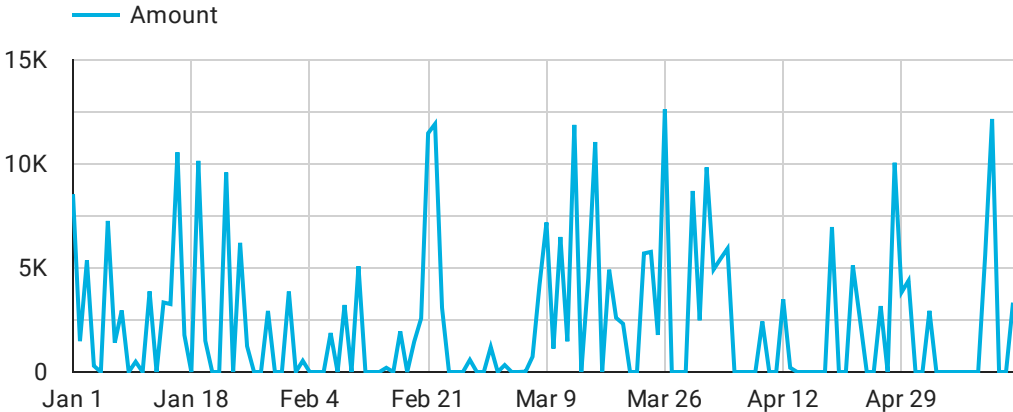
\$3.20K

\$27.75

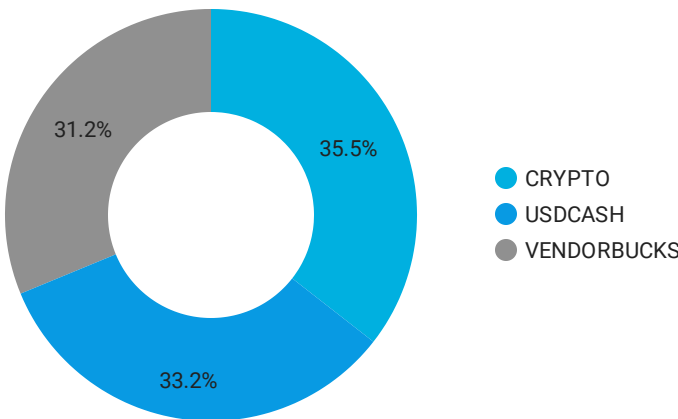
Transaction Total

\$319,683.90

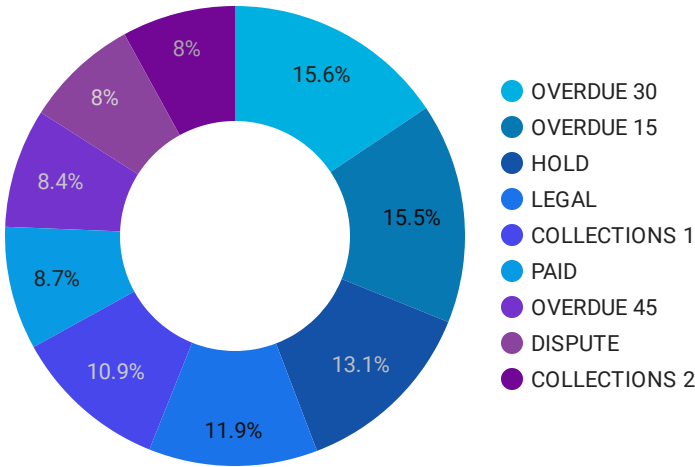
Transaction Amount by Date



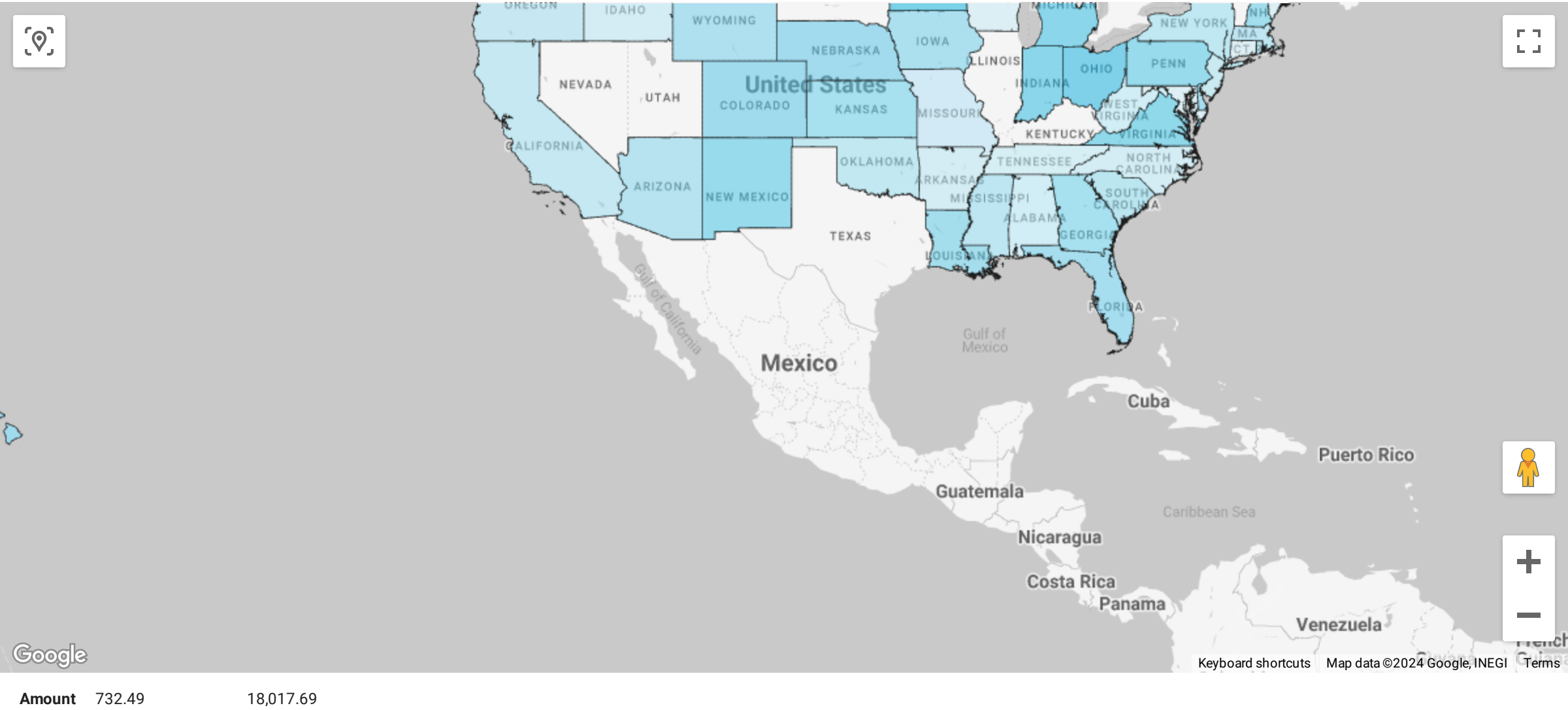
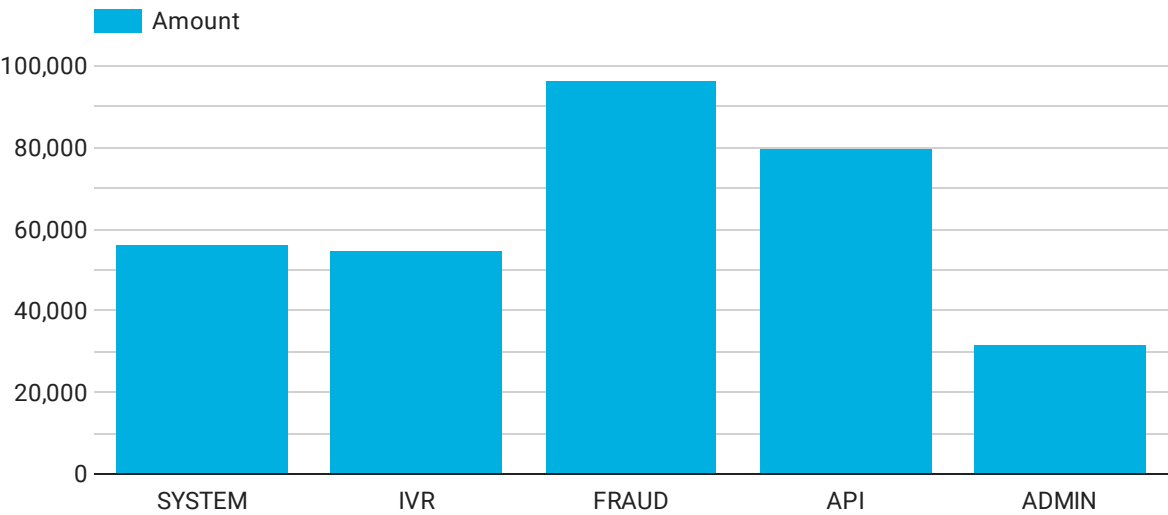
Currency Transaction Types



Account Status



Channel Transactions



Amount 732.49 18,017.69