



Summary

Overview

Details

State

All

Grade

All

Purpose

All

BANK LOAN REPORT | SUMMARY

Total Loan Applications

38.6K

MTD

4.3K

MoM

6.9%

Total Funded Amount

\$435.8M

MTD

\$54.0M

MoM

13.0%

Total Amount Received

\$473.1M

MTD

\$58.1M

MoM

15.8%

Avg Interest Rate

12.0%

MTD

12.4%

MoM

3.5%

Avg DTI

13.3%

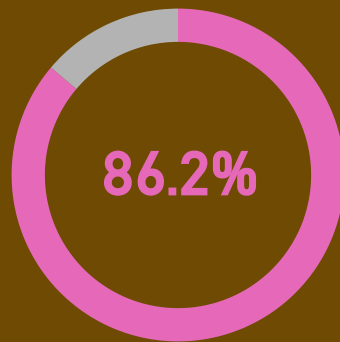
MTD

13.7%

MoM

2.7%

GOOD LOAN ISSUED



Good Loan Applications

33K

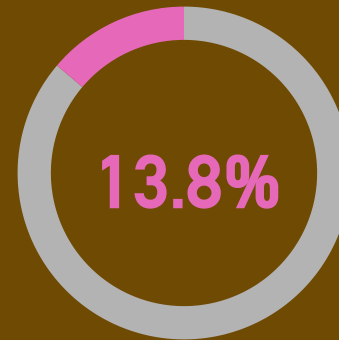
Good Loan Funded Amount

\$370.2M

Good Loan Received Amount

\$435.8M

BAD LOAN ISSUED



Bad Loan Applications

5K

Bad Loan Funded Amount

\$65.5M

Bad Loan Received Amount

\$37.3M

LOAN STATUS

loan_status	Total Loan Applications	Total Funded Amount	Total Amount Received	MTD Funded Amount	MTD Total Amount Received	Avg Interest Rate	Avg DTI
Charged Off	5333	\$65,532,225	\$37,284,763	\$8,732,775	\$5,324,211	13.88%	14.00%
Current	1098	\$18,866,500	\$24,199,914	\$3,946,625	\$4,934,318	15.10%	14.72%
Fully Paid	32145	\$351,358,350	\$411,586,256	\$41,302,025	\$47,815,851	11.64%	13.17%
Grand Total	38576	\$435,757,075	\$473,070,933	\$53,981,425	\$58,074,380	12.05%	13.33%

BANK LOAN REPORT | OVERVIEW

Summary

Overview

Details

SELECT MEASURE

Total Amount Rec...

State

All

Grade

All

Good vs Bad Loan

All

Total Loan Applications

38.6K

MTD

4.3K

MoM

6.9%

Total Funded Amount

\$435.8M

MTD

\$54.0M

MoM

13.0%

Total Amount Received

\$473.1M

MTD

\$58.1M

MoM

15.8%

Avg Interest Rate

12.0%

MTD

12.4%

MoM

3.5%

Avg DTI

13.3%

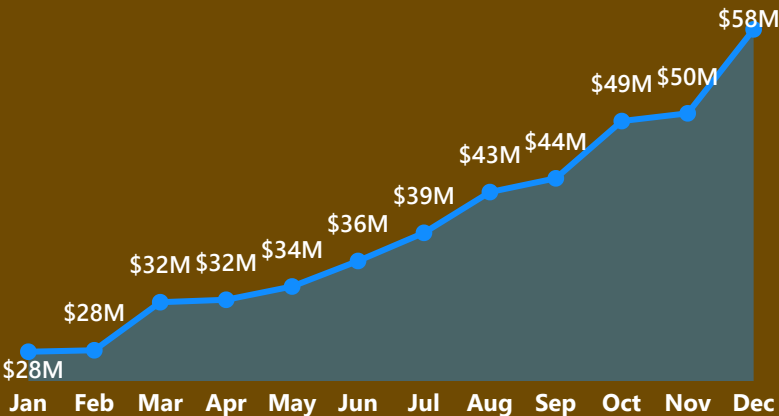
MTD

13.7%

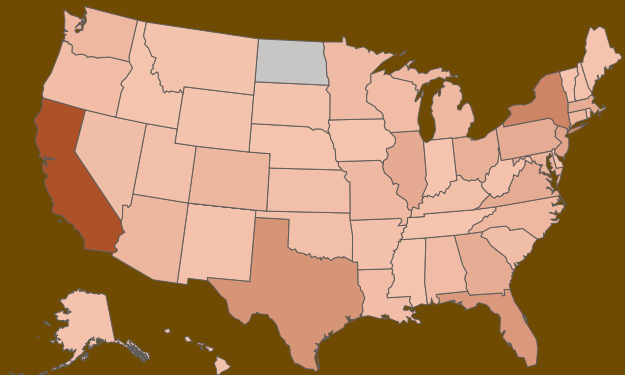
MoM

2.7%

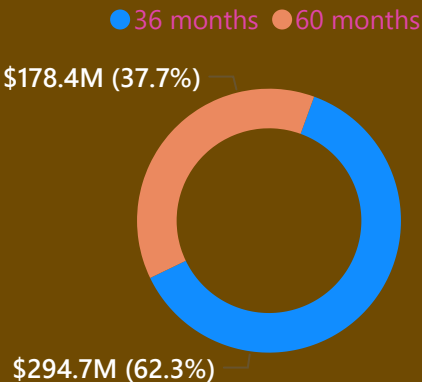
Total Amount Received by Month




Total Amount Received by State



Total Amount Received by Term



Total Amount Received by Employee Length



Total Amount Received by purpose



Total Amount Received by home_ownership





BANK LOAN REPORT | DETAILS

Summary

Overview

Details

SELECT MEASURE

Total Amount Rec...▼

State

All ▼

Grade

All ▼

Good vs Bad Loan

All ▼

Total Loan Applications

38.6K

MTD
4.3K

MoM
6.9%

Total Funded Amount

\$435.8M

MTD
\$54.0M

MoM
13.0%

Total Amount Received

\$473.1M

MTD
\$58.1M

MoM
15.8%

Avg Interest Rate

12.0%

MTD
12.4%

MoM
3.5%

Avg DTI

13.3%

MTD
13.7%

MoM
2.7%

ID	Purpose	Home Ownership	Grade	Sub Grade	Issue Date	Funded Amount	Interest Rate	Installment	Amount Received
802401	Debt consolidation	RENT	F	F1	Sunday, July 11, 2021	\$35,000	0.20	1,305.19	\$23,396
737345	Debt consolidation	OWN	G	G1	Sunday, April 11, 2021	\$35,000	0.20	1,302.69	\$6,457
741236	Debt consolidation	MORTGAGE	E	E5	Tuesday, May 11, 2021	\$35,000	0.20	1,295.21	\$39,727
810107	Debt consolidation	RENT	E	E4	Sunday, July 11, 2021	\$35,000	0.19	1,288.10	\$27,049
872736	Debt consolidation	MORTGAGE	E	E4	Saturday, September 11, 2021	\$35,000	0.19	1,288.10	\$45,955
1038229	Debt consolidation	RENT	E	E2	Saturday, December 11, 2021	\$35,000	0.19	1,283.50	\$46,206
879702	Debt consolidation	RENT	E	E1	Saturday, September 11, 2021	\$35,000	0.19	1,276.60	\$45,958
936915	Debt consolidation	RENT	E	E1	Monday, October 11, 2021	\$35,000	0.19	1,276.60	\$37,414
1025160	Debt consolidation	MORTGAGE	E	E1	Thursday, November 11, 2021	\$35,000	0.19	1,276.60	\$45,279
755241	credit card	RENT	E	E2	Tuesday, May 11, 2021	\$35,000	0.18	1,272.20	\$44,791
971188	Debt consolidation	MORTGAGE	D	D5	Monday, October 11, 2021	\$35,000	0.18	1,269.73	\$45,710
988119	Debt consolidation	MORTGAGE	D	D5	Thursday, November 11, 2021	\$35,000	0.18	1,269.73	\$36,545
991612	credit card	RENT	D	D5	Monday, October 11, 2021	\$35,000	0.18	1,269.73	\$36,864
995368	Debt consolidation	RENT	D	D5	Monday, October 11, 2021	\$35,000	0.18	1,269.73	\$42,529
796251	Debt consolidation	OWN	E	E1	Sunday, July 11, 2021	\$35,000	0.18	1,265.16	\$45,546
700298	small business	MORTGAGE	E	E5	Thursday, March 11, 2021	\$35,000	0.18	1,263.23	\$45,476
880667	Debt consolidation	MORTGAGE	D	D4	Saturday, September 11, 2021	\$35,000	0.18	1,257.98	\$44,914