




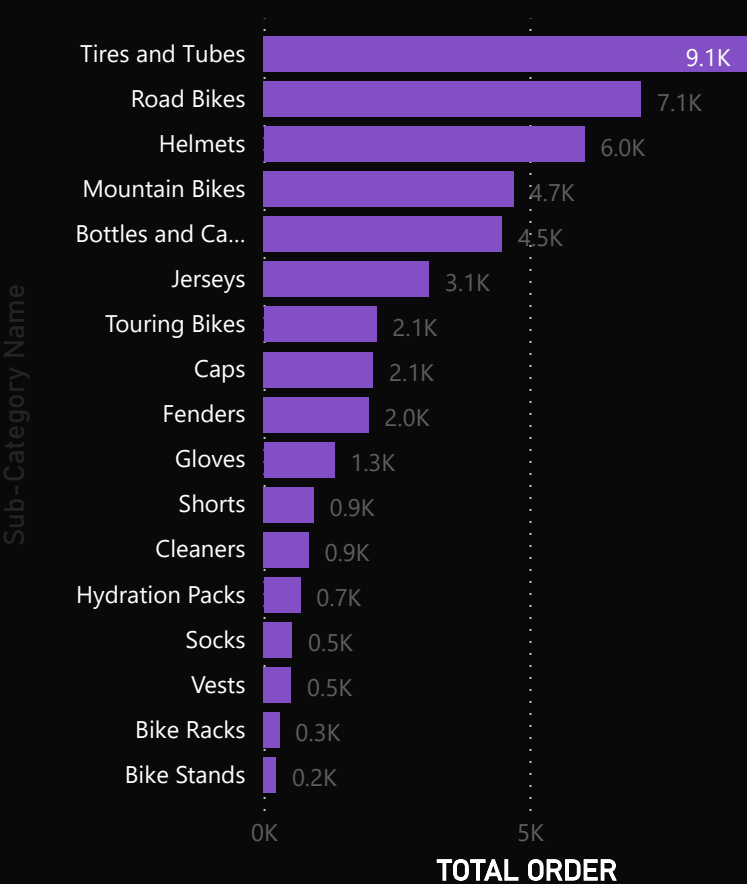
# Monthly Sales Report



## Total Order By Category Name



## Total Order By Sub-Category Name



## Profit Distribution by Profit/Loss

ProductName	Dynamic Profit/loss
All-Purpose Bike Stand	23,290.96
AWC Logo Cap	12,199.79
Bike Wash - Dissolver	8,490.25
Classic Vest, L	7,234.68
Classic Vest, M	7,234.68
Classic Vest, S	6,240.91
Fender Set - Mountain	54,487.62
Half-Finger Gloves, L	11,620.98
Half-Finger Gloves, M	12,700.07
Half-Finger Gloves, S	12,257.37
Hitch Rack - 4-Bike	22,686.24
HL Mountain Tire	28,592.55
HL Road Tire	16,224.04
Hydration Pack - 70 oz.	23,924.47
LL Mountain Tire	24,404.17
LL Road Tire	25,613.94
Long-Sleeve Logo Jersey, L	6,929.39
Long-Sleeve Logo Jersey, M	6,667.90
Long-Sleeve Logo Jersey, S	6,406.42
Long-Sleeve Logo Jersey, XL	6,226.64
ML Mountain Tire	39,781.47
ML Road Tire	26,954.10
Mountain Bottle Cage	23,826.60
Mountain Tire Tube	17,736.37
Mountain-100 Black, 38	38,399.29
Mountain-100 Black, 42	38,399.29
Mountain-100 Black, 44	45,783.76
Mountain-100 Black, 48	53,168.24
Mountain-100 Silver, 38	43,147.23
Mountain-100 Silver, 42	27,125.60
Total	7,418,041,642.95

Values

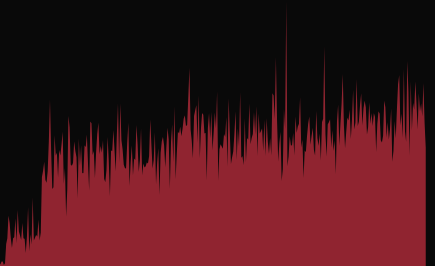
Opportunity lost

Profit

## Total Profit

18.86M !

Goal: 21.68M (-13.01%)



## Top Profits & Loss Product

- All-Purpose Bike Stand
- AWC Logo Cap
- Bike Wash - Dissolver
- Cable Lock

