

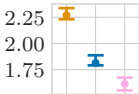
E-SID



ER

SF

I-NLL



2.25

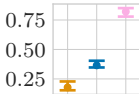
2.00

1.75

2.5

2.0

AUPRC



0.75

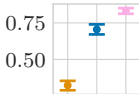
0.50

0.25

0.7

0.6

INTV-AUPRC



0.75

0.50

0.8

0.6

●  $B$ -JCI-PC   ●  $B$ -UT-IGSP   ● BaCaDI (BGe)