

MAVEN TOYS DASHBOARD

14.44M

Sum_Sales

1M

Units Sold

10.43M

Sum of Cost

4.01M

Sum of Profit amount

Maven Toy Sales Analysis

Dashboard made by Hafeez

Date

All

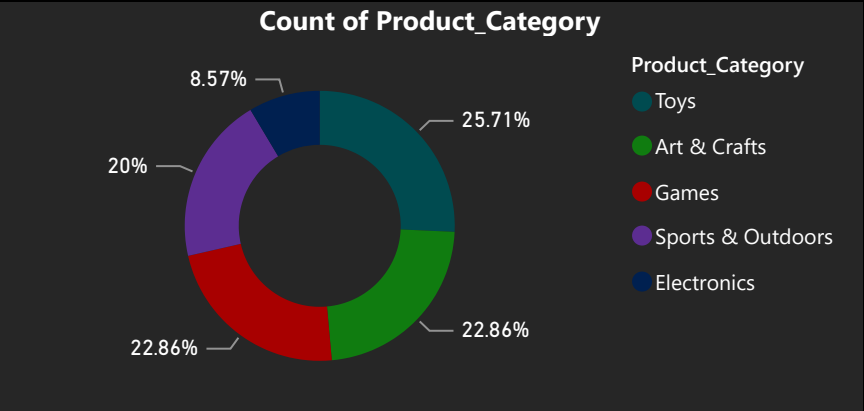
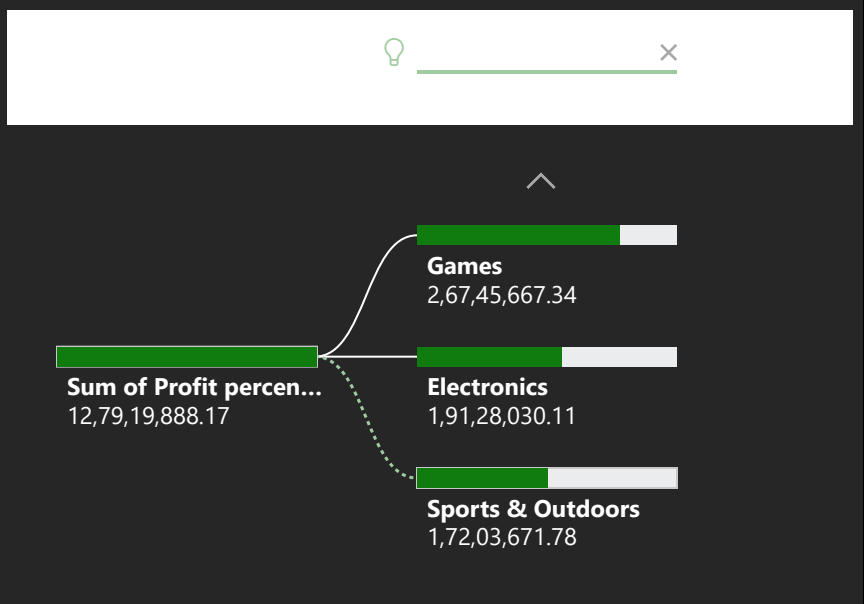
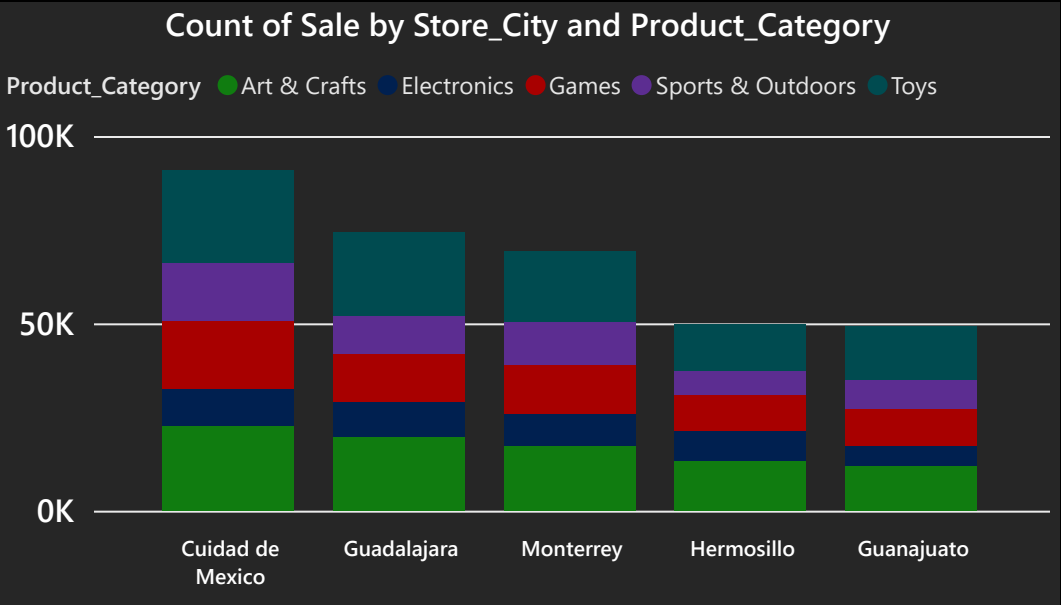
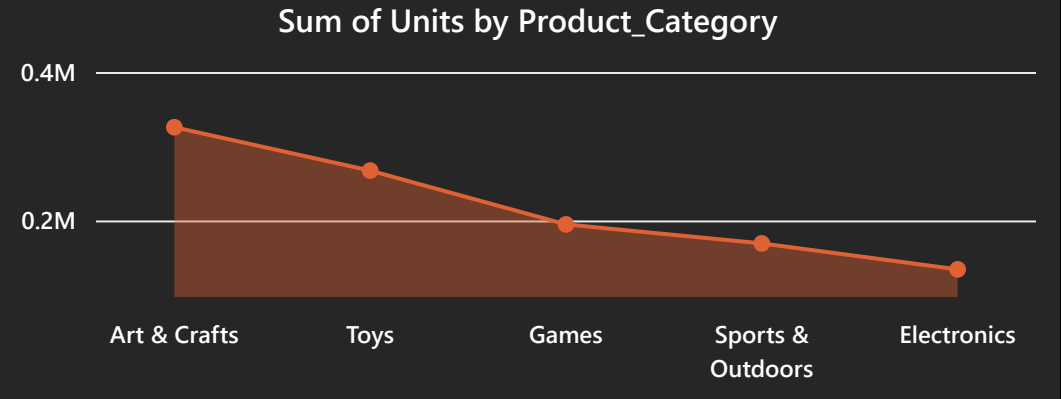
Store_Name

All

Country

All

Next Page



Maven Toy Sales Analysis

Dashboard made by Hafeez

Date

All

Store_Name

All

Country

All

14.44M

Sum_Sales

1M

Units Sold


10.43M

Sum of Cost

4.01M

Sum of Profit amount

STORE LOCATION VS CATEGORY SALES



Product_Name	Product_Category	sales_price
Uno Card Game	Games	21,652.90
Classic Dominoes	Games	44,665.29
Playfoam	Art & Crafts	45,696.42
Chutes & Ladders	Games	49,738.71
Mini Basketball Hoop	Sports & Outdoors	66,148.53
Monopoly	Games	67,666.15
Teddy Bear	Toys	83,343.84
Mr. Potatohead	Toys	85,963.95
Foam Disk Launcher	Sports & Outdoors	91,363.80
Supersoaker Water Gun	Sports & Outdoors	1,01,827.07
Plush Pony	Toys	1,09,705.12
PlayDoh Toolkit	Art & Crafts	1,15,408.72
Total		1,44,44,572.35

